

APPENDIX B - PHOTOGRAPHS OF TEST SET-UP

The **Conducted Test Picture** and **Radiated Test Picture** and show the worst-case configuration and cable placement.





Operating Frequency Test Picture



Daewoo Electronics Corporation FCC ID: C5F7NF18MO110N





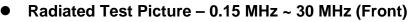


• Conducted Test Picture (Rear)



Daewoo Electronics Corporation FCC ID: C5F7NF18MO110N





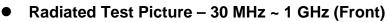


● Radiated Test Picture – 0.15 MHz ~ 30 MHz (Rear)



Daewoo Electronics Corporation FCC ID: C5F7NF18MO110N





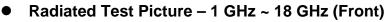



● Radiated Test Picture – 30 MHz ~ 1 GHz (Rear)



Daewoo Electronics Corporation FCC ID: C5F7NF18MO110N







Radiated Test Picture – 1 GHz ~ 18 GHz (Rear)

