

Figure 1 EUT with external housing off- showing main logic board




Figure 2 Main logic board-without shield cans-Top View





Figure 3 Main logic board-without shield cans-Back View




Figure 4 Close up Wi-Fi RF section






Figure 5 Close up Wi-Fi RF Module -Top View




Figure 6 Wi-Fi Antenna- Close-up-Top View






Figure 7 NFC Section--Bottom View




Figure 8 NFC Section- Close-up-Top View






Figure 9 NFC Antenna- Close-up-Top View