
#### 13. **SETUP PHOTOS**


## ANTENNA PORT CONDUCTED RF MEASUREMENT SETUP




IC: 3048A-1832

REPORT NO: 11882202-E2V2 DATE: September 28, 2017 FCC ID: C3K1832 IC: 3048A-1832


#### RADIATED RF MEASUREMENT SETUP (BELOW 1 GHz)






REPORT NO: 11882202-E2V2 DATE: September 28, 2017 IC: 3048A-1832 FCC ID: C3K1832


# **RADIATED RF MEASUREMENT SETUP (ABOVE 1 GHz)**






# POWERLINE CONDUCTED EMISSIONS MEASUREMENT SETUP





## **ORIENTATIONS**







REPORT NO: 11882202-E2V2 DATE: September 28, 2017 FCC ID: C3K1832 IC: 3048A-1832





# **DYNAMIC FREQUENCY SELECTION MEASUREMENT SETUP**





# **END OF REPORT**

Page 419 of 419