

# 11. SETUP PHOTOS


## ANTENNA PORT CONDUCTED RF MEASUREMENT SETUP



Page 186 of 194


## RADIATED RF MEASUREMENT SETUP (BELOW 1 GHz)






Page 187 of 194


## RADIATED RF MEASUREMENT SETUP (ABOVE 1 GHz)







Page 188 of 194

UL LLC FORM NO: 03-EM-F00858 12 Laboratory Dr., RTP, NC 27709 TEL: (919) 549-1400 *This report shall not be reproduced except in full, without the written approval of UL LLC.* 







#### RADIATED RF MEASUREMENT SETUP FOR PORTABLE CONFIGURATION






Page 190 of 194







UL LLC FORM NO: 03-EM-F00858 12 Laboratory Dr., RTP, NC 27709 TEL: (919) 549-1400 This report shall not be reproduced except in full, without the written approval of UL LLC.

Page 191 of 194





Page 192 of 194




KICKSTAND	BACK PHOTO	
	R186 06252015 03	
	R186 06252015 03	

UL LLC FORM NO: 03-EM-F00858 12 Laboratory Dr., RTP, NC 27709 TEL: (919) 549-1 This report shall not be reproduced except in full, without the written approval of UL LLC. TEL: (919) 549-1400

Page 193 of 194

#### POWERLINE CONDUCTED EMISSIONS MEASUREMENT SETUP





# **END OF REPORT**

Page 194 of 194

UL LLC FORM NO: 03-EM-F00858 12 Laboratory Dr., RTP, NC 27709 TEL: (919) 549-1400 *This report shall not be reproduced except in full, without the written approval of UL LLC.*