


## 11. SETUP PHOTOS

#### ANTENNA PORT CONDUCTED RF MEASUREMENT SETUP




### RADIATED RF MEASUREMENT SETUP (BELOW 1 GHz)







Page 52 of 59


#### RADIATED RF MEASUREMENT SETUP (ABOVE 1 GHz)






Page 53 of 59







Page 54 of 59


#### RADIATED RF MEASUREMENT SETUP FOR PORTABLE CONFIGURATION






Page 55 of 59







UL LLC FORM NO: 03-EM-F00858 12 Laboratory Dr., RTP, NC 27709 TEL: (919) 549-1400 This report shall not be reproduced except in full, without the written approval of UL LLC.

Page 56 of 59





Page 57 of 59




KICKSTAND BACK PHOTO	
NIEZ MINAS PATRA R186 06252015 03	
R186 06252015 03	

Page 58 of 59

#### POWERLINE CONDUCTED EMISSIONS MEASUREMENT SETUP





# **END OF REPORT**

Page 59 of 59