
REPORT NO: 13U15414-16 DATE: NOVEMBER 10, 2013 FCC ID: C3K1573 IC: 3048A-1573

8. SETUP PHOTOS


ANTENNA PORT CONDUCTED RF MEASUREMENT SETUP



REPORT NO: 13U15414-16 DATE: NOVEMBER 10, 2013 IC: 3048A-1573 FCC ID: C3K1573


RADIATED RF MEASUREMENT SETUP (BELOW 1 GHz)






REPORT NO: 13U15414-16 DATE: NOVEMBER 10, 2013 FCC ID: C3K1573 IC: 3048A-1573


RADIATED RF MEASUREMENT SETUP (ABOVE 1 GHz)







REPORT NO: 13U15414-16 DATE: NOVEMBER 10, 2013 FCC ID: C3K1573 IC: 3048A-1573


RADIATED RF MEASUREMENT SETUP FOR PORTABLE CONFIGURATION







REPORT NO: 13U15414-16 DATE: NOVEMBER 10, 2013 FCC ID: C3K1573 IC: 3048A-1573






REPORT NO: 13U15414-16 DATE: NOVEMBER 10, 2013 FCC ID: C3K1573 IC: 3048A-1573






REPORT NO: 13U15414-16 DATE: NOVEMBER 10, 2013 FCC ID: C3K1573 IC: 3048A-1573

POWERLINE CONDUCTED EMISSIONS MEASUREMENT SETUP





END OF REPORT

Page 59 of 59