Test setup photo of EUT

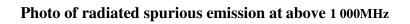
A. Setup photo of EUT


Photo of radiated spurious emission at below 30MHz




Photo of radiated spurious emission at 30MHz ~ 1 000MHz









B. AC Conducted Power Line



