

No. 1 Workshop, M-10, Middle section, Science & Technology Park, Shenzhen, Guangdong, China 518057

Telephone:	+86 (0) 755 2601 2053
Fax:	+86 (0) 755 2671 0594
Email:	sgs_internet_operations@sgs.com

Report No.: SZEM110600168401 Page : 1 of 69

FCC REPORT

Application No:	SZEM1106001684RF		
Applicant:	Philips Consumer Lifestyle		
Manufacturer:	Philips Consumer Lifestyle		
Factory:	Yusan Technology (Shenzhen) Limited		
Product Name:	DOCKING SYSTEM FOR ANDROID		
Operation Frequency:	2402MHz to 2480MHz		
FCC ID:	BOUPHAS140		
Standards:	FCC CFR Title 47 Part 15 Subpart C		
Date of Receipt:	2011-06-27		
Date of Test:	2011-06-30 to 2011-07-08		
Date of Issue:	2011-07-14		
Test Result :	PASS *		

* In the configuration tested, the EUT complied with the standards specified above.

Authorized Signature:

Jack Zhang EMC Laboratory Manager

The manufacturer should ensure that all products in series production are in conformity with the product sample detailed in this report. If the product in this report is used in any configuration other than that detailed in the report, the manufacturer must ensure the new system complies with all relevant standards. Any mention of SGS International Electrical Approvals or testing done by SGS International Electrical Approvals in connection with, distribution or use of the product described in this report must be approved by SGS International Electrical Approvals in writing.

The report must not be used by the client to claim product certification, approval, or endorsement by NVLAP, NIST, or any agency of the federal government. All test results in this report can be traceable to National or International Standards.



Report No.: SZEM110600168401 Page : 2 of 69

2 Contents

1	CC	OVER PAGE	
2	СС	ONTENTS	2
3	TE	EST SUMMARY	
4	GE	ENERAL INFORMATION	4
	4.1	CLIENT INFORMATION	4
	4.2	GENERAL DESCRIPTION OF E.U.T.	4
	4.3	E.U.T OPERATION MODE	
	4.4	DESCRIPTION OF SUPPORT UNITS	6
	4.5	TEST FACILITY	
	4.6	TEST LOCATION	
	4.7	OTHER INFORMATION REQUESTED BY THE CUSTOMER	
	4.8	TEST INSTRUMENTS LIST	8
5	TE	EST RESULTS AND MEASUREMENT DATA	9
	5.1	ANTENNA REQUIREMENT:	9
	5.2	CONDUCTED EMISSIONS	
	5.3	CONDUCTED PEAK OUTPUT POWER	
	5.4	20dB Occupy Bandwidth	
	5.5	CARRIER FREQUENCIES SEPARATION	
	5.6	HOPPING CHANNEL NUMBER	
	5.7	DWELL TIME	
	5.8	BAND EDGE	
	5.9	RF ANTENNA CONDUCTED SPURIOUS EMISSIONS	
	5.10	PSEUDORANDOM FREQUENCY HOPPING SEQUENCE	
	5.11	RADIATED EMISSION	
	••••	11.1 Radiated emission below 1GHz	
	••••	11.2 Transmitter emission above 1GHz	
	5.1	11.3 Band edge (Radiated Emission)	

[&]quot;This document is issued by the Company subject to its General Conditions of Service printed overleaf, available on request or accessible at <u>www.sgs.com/terms and conditions.htm</u> and, for electronic format documents, subject to Terms and Conditions for Electronic Documents at <u>www.sgs.com/terms e-document.htm</u>. Attention is drawn to the limitation of liability, indemnification and jurisdiction issues defined therein. Any holder of this document is advised that information contained hereon reflects the Company's findings at the time of its intervention only and within the limits of Client's instructions, if any. The Company's sole responsibility is to its Client and this document does not exonerate parties to a transaction from exercising all their rights and obligations under the transaction documents. This document cannot be reproduced except in full, without prior written approval of the Company. Any unauthorized alteration, forgery or falsification of the content or appearance of this document is unlawful and offenders may be prosecuted to the fullest extent of the law. Unless otherwise stated the results shown in this test report refer only to the sample(s) tested and such sample(s) are retained for 90 days only."



Report No.: SZEM110600168401 Page : 3 of 69

3 Test Summary

Test Item	Section in CFR 47	Result
Antenna Requirement	15.203/15.247 (c)	Pass
AC Power Line Conducted Emission	15.207	Pass
Conducted Peak Output Power	15.247 (b)(1)	Pass
20dB Occupied Bandwidth	15.247 (a)(1)	Pass
Carrier Frequencies Separation	15.247 (a)(1)	Pass
Hopping Channel Number	15.247 (b)	Pass
Dwell Time	15.247 (a)(1)	Pass
Pseudorandom Frequency Hopping Sequence	15.247(b)(4)&TCB Exclusion List (7 July 2002)	Pass
Radiated Emission	15.205/15.209	Pass
Band Edge	15.247(d)	Pass

Remark: Pass: The EUT complies with the essential requirements in the standard.

Fail: The EUT does not comply with the essential requirements in the standard.



Report No.: SZEM110600168401 Page : 4 of 69

4 General Information

4.1 Client Information

Applicant:	Philips Consumer Lifestyle				
Address of Applicant:	3029 East Governor John Sevier Hwy. Knoxville, Tennessee, United				
	States				
Manufacturer:	Philips Consumer Lifestyle				
Address of Manufacturer:	3029 East Governor John Sevier Hwy. Knoxville, Tennessee, United				
	States				
Factory:	Yusan Technology(Shenzhen) Limited.				
Address of Factory:	Haoyi Technology Park, Nan Huan Road, Shajing West, Baoan Shenzhen, Guang Dong P.R.China				

4.2 General Description of E.U.T.

Product Name:	DOCKING SYSTEM FOR ANDROID
Model No.:	AS140/37
Trade mark:	PHILIPS
Bluetooth version:	2.1+EDR
Operation Frequency:	2402MHz~2480MHz
Channel numbers:	79
Channel separation:	1MHz
Modulation type:	GFSK, π/4DQPSK, 8DPSK
Antenna Type:	Integral
Antenna gain:	0dBi
EUT power supply:	M/N: AS180-070-AA250
	Input: AC100-240V~50/60Hz, 0.7A
	Output: DC7.0V, 2.5A

[&]quot;This document is issued by the Company subject to its General Conditions of Service printed overleaf, available on request or accessible at <u>www.sgs.com/terms and conditions.htm</u> and, for electronic format documents, subject to Terms and Conditions for Electronic Documents at <u>www.sgs.com/terms e-document.htm</u>. Attention is drawn to the limitation of liability, indemnification and jurisdiction issues defined therein. Any holder of this document is advised that information contained hereon reflects the Company's findings at the time of its intervention only and within the limits of Client's instructions, if any. The Company's sole responsibility is to its Client and this document does not exonerate parties to a transaction from exercising all their rights and obligations under the transaction documents. This document cannot be reproduced except in full, without prior written approval of the Company. Any unauthorized alteration, forgery or falsification of the content or appearance of this document is unlawful and offenders may be prosecuted to the fullest extent of the law. Unless otherwise stated the results shown in this test report refer only to the sample(s) tested and such sample(s) are retained for 90 days only."



Report No.: SZEM110600168401 Page : 5 of 69

Operation Frequency each of channel							
Channel	Frequency	Channel	Frequency	Channel	Frequency	Channel	Frequency
1	2402MHz	21	2422MHz	41	2442MHz	61	2462MHz
2	2403MHz	22	2423MHz	42	2443MHz	62	2463MHz
3	2404MHz	23	2424MHz	43	2444MHz	63	2464MHz
4	2405MHz	24	2425MHz	44	2445MHz	64	2465MHz
5	2406MHz	25	2426MHz	45	2446MHz	65	2466MHz
6	2407MHz	26	2427MHz	46	2447MHz	66	2467MHz
7	2408MHz	27	2428MHz	47	2448MHz	67	2468MHz
8	2409MHz	28	2429MHz	48	2449MHz	68	2469MHz
9	2410MHz	29	2430MHz	49	2450MHz	69	2470MHz
10	2411MHz	30	2431MHz	50	2451MHz	70	2471MHz
11	2412MHz	31	2432MHz	51	2452MHz	71	2472MHz
12	2413MHz	32	2433MHz	52	2453MHz	72	2473MHz
13	2414MHz	33	2434MHz	53	2454MHz	73	2474MHz
14	2415MHz	34	2435MHz	54	2455MHz	74	2475MHz
15	2416MHz	35	2436MHz	55	2456MHz	75	2476MHz
16	2417MHz	36	2437MHz	56	2457MHz	76	2477MHz
17	2418MHz	37	2438MHz	57	2458MHz	77	2478MHz
18	2419MHz	38	2439MHz	58	2459MHz	78	2479MHz
19	2420MHz	39	2440MHz	59	2460MHz	79	2480MHz
20	2421MHz	40	2441MHz	60	2461MHz		

Note:

In section 15.31(m), regards to the operating frequency range over 10 MHz, the lowest frequency, the middle frequency, and the highest frequency of channel were selected to perform the test, and the selected channel for testing see below:

Channel	Frequency		
Lowest channel	2402MHz		
Middle channel	2441MHz		
Highest channel	2480MHz		

[&]quot;This document is issued by the Company subject to its General Conditions of Service printed overleaf, available on request or accessible at <u>www.sgs.com/terms and conditions.htm</u> and, for electronic format documents, subject to Terms and Conditions for Electronic Documents at <u>www.sgs.com/terms e-document.htm</u>. Attention is drawn to the limitation of liability, indemnification and jurisdiction issues defined therein. Any holder of this document is advised that information contained hereon reflects the Company's findings at the time of its intervention only and within the limits of Client's instructions, if any. The Company's sole responsibility is to its Client and this document does not exonerate parties to a transaction from exercising all their rights and obligations under the transaction documents. This document cannot be reproduced except in full, without prior written approval of the Company. Any unauthorized alteration, forgery or falsification of the content or appearance of this document is unlawful and offenders may be prosecuted to the fullest extent of the law. Unless otherwise stated the results shown in this test report refer only to the sample(s) tested and such sample(s) are retained for 90 days only."



Report No.: SZEM110600168401 Page : 6 of 69

Operating Environment: Temperature: 25.0 °C Humidity: 50 % RH 1004mbar Atmospheric Pressure: Test mode: Non-Hopping Transmitting Keep the EUT in continuously transmitting mode at specific channel with modulation signal Hopping Transmitting Keep the EUT in hopping transmitting mode with modulation signal Keep the EUT at communication mode with other Bluetooth device Bluetooth Bluetooth + Charge for Keep the EUT at communication mode with other Bluetooth device and charge for mobile mode at the same time Mobile

4.3 E.U.T Operation mode

4.4 Description of Support Units

The EUT was tested with associated equipment as below:

Description	Manufacturer	Model No.
IPod	Apple	MC027CH/A
Mobile	BBK	i266
Mobile	Nokia	6300

[&]quot;This document is issued by the Company subject to its General Conditions of Service printed overleaf, available on request or accessible at <u>www.sgs.com/terms and conditions.htm</u> and, for electronic format documents, subject to Terms and Conditions for Electronic Documents at <u>www.sgs.com/terms e-document.htm</u>. Attention is drawn to the limitation of liability, indemnification and jurisdiction issues defined therein. Any holder of this document is advised that information contained hereon reflects the Company's findings at the time of its intervention only and within the limits of Client's instructions, if any. The Company's sole responsibility is to its Client and this document does not exonerate parties to a transaction from exercising all their rights and obligations under the transaction documents. This document cannot be reproduced except in full, without prior written approval of the Company. Any unauthorized alteration, forgery or falsification of the content or appearance of this document is unlawful and offenders may be prosecuted to the fullest extent of the law. Unless otherwise stated the results shown in this test report refer only to the sample(s) tested and such sample(s) are retained for 90 days only."



Report No.: SZEM110600168401 Page : 7 of 69

4.5 Test Facility

The test facility is recognized, certified, or accredited by the following organizations:

CNAS (No. CNAS L2929)

CNAS has accredited SGS-CSTC Standards Technical Services Co., Ltd. Shenzhen Branch EMC Lab to ISO/IEC 17025:2005 General Requirements for the Competence of Testing and Calibration Laboratories (CNAS-CL01 Accreditation Criteria for the Competence of Testing and Calibration Laboratories) for the competence in the field of testing.

VCCI

The 3m Semi-anechoic chamber and Shielded Room (7.5m x 4.0m x 3.0m) of SGS-CSTC Standards Technical Services Co., Ltd. have been registered in accordance with the Regulations for Voluntary Control Measures with Registration No.: R-2197 and C-2383 respectively.

Date of Registration: September 29, 2008. Valid until September 28, 2011.

FCC – Registration No.: 556682

SGS-CSTC Standards Technical Services Co., Ltd., Shenzhen EMC Laboratory has been registered and fully described in a report filed with the (FCC) Federal Communications Commission. The acceptance letter from the FCC is maintained in our files. Registration 556682, March 16, 2011

Industry Canada (IC)

The 3m Semi-anechoic chamber of SGS-CSTC Standards Technical Services Co., Ltd. has been registered by Certification and Engineering Bureau of Industry Canada for radio equipment testing with Registration No.: 4620C-1.

4.6 Test Location

All tests were performed at:

SGS-CSTC Standards Technical Services Co., Ltd. Shenzhen Branch E&E Lab

No. 1 Workshop, M-10, Middle section, Science & Technology Park, Shenzhen, Guangdong, China 518057

Telephone: +86 (0) 755 2601 2053 Fax: +86 (0) 755 2671 0594 No tests were sub-contracted.

4.7 Other Information Requested by the Customer

None.



Report No.: SZEM110600168401 Page : 8 of 69

4.8 Test Instruments list

RE i	RE in Chamber							
ltem	Test Equipment	Manufacturer	Model No.	Inventory No.	Cal.Date (yyyy-mm-dd)	Cal.Due date (yyyy-mm-dd)		
1	3m Semi-Anechoic Chamber	ETS-LINDGREN	N/A	SEL0017	2011-06-10	2012-06-10		
2	EMI Test Receiver	Rohde & Schwarz	ESIB26	SEL0023	2011-05-26	2012-05-26		
3	EMI Test software	AUDIX	E3	SEL0050	N/A	N/A		
4	Coaxial cable	SGS	N/A	SEL0028	2011-05-29	2012-05-29		
5	BiConiLog Antenna (26-3000MHz)	ETS-LINDGREN	3142C	SEL0015	2010-11-09	2011-11-09		
6	Double-ridged horn (1-18GHz)	ETS-LINDGREN	3117	SEL0006	2010-11-09	2011-11-09		
7	Horn Antenna (18-26GHz)	ETS-LINDGREN	3160	SEL0076	2010-11-09	2011-11-09		
8	Pre-amplifier (0.1-1300MHz)	Agilent Technologies	8447D	SEL0053	2011-05-26	2012-05-26		
9	Pre-Amplifier (0.1-26.5GHz)	Compliance Directions Systems Inc.	PAP-0126	SEL0168	2010-10-27	2011-10-27		
11	Band filter	Amindeon	82346	SEL0094	2011-05-26	2012-05-26		

Con	Conducted Emission							
ltem	Test Equipment	Manufacturer	Model No.	Inventory No.	Cal.Date (yyyy-mm-dd)	Cal.Due date (yyyy-mm-dd)		
1	Shielding Room	ZhongYu Electron	GB-88	SEL0042	2011-06-10	2012-06-10		
2	LISN	ETS-LINDGREN	3816/2	SEL0021	2011-05-26	2012-05-26		
3	Two-Line V-Network	Rohde & Schwarz	ENV216	SEL0152	2010-10-27	2011-10-27		
4	EMI Test Receiver	Rohde & Schwarz	ESCI	SEL0022	2011-05-26	2012-05-26		
5	Coaxial Cable	SGS	N/A	SEL0024	2011-05-29	2012-05-29		

RF c	RF conducted							
Item	Test Equipment	Manufacturer	Model No.	Inventory No.	Cal.Date (yyyy-mm-dd)	Cal.Due date (yyyy-mm-dd)		
1	Spectrum Analyzer	Rohde & Schwarz	FSP 30	SEL0154	2010-10-27	2011-10-27		
2	Coaxial cable	SGS	N/A	SEL0028	2011-05-29	2012-05-29		

[&]quot;This document is issued by the Company subject to its General Conditions of Service printed overleaf, available on request or accessible at <u>www.sgs.com/terms and conditions.htm</u> and, for electronic format documents, subject to Terms and Conditions for Electronic Documents at <u>www.sgs.com/terms e-document.htm</u>. Attention is drawn to the limitation of liability, indemnification and jurisdiction issues defined therein. Any holder of this document is advised that information contained hereon reflects the Company's findings at the time of its intervention only and within the limits of Client's instructions, if any. The Company's sole responsibility is to its Client and this document does not exonerate parties to a transaction from exercising all their rights and obligations under the transaction documents. This document cannot be reproduced except in full, without prior written approval of the Company. Any unauthorized alteration, forgery or falsification of the content or appearance of this document is unlawful and offenders may be prosecuted to the fullest extent of the law. Unless otherwise stated the results shown in this test report refer only to the sample(s) tested and such sample(s) are retained for 90 days only."



Report No.: SZEM110600168401 Page : 9 of 69

5 Test results and Measurement Data

5.1 Antenna requirement:

Standard requirement: FCC Part15 C Section 15.203 /247(c)

15.203 requirement:


An intentional radiator shall be designed to ensure that no antenna other than that furnished by the responsible party shall be used with the device. The use of a permanently attached antenna or of an antenna that uses a unique coupling to the intentional radiator, the manufacturer may design the unit so that a broken antenna can be replaced by the user, but the use of a standard antenna jack or electrical connector is prohibited.

15.247(c) (1)(i) requirement:

(i) Systems operating in the 2400-2483.5 MHz band that is used exclusively for fixed. Point-to-point operations may employ transmitting antennas with directional gain greater than 6dBi provided the maximum conducted output power of the intentional radiator is reduced by 1 dB for every 3 dB that the directional gain of the antenna exceeds 6dBi.

E.U.T Antenna:

The antenna is integrated on the main PCB and no consideration of replacement. The best gain of the antenna is 0dBi.





Report No.: SZEM110600168401 Page : 10 of 69

0.2						
	Test Requirement:	FCC Part15 C Section 15.207				
	Test Method:	ANSI C63.10: 2009				
	Test Frequency Range:	150KHz to 30MHz				
	Class / Severity:	Class B				
	Receiver setup:	RBW=9KHz, VBW=30KHz				
	Limit:	Limit (dBuV)				
		Frequency range (MHz) Quasi-peak Average				
		0.15-0.5	66 to 56*	56 to 46*		
		0.5-5	56	46		
		5-30 * Decreases with the logarithm	60	50		
	Test procedure Test setup:	The E.U.T and simulators are connected to the main power through a line impedance stabilization network(L.I.S.N.). The provide a 50ohm/50uH coupling impedance for the measuring equipment. The peripheral devices are also connected to the main power through a LISN that provides a 50ohm/50uH coupling impedance with 50ohm termination. (Please refers to the block diagram of the test setup and photographs). Both sides of A.C. line are checked for maximum conducted interference. In order to find the maximum emission, the relative positions of equipment and all of the interface cables must be changed according to ANSI C63.10: 2009 on conducted measurement.				
		Reference Plane				
	Test Instruments:	Refer to section 4.8 for details				
	Test mode:	Bluetooth mode, Bluetooth + Charge for Mobile mode. Pre-scan was performed on the EUT at above modes, and then found the worst case is Bluetooth + Charge for Mobile mode.				
	Test results:	Pass				

5.2 Conducted Emissions

Measurement Data

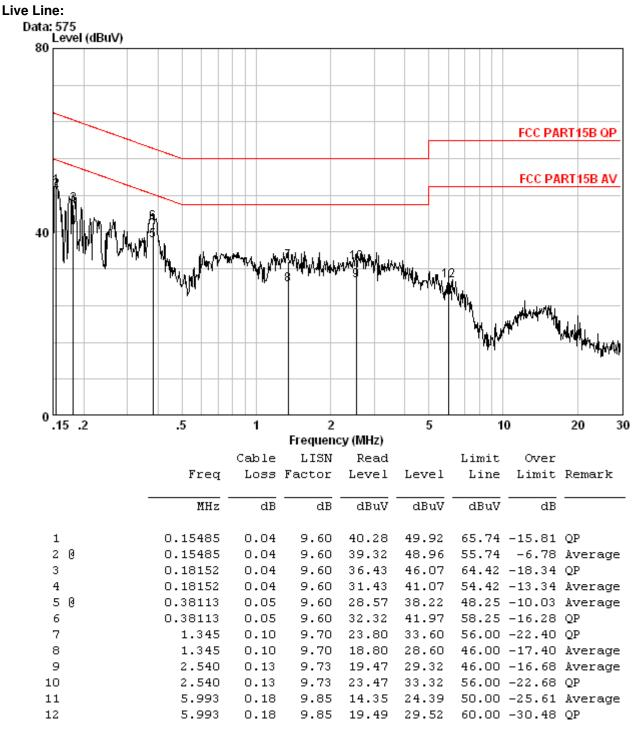
An initial pre-scan was performed on the live and neutral lines with peak detector.

Quasi-Peak and Average measurement were performed at the frequencies with maximized peak emission

were detected.



Report No.: SZEM110600168401 Page : 11 of 69



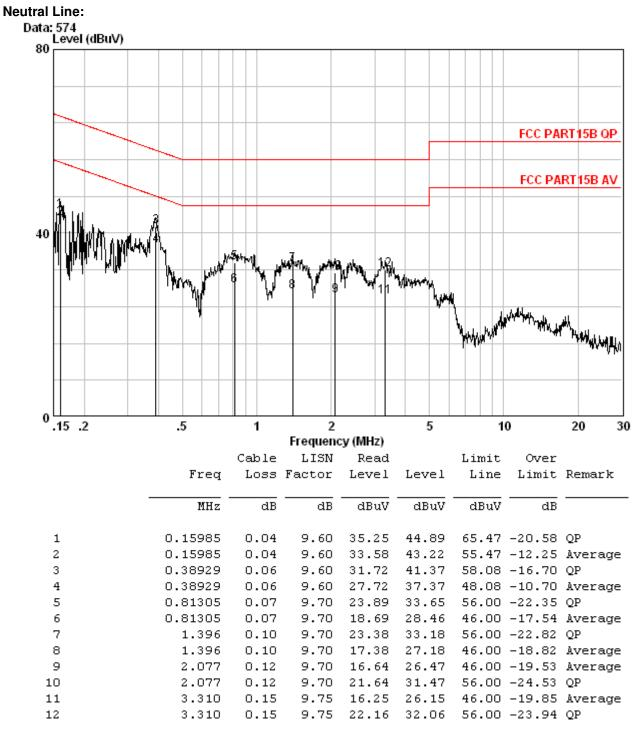
Notes:

1. The following Quasi-Peak and Average measurements were performed on the EUT:

2. Final Test Level =Receiver Reading + LISN Factor + Cable Loss.



Report No.: SZEM110600168401 Page : 12 of 69



Notes:

1. The following Quasi-Peak and Average measurements were performed on the EUT:

2. Final Test Level =Receiver Reading + LISN Factor + Cable Loss.



Report No.: SZEM110600168401 Page : 13 of 69

5.3 Conducted Peak Output Power

Test Requirement:	FCC Part15 C Section 15.247 (b)(1)		
Test Method:	ANSI C63.10:2009		
Limit:	30dBm		
Test setup:	Spectrum Analyzer E.U.T Non-Conducted Table		
	Ground Reference Plane Remark: Offset the High-Frequency cable loss 1.5dB in the spectrum analyzer.		
Test Instruments:	Refer to section 4.8 for details		
Test state:	Non-hopping transmitting with all kinds of modulation.		
Test results:	Pass		

[&]quot;This document is issued by the Company subject to its General Conditions of Service printed overleaf, available on request or accessible at <u>www.sgs.com/terms and conditions.htm</u> and, for electronic format documents, subject to Terms and Conditions for Electronic Documents at <u>www.sgs.com/terms e-document.htm</u>. Attention is drawn to the limitation of liability, indemnification and jurisdiction issues defined therein. Any holder of this document is advised that information contained hereon reflects the Company's findings at the time of its intervention only and within the limits of Client's instructions, if any. The Company's sole responsibility is to its Client and this document does not exonerate parties to a transaction from exercising all their rights and obligations under the transaction documents. This document cannot be reproduced except in full, without prior written approval of the Company. Any unauthorized alteration, forgery or falsification of the content or appearance of this document is unlawful and offenders may be prosecuted to the fullest extent of the law. Unless otherwise stated the results shown in this test report refer only to the sample(s) tested and such sample(s) are retained for 90 days only."



Report No.: SZEM110600168401 Page : 14 of 69

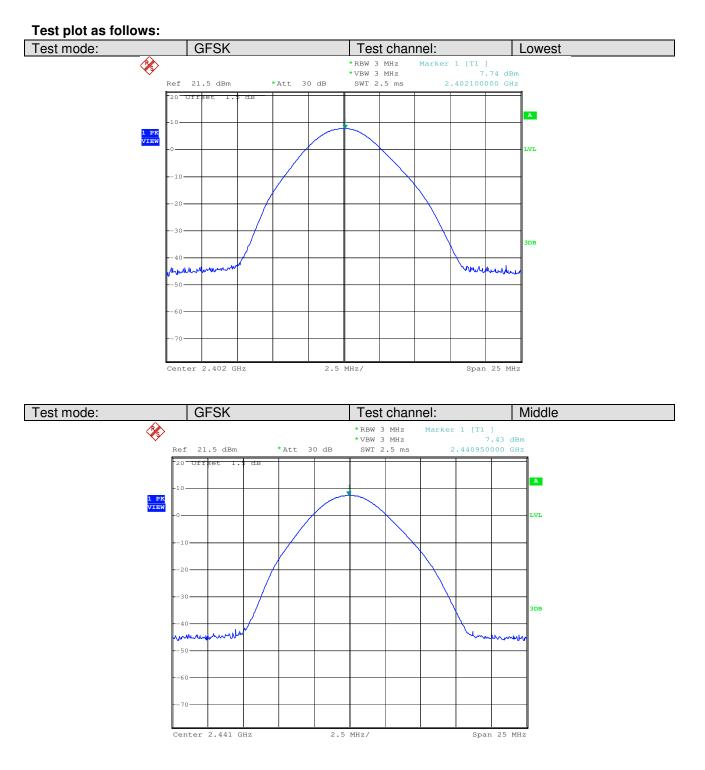
Measurement Data

GFSK mode				
Test channel	Peak Output Power (dBm)	Limit (dBm)	Result	
Lowest	7.74	30.00	Pass	
Middle	7.43	30.00	Pass	
Highest	6.56	30.00	Pass	
	π/4DQPSK m	ode		
Test channel	Peak Output Power (dBm)	Limit (dBm)	Result	
Lowest	6.56	30.00	Pass	
Middle	6.16	30.00	Pass	
Highest	5.16	30.00	Pass	
8DPSK mode				
Test channel	Peak Output Power (dBm)	Limit (dBm)	Result	
Lowest	6.83	30.00	Pass	
Middle	6.53	30.00	Pass	
Highest	5.51	30.00	Pass	

[&]quot;This document is issued by the Company subject to its General Conditions of Service printed overleaf, available on request or accessible at <u>www.sgs.com/terms and conditions.htm</u> and, for electronic format documents, subject to Terms and Conditions for Electronic Documents at <u>www.sgs.com/terms e-document.htm</u>. Attention is drawn to the limitation of liability, indemnification and jurisdiction issues defined therein. Any holder of this document is advised that information contained hereon reflects the Company's findings at the time of its intervention only and within the limits of Client's instructions, if any. The Company's sole responsibility is to its Client and this document does not exonerate parties to a transaction from exercising all their rights and obligations under the transaction documents. This document cannot be reproduced except in full, without prior written approval of the Company. Any unauthorized alteration, forgery or falsification of the content or appearance of this document is unlawful and offenders may be prosecuted to the fullest extent of the law. Unless otherwise stated the results shown in this test report refer only to the sample(s) tested and such sample(s) are retained for 90 days only."

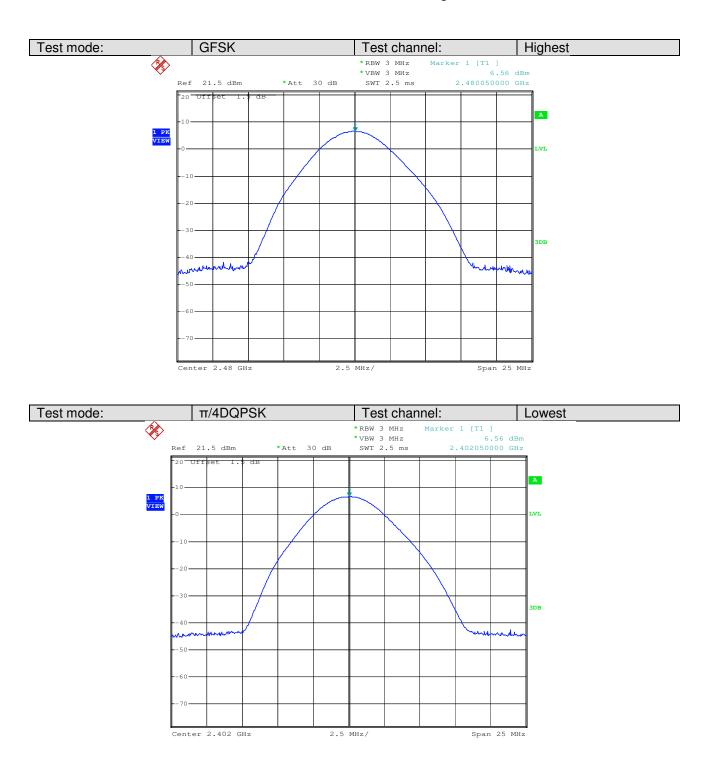


Report No.: SZEM110600168401 Page : 15 of 69



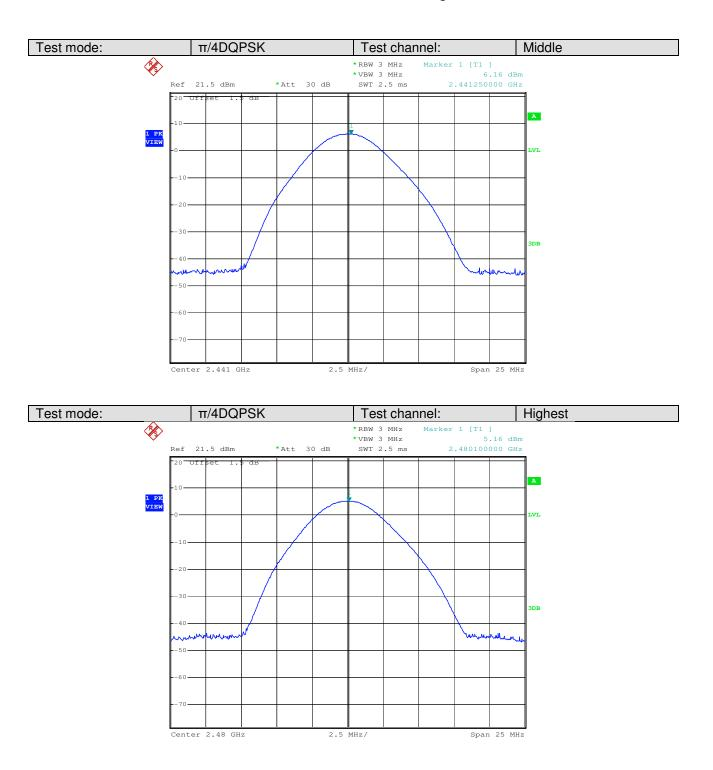


Report No.: SZEM110600168401 Page : 16 of 69



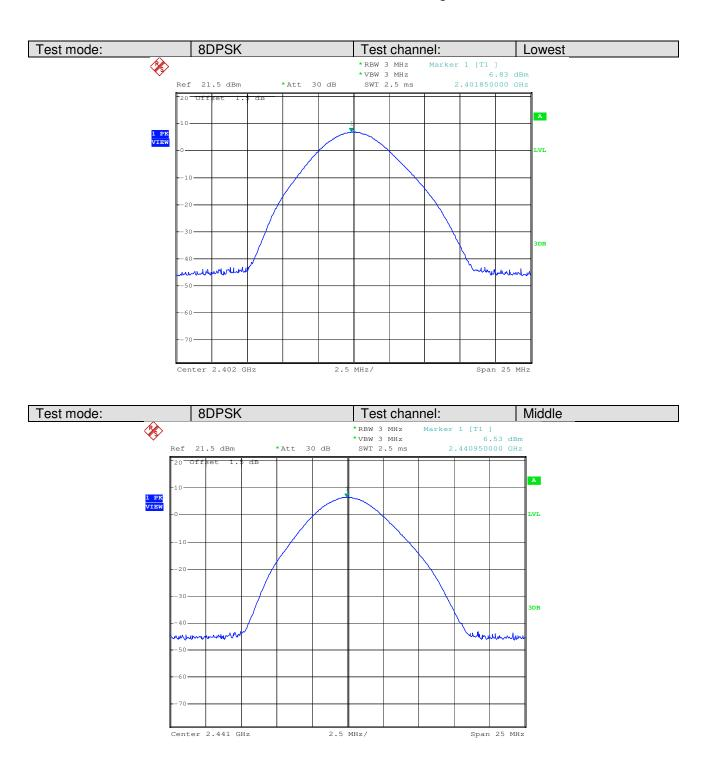


Report No.: SZEM110600168401 Page : 17 of 69



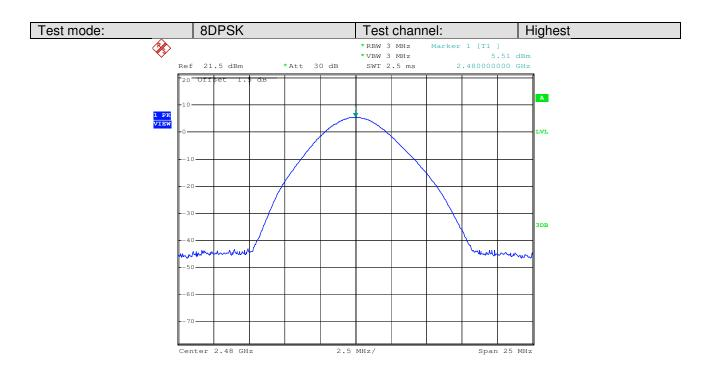


Report No.: SZEM110600168401 Page : 18 of 69





Report No.: SZEM110600168401 Page : 19 of 69





Report No.: SZEM110600168401 Page : 20 of 69

5.4 20dB Occupy Bandwidth

Test Requirement:	FCC Part15 C Section 15.247 (a)(1)		
Test Method:	ANSI C63.10:2009		
Limit:	NA		
Test setup:	Spectrum Analyzer E.U.T Non-Conducted Table Ground Reference Plane		
Test Instruments:	Refer to section 4.8 for details		
Test state:	Non-hopping transmitting with all kinds of modulation.		
Test results:	Pass		

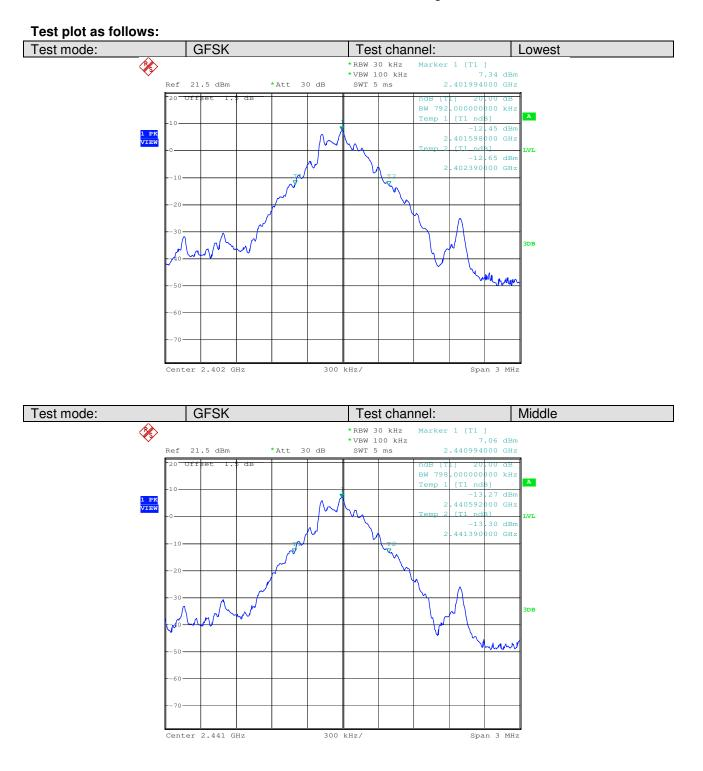
Measurement Data

T	20dB Occupy Bandwidth (KHz)		
Test channel	GFSK	π/4DQPSK	8DPSK
Lowest	792	1200	1206
Middle	798	1206	1212
Highest	804	1218	1206

[&]quot;This document is issued by the Company subject to its General Conditions of Service printed overleaf, available on request or accessible at <u>www.sgs.com/terms and conditions.htm</u> and, for electronic format documents, subject to Terms and Conditions for Electronic Documents at <u>www.sgs.com/terms e-document.htm</u>. Attention is drawn to the limitation of liability, indemnification and jurisdiction issues defined therein. Any holder of this document is advised that information contained hereon reflects the Company's findings at the time of its intervention only and within the limits of Client's instructions, if any. The Company's sole responsibility is to its Client and this document does not exonerate parties to a transaction from exercising all their rights and obligations under the transaction documents. This document cannot be reproduced except in full, without prior written approval of the Company. Any unauthorized alteration, forgery or falsification of the content or appearance of this document is unlawful and offenders may be prosecuted to the fullest extent of the law. Unless otherwise stated the results shown in this test report refer only to the sample(s) tested and such sample(s) are retained for 90 days only."

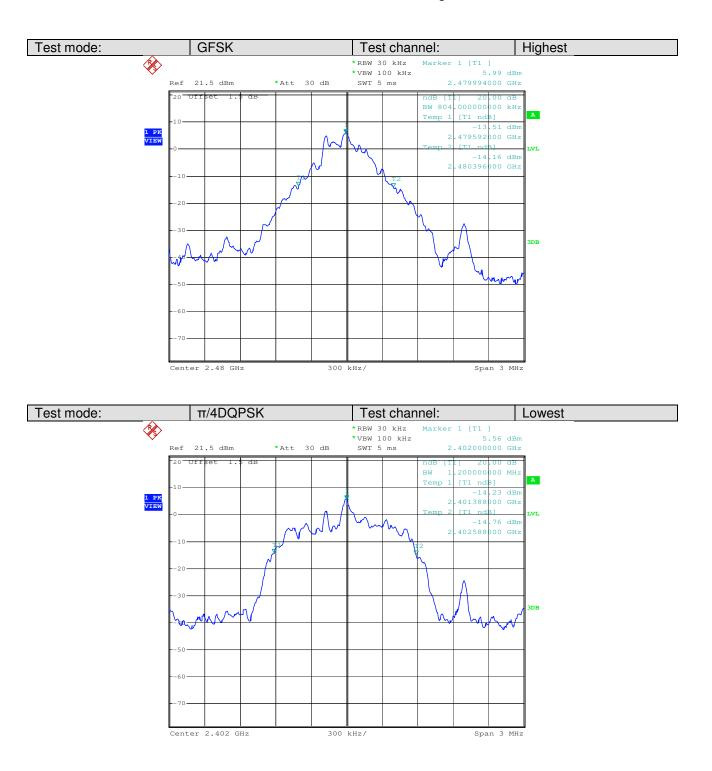


Report No.: SZEM110600168401 Page : 21 of 69



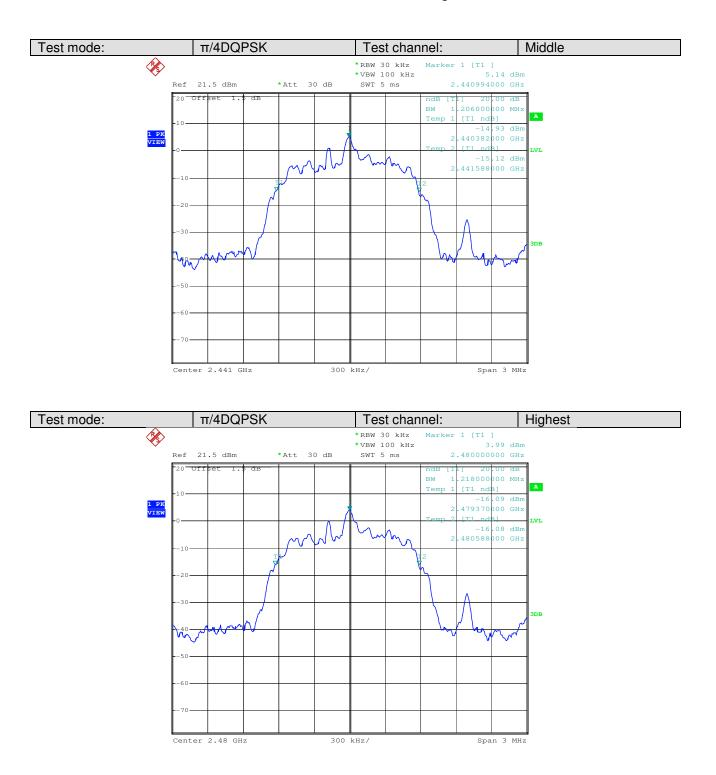


Report No.: SZEM110600168401 Page : 22 of 69



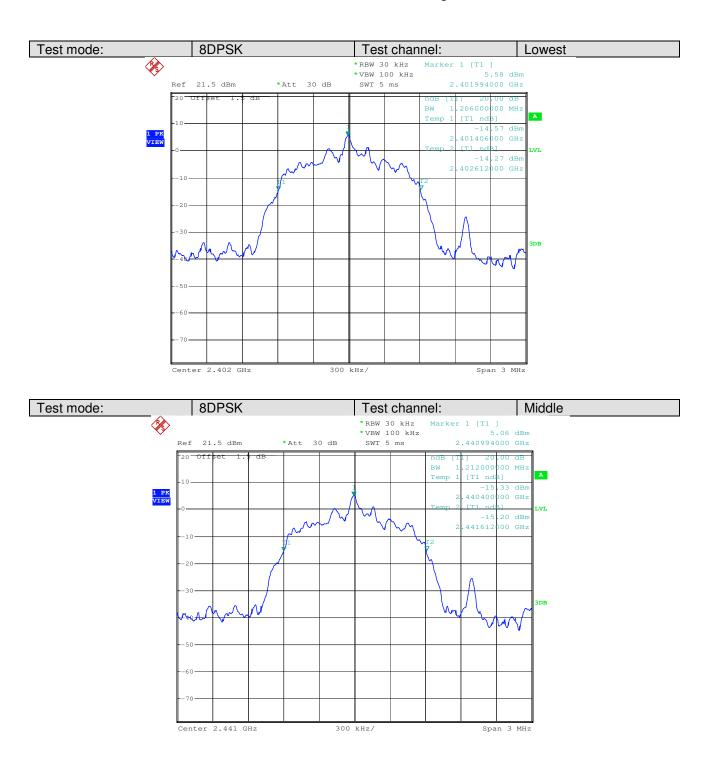


Report No.: SZEM110600168401 Page : 23 of 69



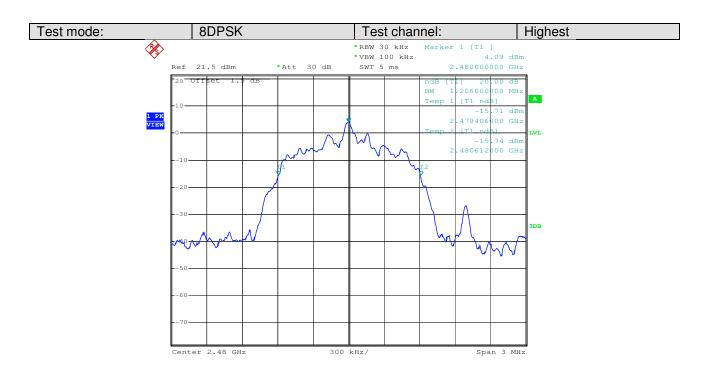


Report No.: SZEM110600168401 Page : 24 of 69





Report No.: SZEM110600168401 Page : 25 of 69





Report No.: SZEM110600168401 Page : 26 of 69

5.5 Carrier Frequencies Separation

Test Requirement:	FCC Part15 C Section 15.247 (a)(1)		
Test Method:	ANSI C63.10:2009		
Test state:	Hopping transmitting with all kind of modulation.		
Test setup:	Spectrum Analyzer E.U.T Non-Conducted Table		
	Ground Reference Plane		
Test Instruments:	Refer to section 4.8 for details		
Limit:	0.025MHz or 2/3 of the 20dB bandwidth (whichever is greater)		
Test results:	Pass		

[&]quot;This document is issued by the Company subject to its General Conditions of Service printed overleaf, available on request or accessible at <u>www.sgs.com/terms and conditions.htm</u> and, for electronic format documents, subject to Terms and Conditions for Electronic Documents at <u>www.sgs.com/terms e-document.htm</u>. Attention is drawn to the limitation of liability, indemnification and jurisdiction issues defined therein. Any holder of this document is advised that information contained hereon reflects the Company's findings at the time of its intervention only and within the limits of Client's instructions, if any. The Company's sole responsibility is to its Client and this document does not exonerate parties to a transaction from exercising all their rights and obligations under the transaction documents. This document cannot be reproduced except in full, without prior written approval of the Company. Any unauthorized alteration, forgery or falsification of the content or appearance of this document is unlawful and offenders may be prosecuted to the fullest extent of the law. Unless otherwise stated the results shown in this test report refer only to the sample(s) tested and such sample(s) are retained for 90 days only."



Measurement Data

SGS-CSTC Standards Technical Services Ltd.

Report No.: SZEM110600168401 Page : 27 of 69

GFSK mode **Carrier Frequencies** Test channel Limit (KHz) Result Separation (KHz) 1000 ≥812 Pass Lowest Middle 1000 ≥812 Pass ≥812 Highest 1000 Pass π/4DQPSK mode **Carrier Frequencies** Test channel Limit (KHz) Result Separation (KHz) 1000 ≥812 Lowest Pass ≥812 Middle 1000 Pass ≥812 1000 Highest Pass 8DPSK mode **Carrier Frequencies** Test channel Limit (KHz) Result Separation (KHz) Lowest 1000 ≥812 Pass Middle 1000 ≥812 Pass 1000 ≥812 Highest Pass

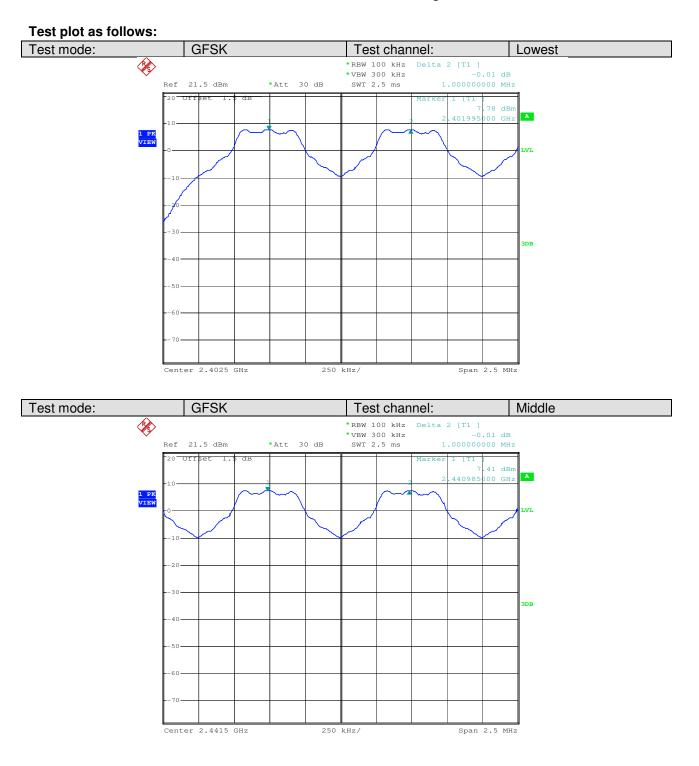
Note: According to section 5.4,

Mode	20dB bandwidth (KHz) (worse case)	Limit (KHz) (Carrier Frequencies Separation)
GFSK	804	536
π/4DQPSK	1218	812
8DPSK	804	536

[&]quot;This document is issued by the Company subject to its General Conditions of Service printed overleaf, available on request or accessible at <u>www.sgs.com/terms and conditions.htm</u> and, for electronic format documents, subject to Terms and Conditions for Electronic Documents at <u>www.sgs.com/terms e-document.htm</u>. Attention is drawn to the limitation of liability, indemnification and jurisdiction issues defined therein. Any holder of this document is advised that information contained hereon reflects the Company's findings at the time of its intervention only and within the limits of Client's instructions, if any. The Company's sole responsibility is to its Client and this document does not exonerate parties to a transaction from exercising all their rights and obligations under the transaction documents. This document cannot be reproduced except in full, without prior written approval of the Company. Any unauthorized alteration, forgery or falsification of the content or appearance of this document is unlawful and offenders may be prosecuted to the fullest extent of the law. Unless otherwise stated the results shown in this test report refer only to the sample(s) tested and such sample(s) are retained for 90 days only."

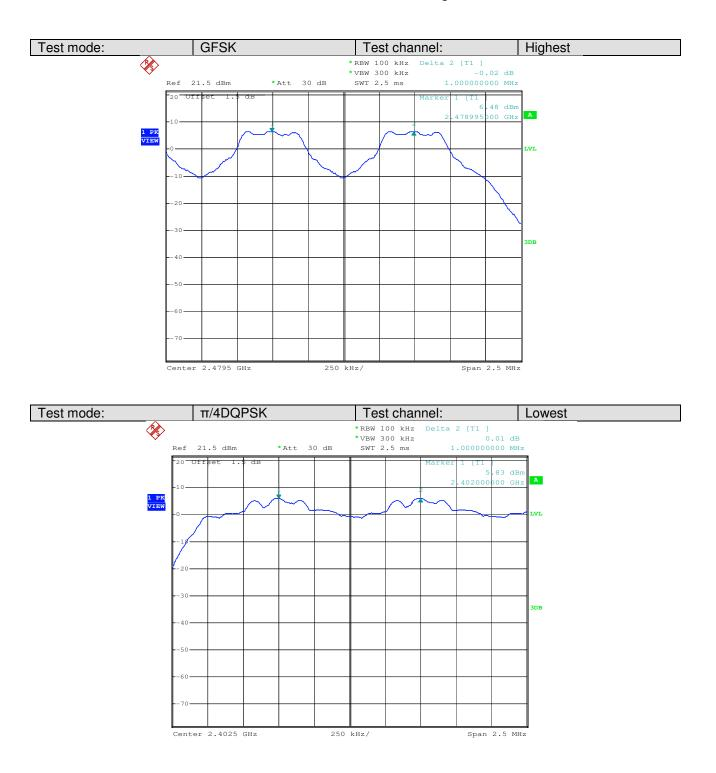


Report No.: SZEM110600168401 Page : 28 of 69



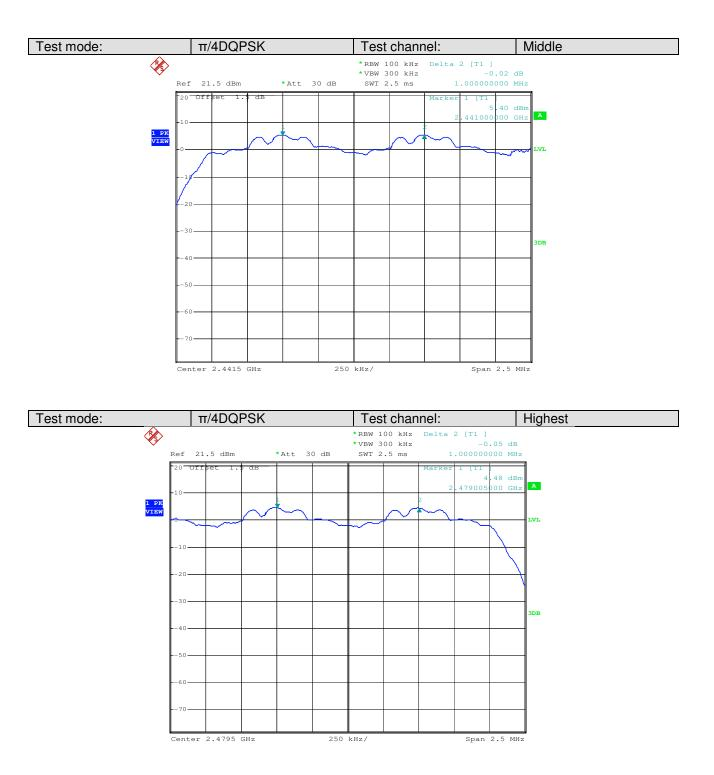


Report No.: SZEM110600168401 Page : 29 of 69



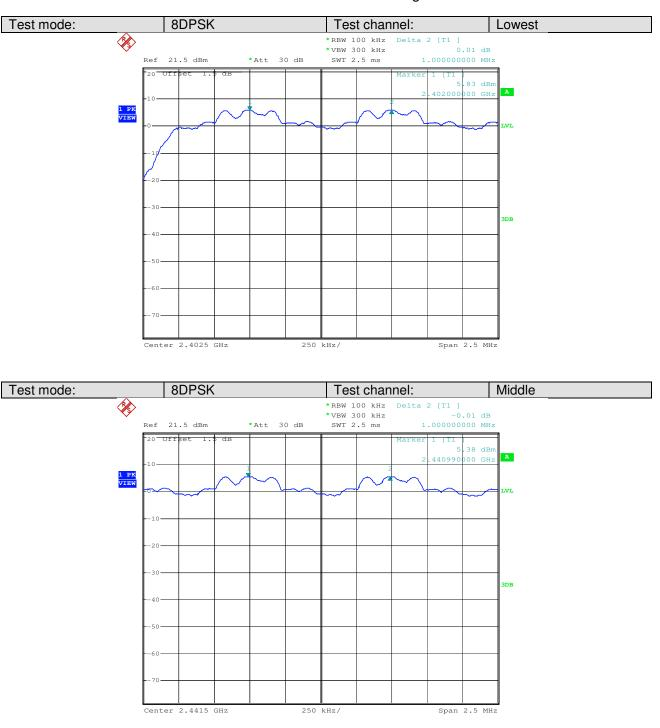


Report No.: SZEM110600168401 Page : 30 of 69



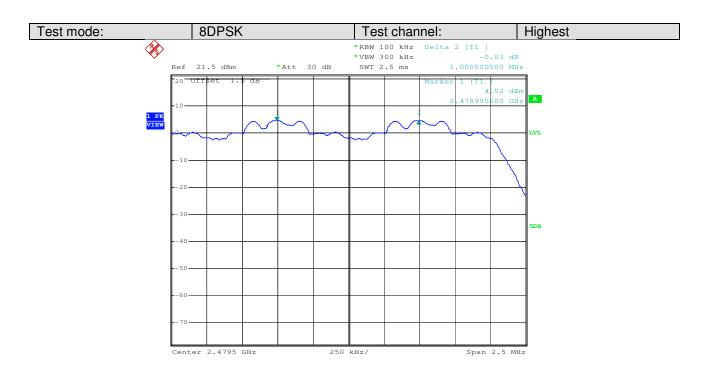


Report No.: SZEM110600168401 Page : 31 of 69





Report No.: SZEM110600168401 Page : 32 of 69





Report No.: SZEM110600168401 Page : 33 of 69

Test Requirement: FCC Part15 C Section 15.247 (b) Test Method: ANSI C63.10:2009 **Requirement:** ≥75 channels Test setup: Spectrum Analyzer E.U.T Non-Conducted Table Ground Reference Plane Test Instruments: Refer to section 4.8 for details Hopping transmitting with all kind of modulation. Test state: Pass Test results:

5.6 Hopping Channel Number

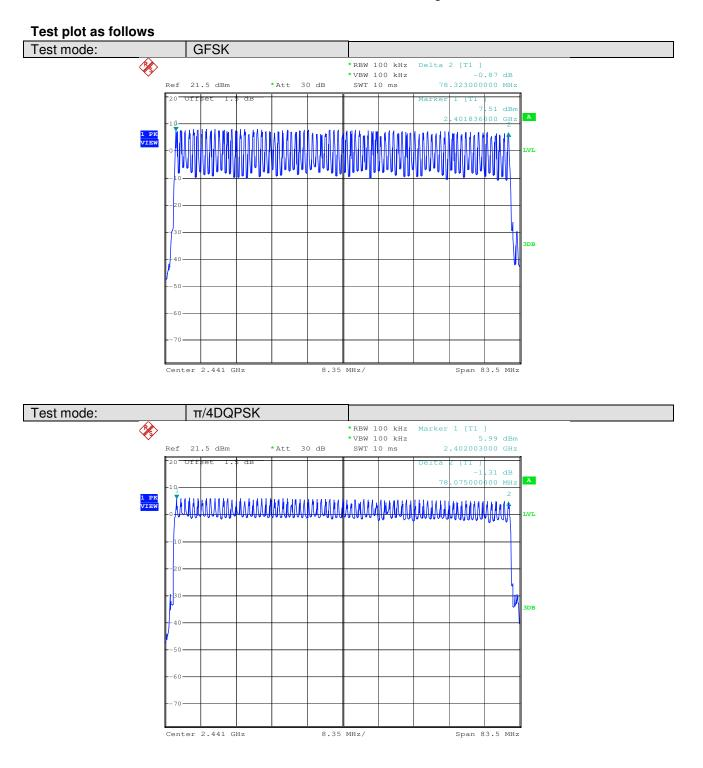
Measurement Data

Mode	Hopping channel	Requirement		
GFSK	79	≥75		
π/4DQPSK	79	≥75		
8DPSK	79	≥75		

[&]quot;This document is issued by the Company subject to its General Conditions of Service printed overleaf, available on request or accessible at <u>www.sgs.com/terms and conditions.htm</u> and, for electronic format documents, subject to Terms and Conditions for Electronic Documents at <u>www.sgs.com/terms e-document.htm</u>. Attention is drawn to the limitation of liability, indemnification and jurisdiction issues defined therein. Any holder of this document is advised that information contained hereon reflects the Company's findings at the time of its intervention only and within the limits of Client's instructions, if any. The Company's sole responsibility is to its Client and this document does not exonerate parties to a transaction from exercising all their rights and obligations under the transaction documents. This document cannot be reproduced except in full, without prior written approval of the Company. Any unauthorized alteration, forgery or falsification of the content or appearance of this document is unlawful and offenders may be prosecuted to the fullest extent of the law. Unless otherwise stated the results shown in this test report refer only to the sample(s) tested and such sample(s) are retained for 90 days only."

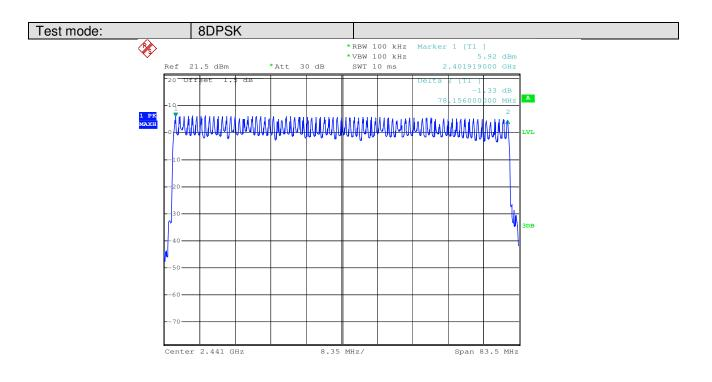


Report No.: SZEM110600168401 Page : 34 of 69





Report No.: SZEM110600168401 Page : 35 of 69





Report No.: SZEM110600168401 Page : 36 of 69

5.7 Dwell Time

Test Requirement:	FCC Part15 C Section 15.247 (a)(1)		
Test Method:	ANSI C63.10:2009		
Limit:	≤ 0.4 Second		
Test setup:	Spectrum Analyzer E.U.T Non-Conducted Table		
	Ground Reference Plane		
Test Instruments:	Refer to section 4.8 for details		
Test state:	Hopping transmitting with all kind of modulation.		
Test results:	Pass		

Measurement Data

Mode	Packet	Dwell time (second)	Limit (second)
	DH1	0.1680	≪0.4
GFSK	DH3	0.2840	≪0.4
	DH5	0.3237	≪0.4
	2-DH1	0.1744	≪0.4
π/4DQPSK	3-DH3	0.2856	≪0.4
	2-DH5	0.1968	≪0.4
	3-DH1	0.1712	≪0.4
8DPSK	3-DH3	0.2856	≪0.4
	3-DH5	0.3248	≪0.4

Test Result:

The test period: T= 0.4 Second/Channel x 79 Channel = 31.6 s

The lowest channel (2402MHz), middle channel (2441MHz), highest channel (2480MHz) as blow

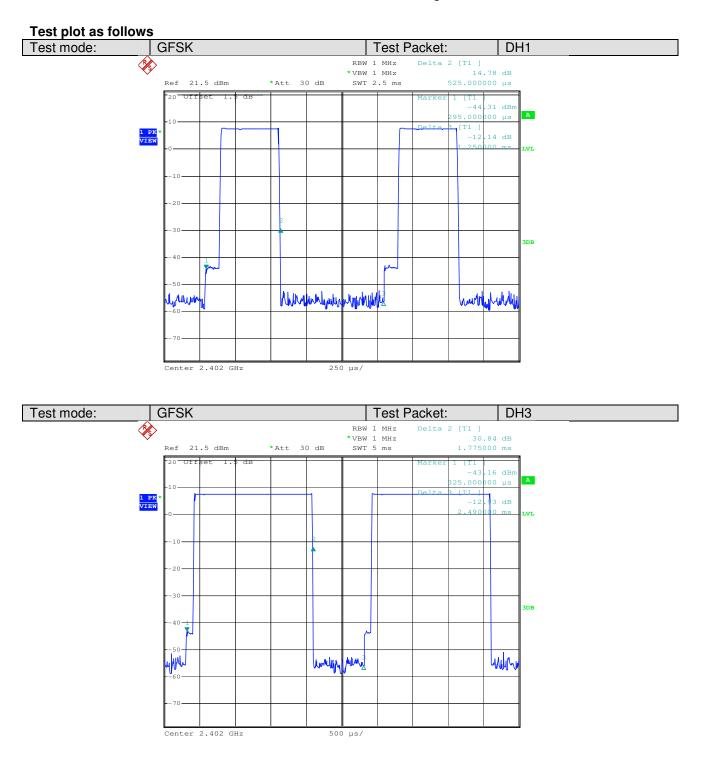
DH1 time slot=0.525(ms)*(1600/ (2*79))*31.6=168.0ms

DH3 time slot=1.775(ms)*(1600/ (4*79))*31.6=284.0ms

DH5 time slot=3.035(ms)*(1600/ (6*79))*31.6=323.7ms




Report No.: SZEM110600168401 Page : 37 of 69






Report No.: SZEM110600168401 Page : 38 of 69






Report No.: SZEM110600168401 Page : 39 of 69



[&]quot;This document is issued by the Company subject to its General Conditions of Service printed overleaf, available on request or accessible at <u>www.sgs.com/terms and conditions.htm</u> and, for electronic format documents, subject to Terms and Conditions for Electronic Documents at <u>www.sgs.com/terms e-document.htm</u>. Attention is drawn to the limitation of liability, indemnification and jurisdiction issues defined therein. Any holder of this document is advised that information contained hereon reflects the Company's findings at the time of its intervention only and within the limits of Client's instructions, if any. The Company's sole responsibility is to its Client and this document does not exonerate parties to a transaction from exercising all their rights and obligations under the transaction documents. This document cannot be reproduced except in full, without prior written approval of the Company. Any unauthorized alteration, forgery or falsification of the content or appearance of this document is unlawful and offenders may be prosecuted to the fullest extent of the law. Unless otherwise stated the results shown in this test report refer only to the sample(s) tested and such sample(s) are retained for 90 days only."

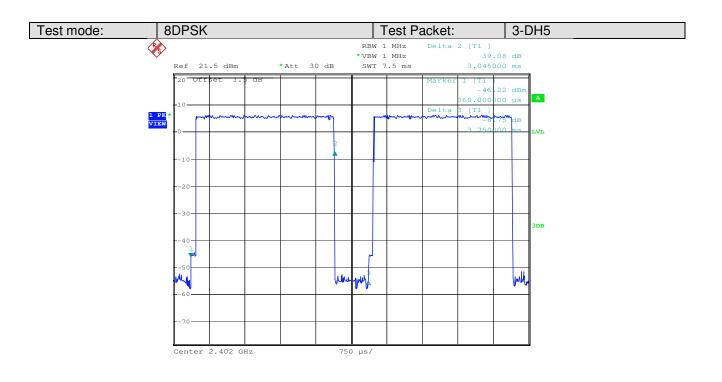


Report No.: SZEM110600168401 Page : 40 of 69





Report No.: SZEM110600168401 Page : 41 of 69





Report No.: SZEM110600168401 Page : 42 of 69

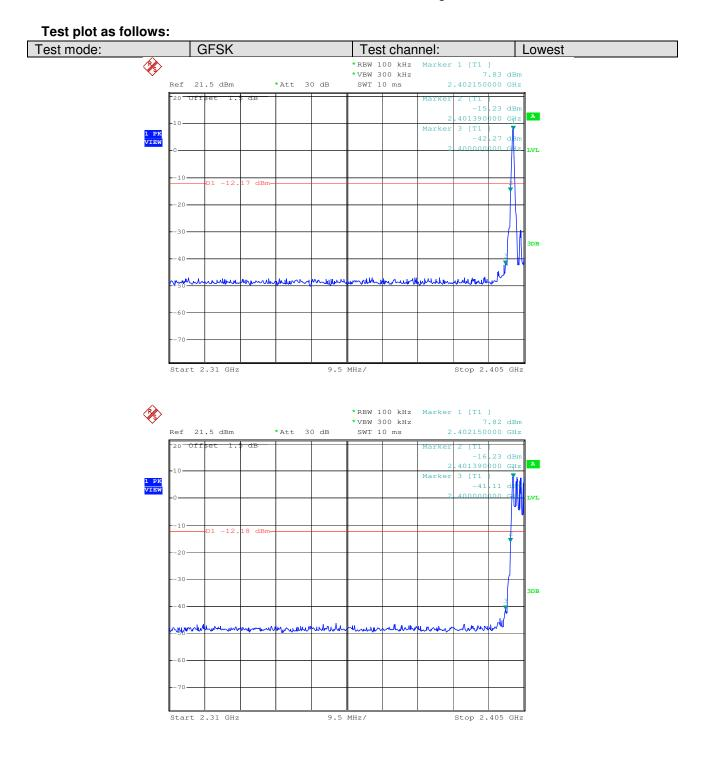
5.8 Band Edge

Tabl Data for and							
Test Requirement:	FCC Part15 C Section 15.247 (d)						
Test Method:	ANSI C63.10:2009						
Limit:	In any 100 kHz bandwidth outside the frequency band in which the spread spectrum intentional radiator is operating, the radio frequency power that is produced by the intentional radiator shall be at least 20 dB below that in the 100 kHz bandwidth within the band that contains the highest level of the desired power, based on either an RF conducted or a radiated measurement.						
Test setup:	Spectrum Analyzer E.U.T Non-Conducted Table Ground Reference Plane						
	Remark: Offset the High-Frequency cable loss 1.5dB in the spectrum analyzer.						
Test Instruments:	Refer to section 4.8 for details						
Test results:	Pass						

[&]quot;This document is issued by the Company subject to its General Conditions of Service printed overleaf, available on request or accessible at <u>www.sgs.com/terms and conditions.htm</u> and, for electronic format documents, subject to Terms and Conditions for Electronic Documents at <u>www.sgs.com/terms e-document.htm</u>. Attention is drawn to the limitation of liability, indemnification and jurisdiction issues defined therein. Any holder of this document is advised that information contained hereon reflects the Company's findings at the time of its intervention only and within the limits of Client's instructions, if any. The Company's sole responsibility is to its Client and this document does not exonerate parties to a transaction from exercising all their rights and obligations under the transaction documents. This document cannot be reproduced except in full, without prior written approval of the Company. Any unauthorized alteration, forgery or falsification of the content or appearance of this document is unlawful and offenders may be prosecuted to the fullest extent of the law. Unless otherwise stated the results shown in this test report refer only to the sample(s) tested and such sample(s) are retained for 90 days only."

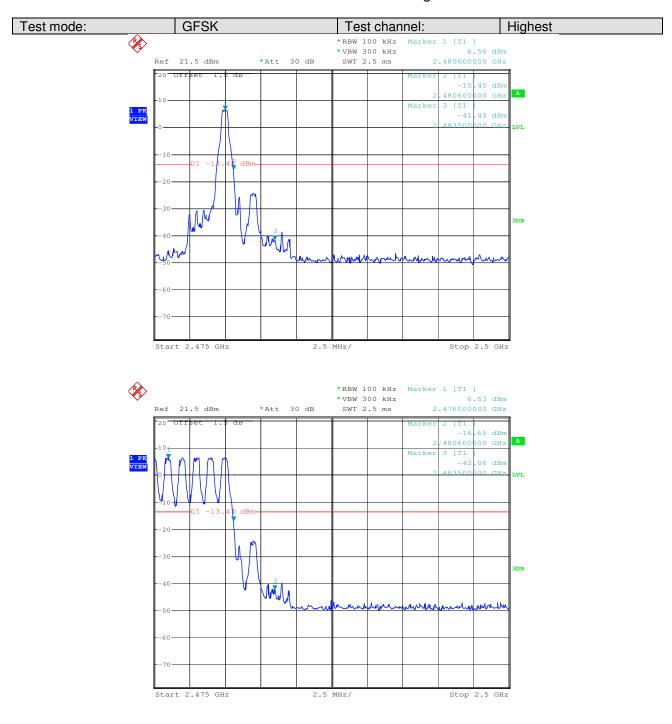


Report No.: SZEM110600168401 Page : 43 of 69





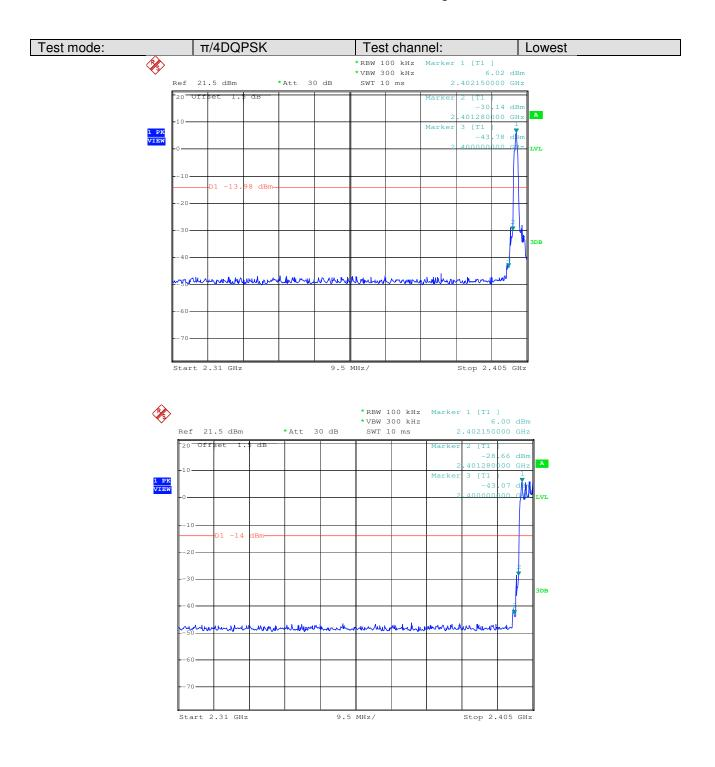
Report No.: SZEM110600168401 Page : 44 of 69



[&]quot;This document is issued by the Company subject to its General Conditions of Service printed overleaf, available on request or accessible at <u>www.sgs.com/terms and conditions.htm</u> and, for electronic format documents, subject to Terms and Conditions for Electronic Documents at <u>www.sgs.com/terms e-document.htm</u>. Attention is drawn to the limitation of liability, indemnification and jurisdiction issues defined therein. Any holder of this document is advised that information contained hereon reflects the Company's findings at the time of its intervention only and within the limits of Client's instructions, if any. The Company's sole responsibility is to its Client and this document does not exonerate parties to a transaction from exercising all their rights and obligations under the transaction documents. This document cannot be reproduced except in full, without prior written approval of the Company. Any unauthorized alteration, forgery or falsification of the content or appearance of this document is unlawful and offenders may be prosecuted to the fullest extent of the law. Unless otherwise stated the results shown in this test report refer only to the sample(s) tested and such sample(s) are retained for 90 days only."

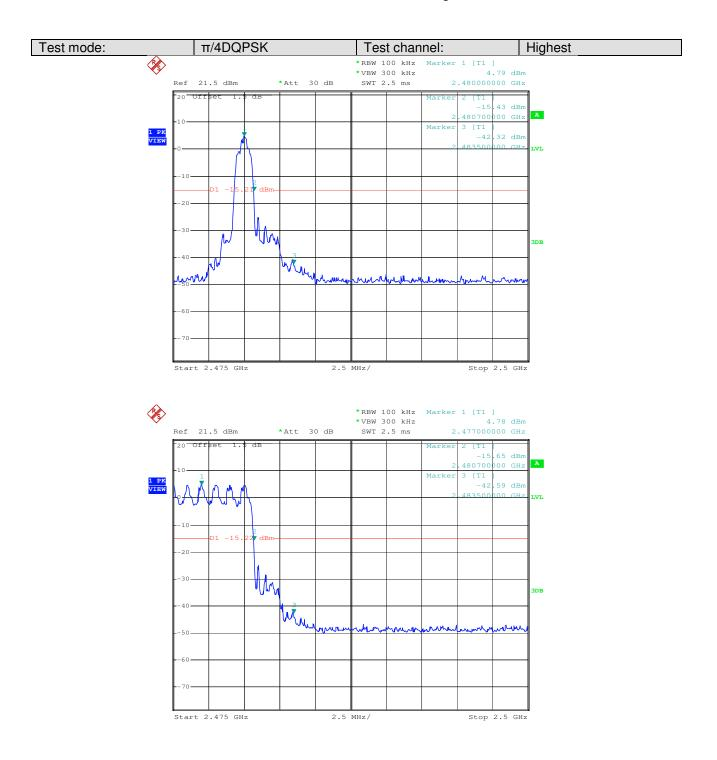


Report No.: SZEM110600168401 Page : 45 of 69





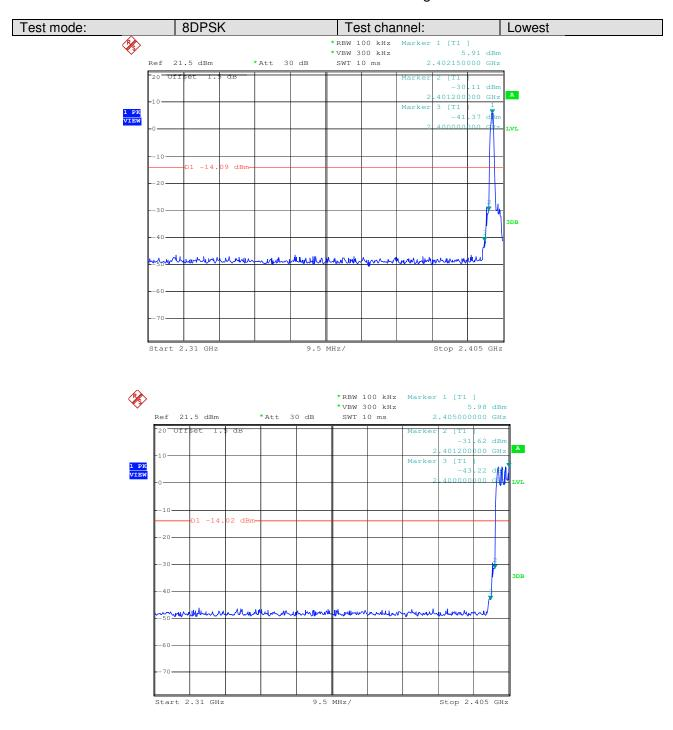
Report No.: SZEM110600168401 Page : 46 of 69



[&]quot;This document is issued by the Company subject to its General Conditions of Service printed overleaf, available on request or accessible at <u>www.sgs.com/terms and conditions.htm</u> and, for electronic format documents, subject to Terms and Conditions for Electronic Documents at <u>www.sgs.com/terms e-document.htm</u>. Attention is drawn to the limitation of liability, indemnification and jurisdiction issues defined therein. Any holder of this document is advised that information contained hereon reflects the Company's findings at the time of its intervention only and within the limits of Client's instructions, if any. The Company's sole responsibility is to its Client and this document does not exonerate parties to a transaction from exercising all their rights and obligations under the transaction documents. This document cannot be reproduced except in full, without prior written approval of the Company. Any unauthorized alteration, forgery or falsification of the content or appearance of this document is unlawful and offenders may be prosecuted to the fullest extent of the law. Unless otherwise stated the results shown in this test report refer only to the sample(s) tested and such sample(s) are retained for 90 days only."

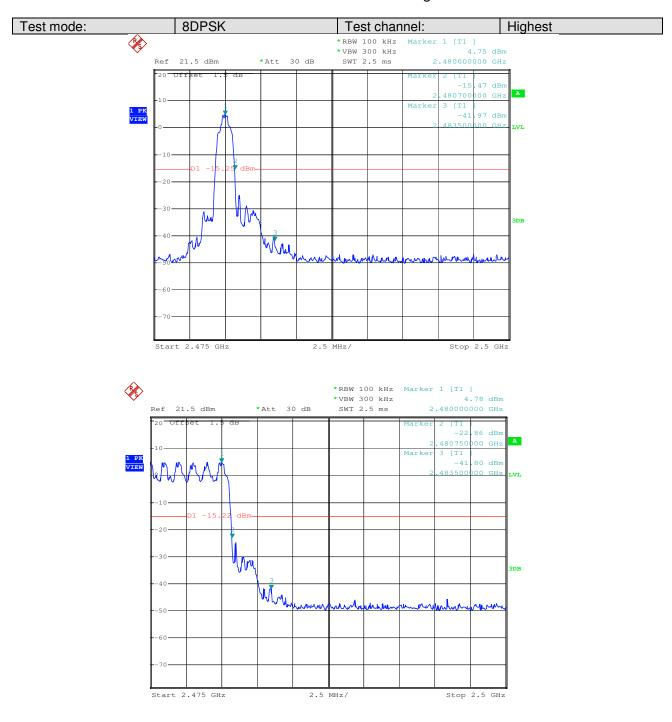


Report No.: SZEM110600168401 Page : 47 of 69





Report No.: SZEM110600168401 Page : 48 of 69



[&]quot;This document is issued by the Company subject to its General Conditions of Service printed overleaf, available on request or accessible at <u>www.sgs.com/terms and conditions.htm</u> and, for electronic format documents, subject to Terms and Conditions for Electronic Documents at <u>www.sgs.com/terms e-document.htm</u>. Attention is drawn to the limitation of liability, indemnification and jurisdiction issues defined therein. Any holder of this document is advised that information contained hereon reflects the Company's findings at the time of its intervention only and within the limits of Client's instructions, if any. The Company's sole responsibility is to its Client and this document does not exonerate parties to a transaction from exercising all their rights and obligations under the transaction documents. This document cannot be reproduced except in full, without prior written approval of the Company. Any unauthorized alteration, forgery or falsification of the content or appearance of this document is unlawful and offenders may be prosecuted to the fullest extent of the law. Unless otherwise stated the results shown in this test report refer only to the sample(s) tested and such sample(s) are retained for 90 days only."



Report No.: SZEM110600168401 Page : 49 of 69

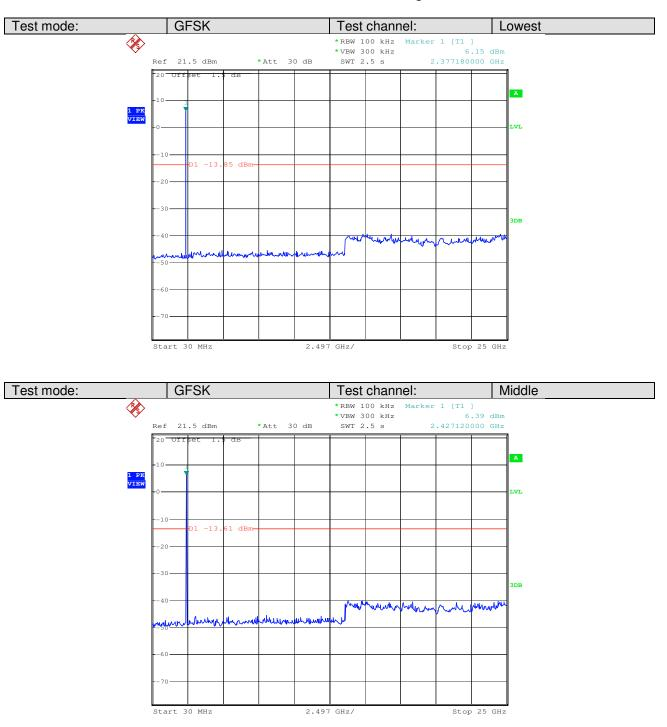
5.9 RF Antenna Conducted spurious emissions

Test Requirement:	FCC Part15 C Section 15.247 (d)						
Test Method:	ANSI C63.10:2009						
Limit:	In any 100 kHz bandwidth outside the frequency band in which the spread spectrum intentional radiator is operating, the radio frequency power that is produced by the intentional radiator shall be at least 20 dB below that in the 100 kHz bandwidth within the band that contains the highest level of the desired power, based on either an RF conducted or a radiated measurement.						
Test setup:	Spectrum Analyzer E.U.T Non-Conducted Table						
	Ground Reference Plane Remark: Offset the High-Frequency cable loss 1.5dB in the spectrum analyzer.						
Test Instruments:	Refer to section 4.8 for details						
Test results:	Pass						

[&]quot;This document is issued by the Company subject to its General Conditions of Service printed overleaf, available on request or accessible at <u>www.sgs.com/terms and conditions.htm</u> and, for electronic format documents, subject to Terms and Conditions for Electronic Documents at <u>www.sgs.com/terms e-document.htm</u>. Attention is drawn to the limitation of liability, indemnification and jurisdiction issues defined therein. Any holder of this document is advised that information contained hereon reflects the Company's findings at the time of its intervention only and within the limits of Client's instructions, if any. The Company's sole responsibility is to its Client and this document does not exonerate parties to a transaction from exercising all their rights and obligations under the transaction documents. This document cannot be reproduced except in full, without prior written approval of the Company. Any unauthorized alteration, forgery or falsification of the content or appearance of this document is unlawful and offenders may be prosecuted to the fullest extent of the law. Unless otherwise stated the results shown in this test report refer only to the sample(s) tested and such sample(s) are retained for 90 days only."

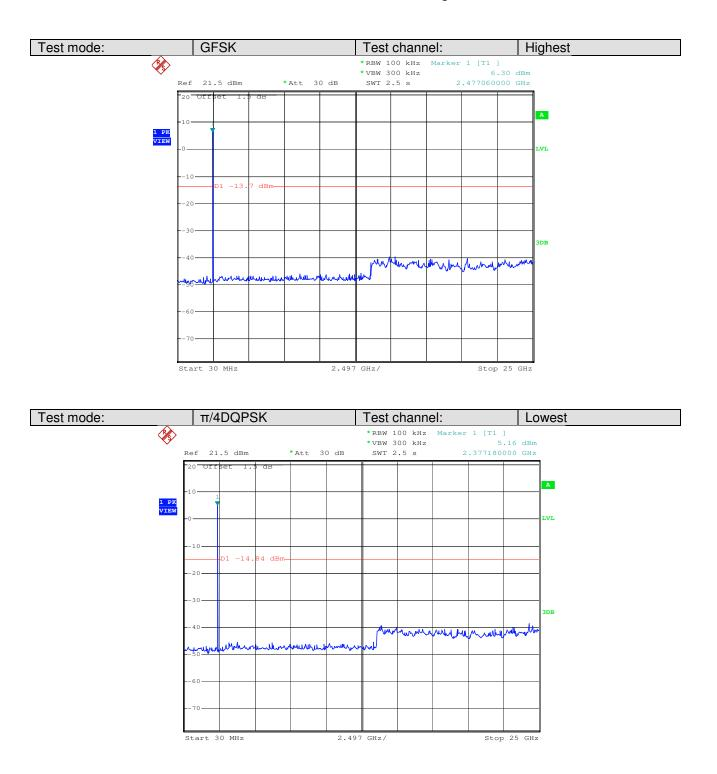


Report No.: SZEM110600168401 Page : 50 of 69



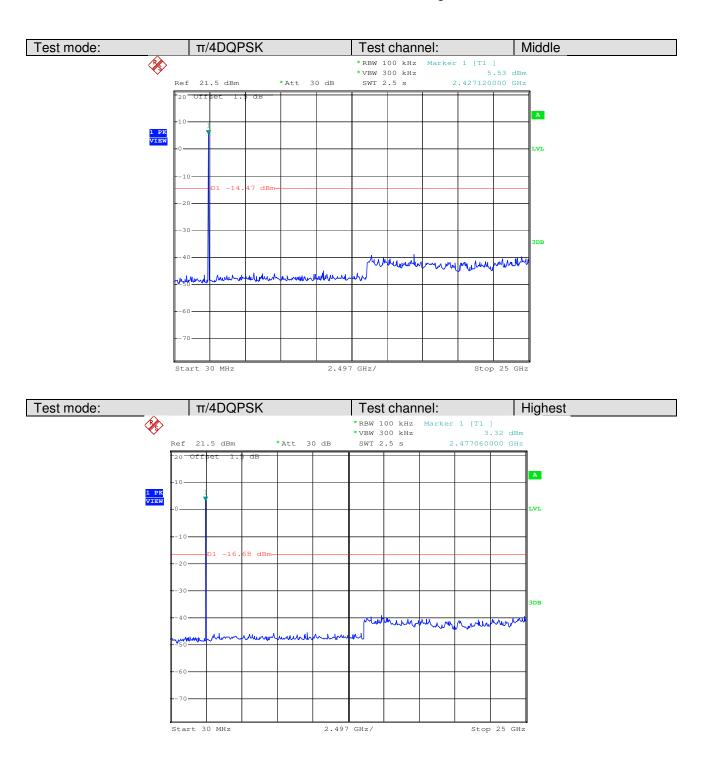


Report No.: SZEM110600168401 Page : 51 of 69



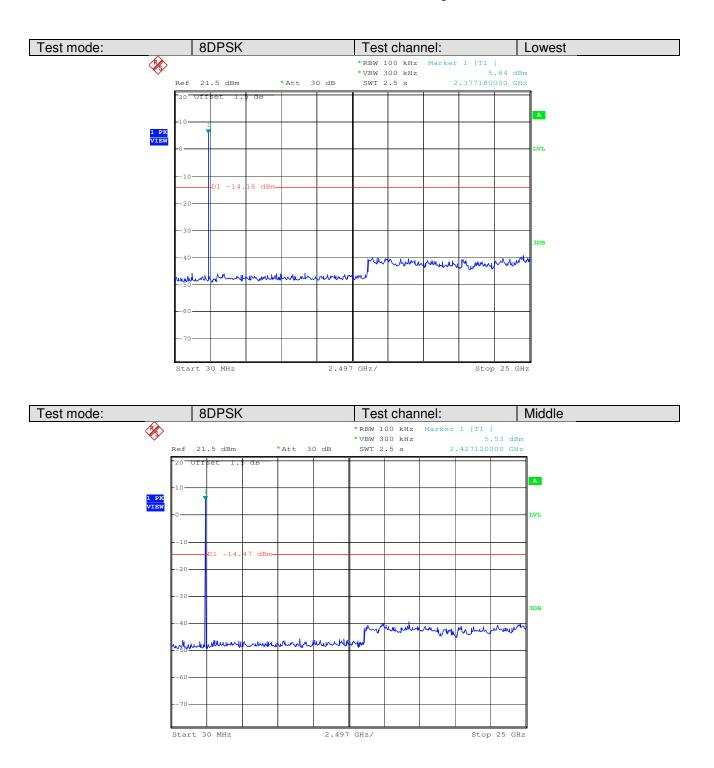


Report No.: SZEM110600168401 Page : 52 of 69



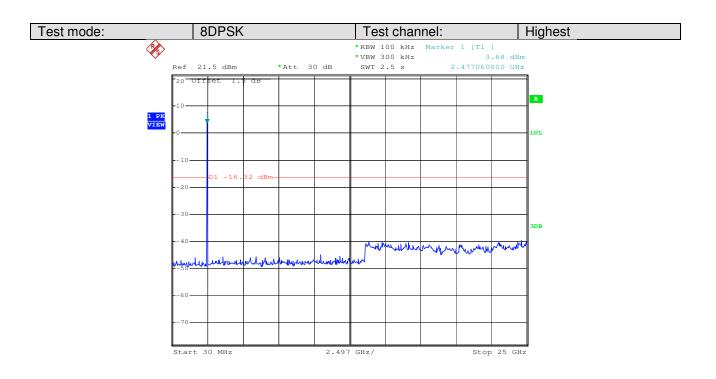


Report No.: SZEM110600168401 Page : 53 of 69





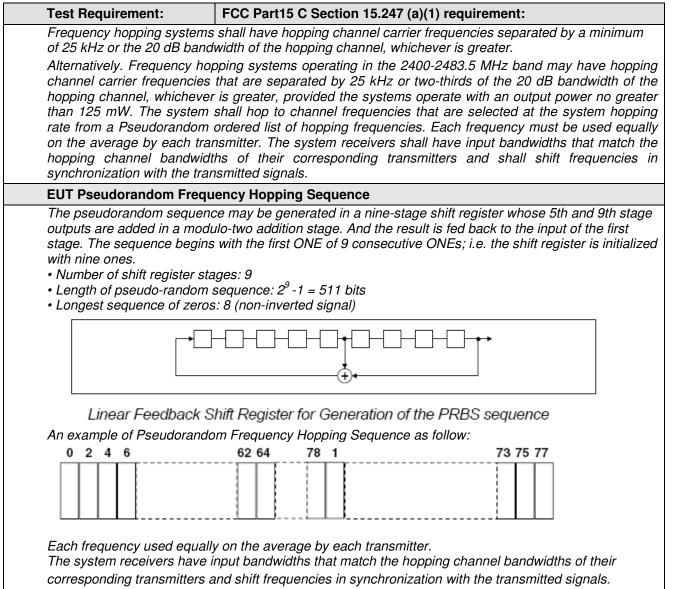
Report No.: SZEM110600168401 Page : 54 of 69





Report No.: SZEM110600168401 Page : 55 of 69

5.10 Pseudorandom Frequency Hopping Sequence



[&]quot;This document is issued by the Company subject to its General Conditions of Service printed overleaf, available on request or accessible at <u>www.sgs.com/terms and conditions.htm</u> and, for electronic format documents, subject to Terms and Conditions for Electronic Documents at <u>www.sgs.com/terms e-document.htm</u>. Attention is drawn to the limitation of liability, indemnification and jurisdiction issues defined therein. Any holder of this document is advised that information contained hereon reflects the Company's findings at the time of its intervention only and within the limits of Client's instructions, if any. The Company's sole responsibility is to its Client and this document does not exonerate parties to a transaction from exercising all their rights and obligations under the transaction documents. This document cannot be reproduced except in full, without prior written approval of the Company. Any unauthorized alteration, forgery or falsification of the content or appearance of this document is unlawful and offenders may be prosecuted to the fullest extent of the law. Unless otherwise stated the results shown in this test report refer only to the sample(s) tested and such sample(s) are retained for 90 days only."



Report No.: SZEM110600168401 Page : 56 of 69

5.11 Radiated Emission

Test Requirement:	FCC Part15 C Section 15.209 and 15.205								
Test Method:	ANSI C63.10: 2009								
Test Frequency Range:	30MHz to 25GHz								
Test site:	Measurement Distance: 3m (Semi-Anechoic Chamber)								
Receiver setup:									
	Frequency Detector		RBW	VBW	Remark				
	30MHz-1GHz	Quasi-peak	100KHz	300KHz	Quasi-peak Value				
	Above 1GHz Peak		1MHz	3MHz 10Hz	Peak Value				
Limit:	Peak 1MHz 10Hz Average Va								
Linnt.	Frequency Limit (dBuV/m @3m) Remark								
	30MHz-8	8MHz	40.0)	Quasi-peak Value				
	88MHz-21	6MHz	43.	5	Quasi-peak Value				
	216MHz-960MHz46.0Quasi-peak Value960MHz-1GHz54.0Quasi-peak Value4boya 1GHz54.0Average Value								
Test Procedure:	Above relif2 74.0 Peak Value a. The EUT was placed on the top of a rotating table 0.8 meters above								
	 the ground at a 3 meter semi-anechoic camber. The table was rotated 360 degrees to determine the position of the highest radiation. b. The EUT was set 3 meters away from the interference-receiving antenna, which was mounted on the top of a variable-height antenna tower. c. The antenna height is varied from one meter to four meters above the ground to determine the maximum value of the field strength. Both horizontal and vertical polarizations of the antenna are set to make the measurement. d. For each suspected emission, the EUT was arranged to its worst case and then the antenna was tuned to heights from 1 meter to 4 meters and the rotatable table was turned from 0 degrees to 360 degrees to find the maximum reading. e. The test-receiver system was set to Peak Detect Function and Specified Bandwidth with Maximum Hold Mode. f. If the emission level of the EUT in peak mode was 10dB lower than the limit specified, then testing could be stopped and the peak values of the EUT would be reported. Otherwise the emissions that did not have 10dB margin would be re-tested one by one using peak, quasipeak or average method as specified and then reported in a data sheet. 								
Test Instruments:	Refer to section	4.8 for details							



Report No.: SZEM110600168401 Page : 57 of 69

 1. Pre-scan the EUT in GFSK, m/4DQPSK and 8DPSK modes and fir out the worst case is GFSK mode. 2. Bluetooth mode, Bluetooth + Charge for Mobile mode. Pre-scan was performed on the EUT at above modes, and then found the worst case is Bluetooth + Charge for Mobile mode. Test results: Pass Below 1GHz 	Testanda	Non-hopping transmitting with modulation.
Test setup: Below 1GHz EUT Turm Ground Plane Above 1GHz EUT Horn Antenna Tower Horn Antenna	I est mode:	 Pre-scan the EUT in GFSK, π/4DQPSK and 8DPSK modes and find out the worst case is GFSK mode. Bluetooth mode, Bluetooth + Charge for Mobile mode. Pre-scan was performed on the EUT at above modes, and then found the worst case is Bluetooth + Charge for Mobile mode.
EUT Antenna Tower Ground Plane Above 1 GHz EUT Antenna Tower Horn Antenna Tower Horn Antenna Tower Horn Antenna	Test results:	Pass
Turn Table		Below 1GHz

Note:

The field strength is calculated by adding the Antenna Factor, Cable Factor & Preamplifier. The basic equation with a sample calculation is as follows:

Final Test Level =Receiver Reading + Antenna Factor + Cable Factor – Preamplifier Factor

[&]quot;This document is issued by the Company subject to its General Conditions of Service printed overleaf, available on request or accessible at <u>www.sgs.com/terms and conditions.htm</u> and, for electronic format documents, subject to Terms and Conditions for Electronic Documents at <u>www.sgs.com/terms e-document.htm</u>. Attention is drawn to the limitation of liability, indemnification and jurisdiction issues defined therein. Any holder of this document is advised that information contained hereon reflects the Company's findings at the time of its intervention only and within the limits of Client's instructions, if any. The Company's sole responsibility is to its Client and this document does not exonerate parties to a transaction from exercising all their rights and obligations under the transaction documents. This document cannot be reproduced except in full, without prior written approval of the Company. Any unauthorized alteration, forgery or falsification of the content or appearance of this document is unlawful and offenders may be prosecuted to the fullest extent of the law. Unless otherwise stated the results shown in this test report refer only to the sample(s) tested and such sample(s) are retained for 90 days only."



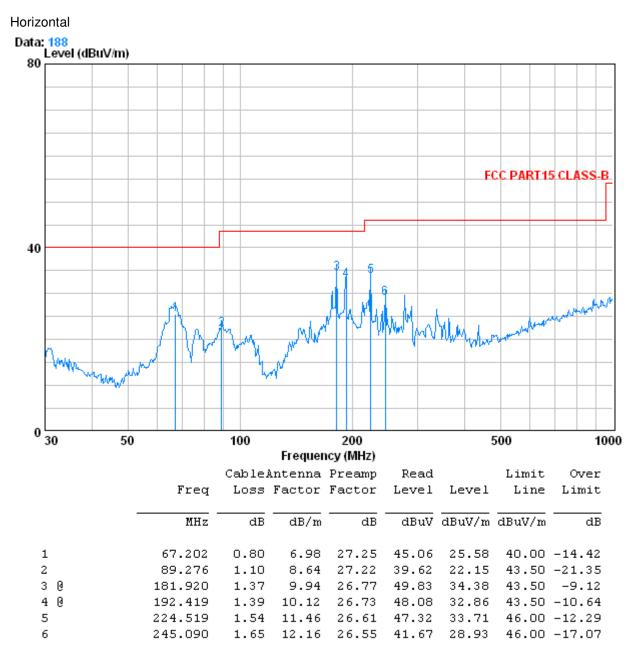
Report No.: SZEM110600168401 Page : 58 of 69

Bluetooth+Charge mode Vertical Data: 189 Level (dBuV/m) 80 FCC PART15 CLASS-B 40 *.*۸۸ 0 30 50 100 200 500 1000 Frequency (MHz) CableAntenna Preamp Read Limit Over Loss Factor Factor Level Freq Level Line Limit MHz dB dB/m dB dBuV dBuV/m dBuV/m dB 30.745 0.60 14.83 27.35 37.21 25.29 40.00 -14.71 1 2 53.882 0.80 7.97 27.28 45.61 27.10 40.00 -12.90 3 0 75.446 0.97 7.34 27.24 52.04 33.12 40.00 -6.88 147.404 4 1.31 8.76 26.92 44.28 27.44 43.50 -16.06 26.79 25.71 5 176.888 1.36 9.77 41.37 43.50 -17.79 12.04 26.56 22.30 6 241.676 1.63 35.19 46.00 -23.70

5.11.1 Radiated emission below 1GHz



Report No.: SZEM110600168401 Page : 59 of 69





Report No.: SZEM110600168401 Page : 60 of 69

Worse case r	node:	GFSK	Test	channel:	Lowest	Rema	ark:	Peak
Frequency (MHz)	Cable Loss (dB)	Antenna Factor (dB/m)	Preamp Factor (dB)	Read Level (dBuV)	Emission Level (dBuV/m)	Limit Line (dBuV/m)	Over Limit (dB)	Antenna polarization
2950.500	3.29	33.33	40.27	48.51	44.86	74.00	-29.14	Vertical
4372.250	4.41	34.83	41.30	49.79	47.73	74.00	-26.27	Vertical
4804.000	4.69	34.70	41.63	49.96	47.72	74.00	-26.28	Vertical
5970.250	5.12	35.64	40.94	50.30	50.12	74.00	-23.88	Vertical
7206.000	5.77	35.88	39.87	49.31	51.09	74.00	-22.91	Vertical
8731.500	6.17	36.39	38.55	47.81	51.82	74.00	-22.18	Vertical
2962.250	3.30	33.33	40.27	50.79	47.15	74.00	-26.85	Horizontal
4804.000	4.69	34.70	41.63	49.41	47.17	74.00	-26.83	Horizontal
5206.500	4.85	34.60	41.62	50.18	48.01	74.00	-25.99	Horizontal
6863.250	5.39	35.94	40.17	49.84	51.00	74.00	-23.00	Horizontal
7206.000	5.77	35.88	39.87	50.54	52.32	74.00	-21.68	Horizontal
8931.250	6.16	36.55	38.39	47.80	52.12	74.00	-21.88	Horizontal

5.11.2 Transmitter emission above 1GHz

Worse case	mode:	GFSK	Test	channel:	Middle	Rem	ark:	Peak
Frequency (MHz)	Cable Loss (dB)	Antenna Factor (dB/m)	Preamp Factor (dB)	Read Level (dBuV)	Emission Level (dBuV/m)	Limit Line (dBuV/m)	Over Limit (dB)	Antenna polarization
2962.250	3.30	33.33	40.27	50.63	46.99	74.00	-27.01	Vertical
4360.500	4.40	34.83	41.30	48.47	46.40	74.00	-27.60	Vertical
5782.250	5.05	35.34	41.10	49.92	49.21	74.00	-24.79	Vertical
7323.000	5.92	35.93	39.77	52.18	53.26	74.00	-20.74	Vertical
9824.250	5.98	37.53	37.61	46.06	51.96	74.00	-22.04	Vertical
11645.500	6.38	38.54	38.13	46.55	53.34	74.00	-20.66	Vertical
2962.250	3.30	33.33	40.27	50.45	46.81	74.00	-27.19	Horizontal
3949.250	4.11	33.74	41.00	49.26	46.11	74.00	-27.89	Horizontal
5359.250	4.90	34.75	41.48	50.22	48.39	74.00	-25.61	Horizontal
6005.500	5.13	35.70	40.92	50.90	50.81	74.00	-23.19	Horizontal
7323.000	5.92	35.93	39.77	51.09	53.17	74.00	-20.83	Horizontal
8414.250	6.19	36.17	38.83	48.97	52.50	74.00	-21.50	Horizontal

[&]quot;This document is issued by the Company subject to its General Conditions of Service printed overleaf, available on request or accessible at <u>www.sgs.com/terms and conditions.htm</u> and, for electronic format documents, subject to Terms and Conditions for Electronic Documents at <u>www.sgs.com/terms e-document.htm</u>. Attention is drawn to the limitation of liability, indemnification and jurisdiction issues defined therein. Any holder of this document is advised that information contained hereon reflects the Company's findings at the time of its intervention only and within the limits of Client's instructions, if any. The Company's sole responsibility is to its Client and this document does not exonerate parties to a transaction from exercising all their rights and obligations under the transaction documents. This document cannot be reproduced except in full, without prior written approval of the Company. Any unauthorized alteration, forgery or falsification of the content or appearance of this document is unlawful and offenders may be prosecuted to the fullest extent of the law. Unless otherwise stated the results shown in this test report refer only to the sample(s) tested and such sample(s) are retained for 90 days only."



Report No.: SZEM110600168401 Page : 61 of 69

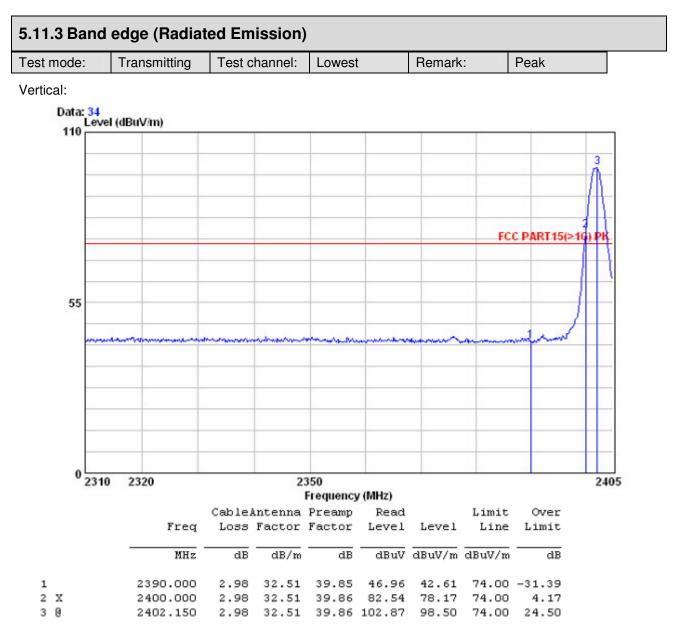
Worse case	mode:	GFSK	Test	t channel:	Highest	Rem	ıark:	Peak
Frequency (MHz)	Cable Loss (dB)	Antenna Factor (dB/m)	Preamp Factor (dB)	Read Level (dBuV)	Emission Level (dBuV/m)	Limit Line (dBuV/m)	Over Limit (dB)	Antenna polarization
4407.500	4.43	34.92	41.33	48.81	46.83	74.00	-27.17	Vertical
5547.250	4.97	34.96	41.32	50.20	48.81	74.00	-25.19	Vertical
6111.250	5.16	35.84	40.83	50.17	50.34	74.00	-23.66	Vertical
7440.000	6.04	35.98	39.67	51.54	53.89	74.00	-20.11	Vertical
9859.500	5.98	37.56	37.58	46.10	52.06	74.00	-21.94	Vertical
11175.500	6.26	38.46	37.94	46.54	53.32	74.00	-20.68	Vertical
2962.250	3.30	33.33	40.27	50.67	47.03	74.00	-26.97	Horizontal
4560.250	4.53	35.12	41.44	49.76	47.97	74.00	-26.03	Horizontal
6428.500	5.24	36.20	40.55	50.80	51.69	74.00	-22.31	Horizontal
7440.000	6.04	35.98	39.67	51.18	53.53	74.00	-20.47	Horizontal
8179.250	6.20	36.07	39.03	49.13	52.37	74.00	-21.63	Horizontal
10576.250	6.12	38.33	37.69	46.20	52.96	74.00	-21.04	Horizontal

- Remark: 1). The disturbance above 12GHz was very low (>20dB below the limit), and the above harmonics were the highest point could be found when testing, so only the above harmonics have been displayed.
 - 2). As shown in this section, for frequencies above 1GHz, the field strength limits are based on average limits. However, the peak field strength of any emission shall not exceed the maximum permitted average limits specified above by more than 20 dB under any condition of modulation. So, only the peak measurements were shown in the report.

[&]quot;This document is issued by the Company subject to its General Conditions of Service printed overleaf, available on request or accessible at <u>www.sgs.com/terms and conditions.htm</u> and, for electronic format documents, subject to Terms and Conditions for Electronic Documents at <u>www.sgs.com/terms e-document.htm</u>. Attention is drawn to the limitation of liability, indemnification and jurisdiction issues defined therein. Any holder of this document is advised that information contained hereon reflects the Company's findings at the time of its intervention only and within the limits of Client's instructions, if any. The Company's sole responsibility is to its Client and this document does not exonerate parties to a transaction from exercising all their rights and obligations under the transaction documents. This document cannot be reproduced except in full, without prior written approval of the Company. Any unauthorized alteration, forgery or falsification of the content or appearance of this document is unlawful and offenders may be prosecuted to the fullest extent of the law. Unless otherwise stated the results shown in this test report refer only to the sample(s) tested and such sample(s) are retained for 90 days only."

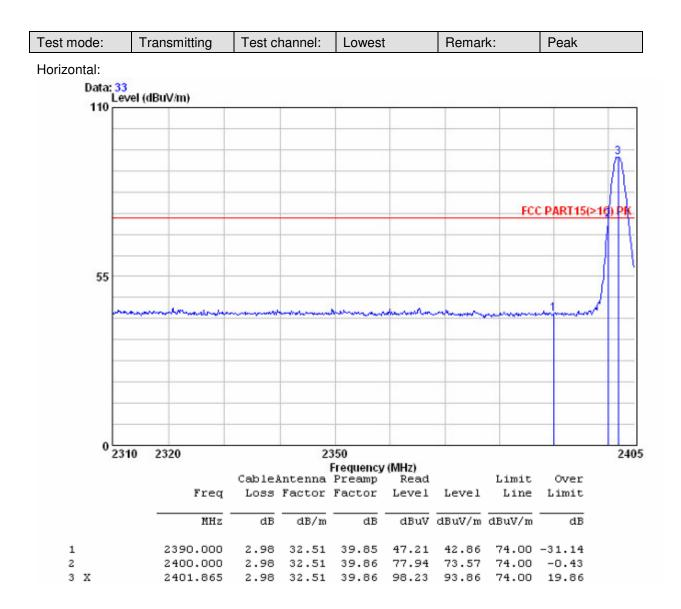


Report No.: SZEM110600168401 Page : 62 of 69





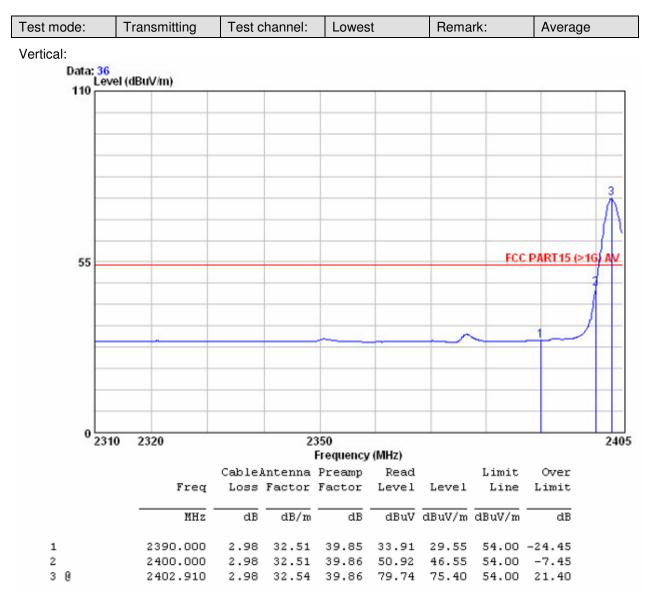
Report No.: SZEM110600168401 Page : 63 of 69



[&]quot;This document is issued by the Company subject to its General Conditions of Service printed overleaf, available on request or accessible at <u>www.sgs.com/terms and conditions.htm</u> and, for electronic format documents, subject to Terms and Conditions for Electronic Documents at <u>www.sgs.com/terms e-document.htm</u>. Attention is drawn to the limitation of liability, indemnification and jurisdiction issues defined therein. Any holder of this document is advised that information contained hereon reflects the Company's findings at the time of its intervention only and within the limits of Client's instructions, if any. The Company's sole responsibility is to its Client and this document does not exonerate parties to a transaction from exercising all their rights and obligations under the transaction documents. This document cannot be reproduced except in full, without prior written approval of the Company. Any unauthorized alteration, forgery or falsification of the content or appearance of this document is unlawful and offenders may be prosecuted to the fullest extent of the law. Unless otherwise stated the results shown in this test report refer only to the sample(s) tested and such sample(s) are retained for 90 days only."

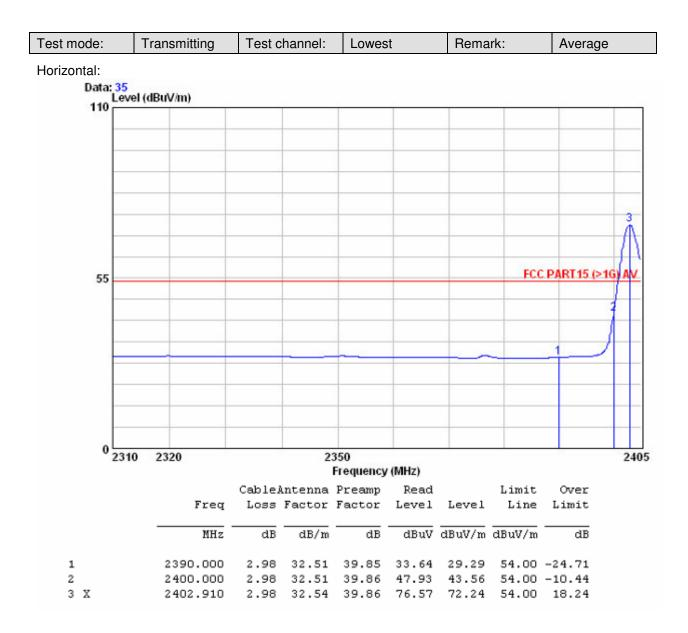


Report No.: SZEM110600168401 Page : 64 of 69



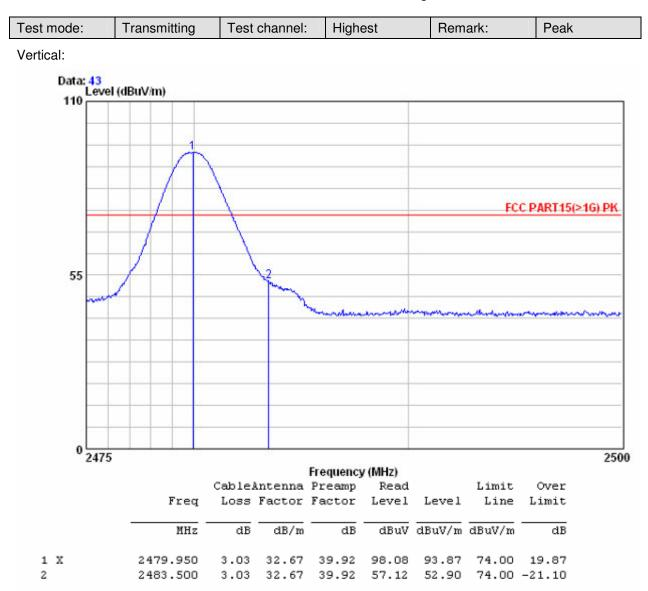


Report No.: SZEM110600168401 Page : 65 of 69



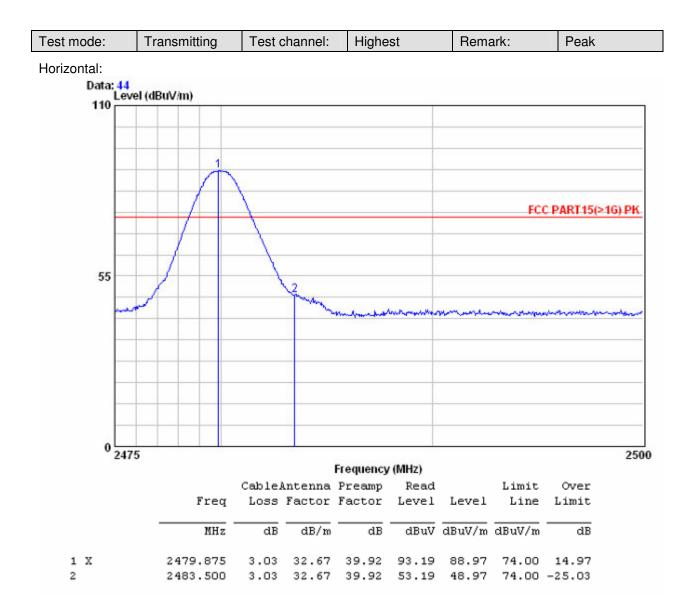


Report No.: SZEM110600168401 Page : 66 of 69





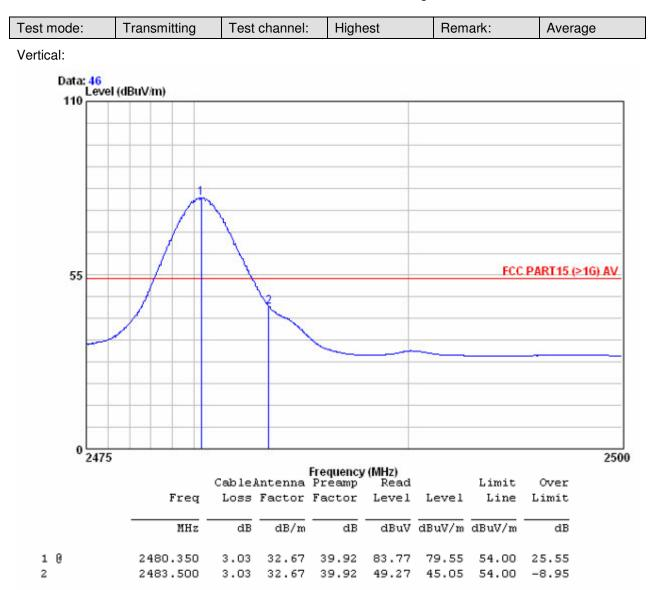
Report No.: SZEM110600168401 Page : 67 of 69



[&]quot;This document is issued by the Company subject to its General Conditions of Service printed overleaf, available on request or accessible at <u>www.sgs.com/terms and conditions.htm</u> and, for electronic format documents, subject to Terms and Conditions for Electronic Documents at <u>www.sgs.com/terms e-document.htm</u>. Attention is drawn to the limitation of liability, indemnification and jurisdiction issues defined therein. Any holder of this document is advised that information contained hereon reflects the Company's findings at the time of its intervention only and within the limits of Client's instructions, if any. The Company's sole responsibility is to its Client and this document does not exonerate parties to a transaction from exercising all their rights and obligations under the transaction documents. This document cannot be reproduced except in full, without prior written approval of the Company. Any unauthorized alteration, forgery or falsification of the content or appearance of this document is unlawful and offenders may be prosecuted to the fullest extent of the law. Unless otherwise stated the results shown in this test report refer only to the sample(s) tested and such sample(s) are retained for 90 days only."



Report No.: SZEM110600168401 Page : 68 of 69





Report No.: SZEM110600168401 Page : 69 of 69

