## **EUT** Internal Photos



Figure 13 General Appearance (White), Internal View

Figure 14 General Appearance (Black), Internal View







Figure 15 Internal View (Removed Cover)

Figure 16 Internal View (Removed Components)







Figure 17 (ROYAL NVIDIA MAIN B/D) PM Main Board, Front View

Figure 18 (ROYAL NVIDIA MAIN B/D) PM Main Board, Back View







Figure 19 (ROYAL MAIN B/D) GM Main Board, Front View

Figure 20 (ROYAL MAIN B/D) GM Main Board, Back View







Figure 21 WLAN SUB Board, Front View

Figure 22 WLAN SUB Board, Back View






Figure 23 WLAN Combo Card, Front View

Figure 24 WLAN Combo Card, Without Shield and Back View






Figure 25 Battery Pack (90Wh), Front View

Figure 26 Battery Pack (90Wh), Back View



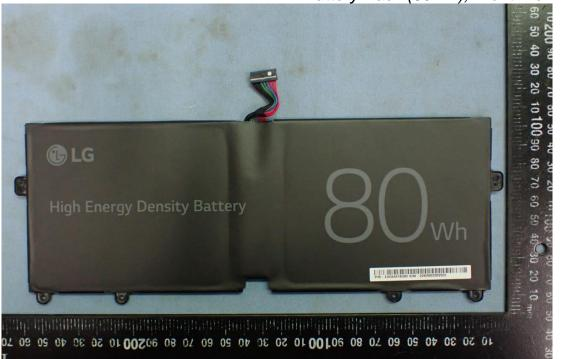


Figure 28 Battery Pack (80Wh), Back View




Figure 27 Battery Pack (80Wh), Front View

Figure 29 SSD, SK hynix, (2TB), Front View



Figure 30 SSD, SK hynix, (2TB), Back View



## Figure 31 SSD, SK hynix, (256GB), Front View



Figure 32 SSD, SK hynix, (256GB), Back View






Figure 33 SSD, Samsung, (2TB), Front View

Figure 34 SSD, Samsung, (2TB), Back View






Figure 36 SSD, Samsung, (256GB), Back View




Figure 35 SSD, Samsung, (256GB), Front View



Figure 37 (M/N: LP160WQ1) LCD Panel, Front View

Figure 38 (M/N: LP160WQ1) LCD Panel, Back & Label View





Figure 39 (M/N: LP160WQ2) LCD Panel, Front View

Figure 40 (M/N: LP160WQ2) LCD Panel, Back & Label View




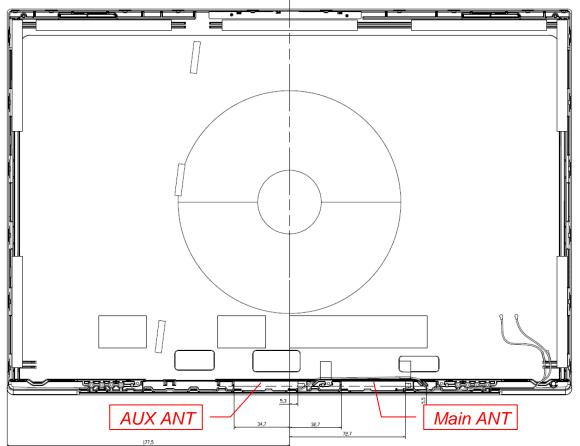


Figure 41 WA-P-LELE-04-009, WLAN Combo Antenna

Figure 42 WA-P-LELE-04-009, WLAN Combo Antenna Position






Figure 43 L1LRF008-CS-H, WLAN Combo Antenna

Figure 44 L1LRF008-CS-H, WLAN Combo Antenna Position

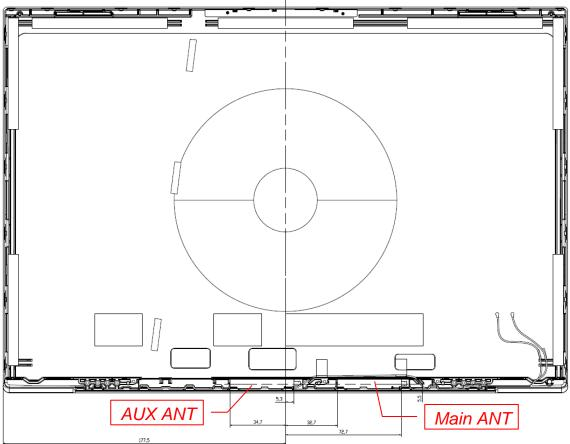




Figure 45 WA-P-LELE-04-009, WLAN Combo Antenna Position





Figure 47 100 Megabit Ethernet, LAN Gender View (White), Front View

Figure 48 100 Megabit Ethernet, LAN Gender View (White), Front View







Figure 49 Megabit Ethernet, LAN Gender (White), Front View

Figure 50 Megabit Ethernet, LAN Gender (White), Back View






Figure 52 Megabit Ethernet, LAN Gender View (Black), Front View




Figure 51

Megabit Ethernet, LAN Gender View (Black), Front View




Figure 53 (M/N: LP65WFC20P-NJ W) AC Adapter, Front and Side View

Figure 54 (M/N: LP65WFC20P-NJ W) AC Adapter, Back and Side View






Figure 56 USB C Cable

