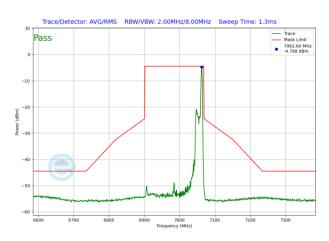
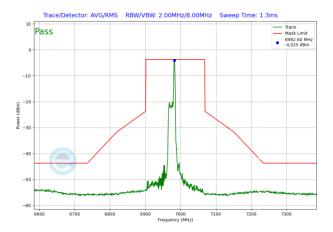


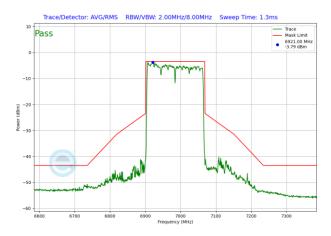
Plot 7-1369. LPI In-Band Emission Plot Antenna 5T (160MHz 802.11ax RU26 (UNII Band 8) – Ch. 207)



Plot 7-1371. LPI In-Band Emission Plot Antenna 5T (160MHz 802.11ax RU26 (UNII Band 8) – Ch. 207)



Plot 7-1370. LPI In-Band Emission Plot Antenna 5T (160MHz 802.11ax RU26 (UNII Band 8) – Ch. 207)

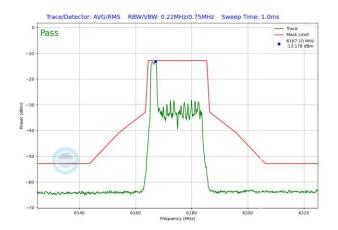


Plot 7-1372. LPI In-Band Emission Plot Antenna 5T (160MHz 802.11ax RU996x2 (UNII Band 8) – Ch. 207)

FCC ID: BCGA2995	element MEASUREMENT REPORT (CERTIFICATION)		Approved by: Technical Manager
Test Report S/N:	Test Dates:	EUT Type:	Dogo 204 of 602
1C2405200018-25-R1.BCG	5/20/2024 - 10/1/2024	Tablet Device	Page 381 of 693



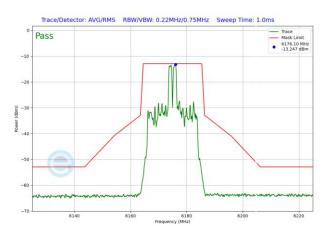
## 7.5.7 Antenna 3b LPI In-Band Emission Measurements



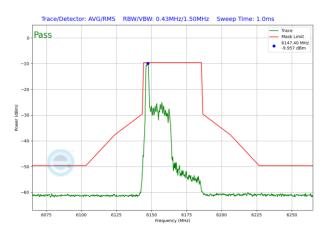
Plot 7-1373. LPI In-Band Emission Plot Antenna 3b (20MHz 802.11ax RU26 (UNII Band 5) – Ch. 45)



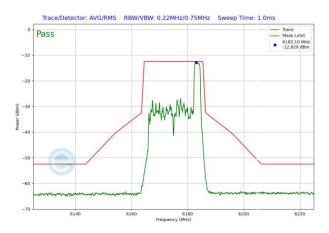
Plot 7-1376. LPI In-Band Emission Plot Antenna 3b (20MHz 802.11ax RU242 (UNII Band 5) – Ch. 45)

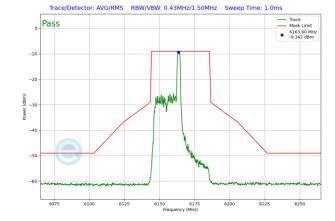


Plot 7-1374. LPI In-Band Emission Plot Antenna 3b (20MHz 802.11ax RU26 (UNII Band 5) – Ch. 45)



Plot 7-1377. LPI In-Band Emission Plot Antenna 3b (40MHz 802.11ax RU26 (UNII Band 5) – Ch. 43)

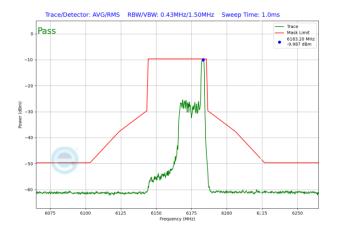




Plot 7-1375. LPI In-Band Emission Plot Antenna 3b (20MHz 802.11ax RU26 Plot 7-1378. LPI In-Band Emission Plot Antenna 3b (40MHz 802.11ax RU26 (UNII Band 5) – Ch. 45) (UNII Band 5) – Ch. 43)

FCC ID: BCGA2995	element MEASUREMENT REPORT (CERTIFICATION)		Approved by: Technical Manager
Test Report S/N:	Test Dates:	EUT Type:	Dags 202 of 602
1C2405200018-25-R1.BCG	5/20/2024 - 10/1/2024	Tablet Device	Page 382 of 693





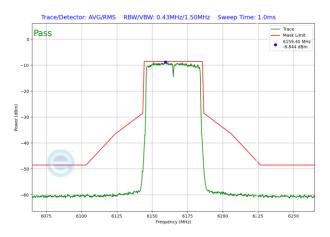
Trace/Detector: AVG/RMS RBW/VBW: 0.82MHz/3.00MHz Sweep Time: 1.0ms

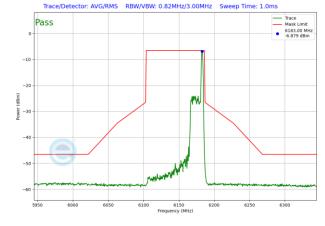
Trace
Mask Limit
6.143.80 MHz
-8.693 dBm

-10
-50
-50
-5050 6000 6050 6100 6150 6200 6250 6300

Plot 7-1379. LPI In-Band Emission Plot Antenna 3b (40MHz 802.11ax RU26 (UNII Band 5) – Ch. 43)

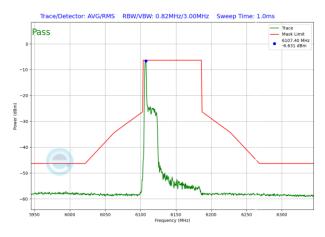
Plot 7-1382. LPI In-Band Emission Plot Antenna 3b (80MHz 802.11ax RU26 (UNII Band 5) – Ch. 39)

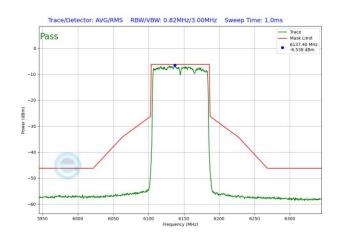




Plot 7-1380. LPI In-Band Emission Plot Antenna 3b (40MHz 802.11ax RU484 (UNII Band 5) – Ch. 43)

Plot 7-1383. LPI In-Band Emission Plot Antenna 3b (80MHz 802.11ax RU26 (UNII Band 5) – Ch. 39)



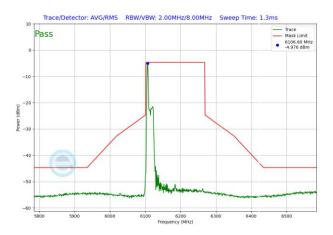


Plot 7-1381. LPI In-Band Emission Plot Antenna 3b (80MHz 802.11ax RU26 (UNII Band 5) – Ch. 39)

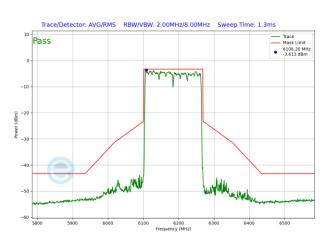
Plot 7-1384. LPI In-Band Emission Plot Antenna 3b (80MHz 802.11ax RU996 (UNII Band 5) – Ch. 39)

FCC ID: BCGA2995	element MEASUREMENT REPORT (CERTIFICATION)		Approved by: Technical Manager
Test Report S/N:	Test Dates:	EUT Type:	Dogg 202 of 602
1C2405200018-25-R1.BCG	5/20/2024 - 10/1/2024	Tablet Device	Page 383 of 693

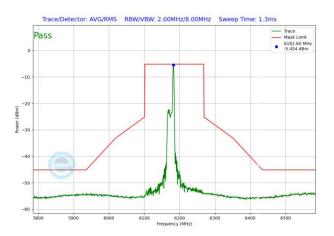




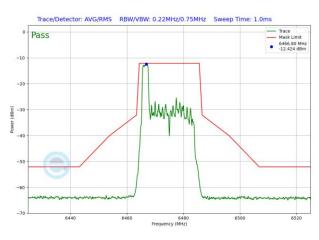
Plot 7-1385. LPI In-Band Emission Plot Antenna 3b (160MHz 802.11ax RU26 (UNII Band 5) – Ch. 47)



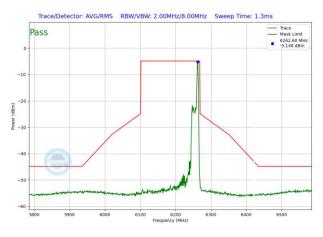
Plot 7-1388. LPI In-Band Emission Plot Antenna 3b (160MHz 802.11ax RU996x2 (UNII Band 5) – Ch. 47)



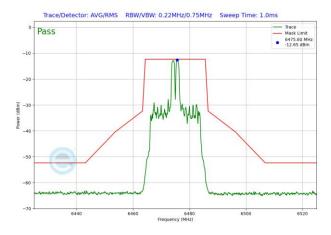
Plot 7-1386. LPI In-Band Emission Plot Antenna 3b (160MHz 802.11ax RU26 (UNII Band 5) – Ch. 47)



Plot 7-1389. LPI In-Band Emission Plot Antenna 3b (20MHz 802.11ax RU26 (UNII Band 6) – Ch. 105)



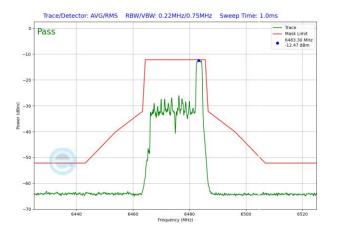
Plot 7-1387. LPI In-Band Emission Plot Antenna 3b (160MHz 802.11ax RU26 (UNII Band 5) - Ch. 47)



Plot 7-1390. LPI In-Band Emission Plot Antenna 3b (20MHz 802.11ax RU26 (UNII Band 6) – Ch. 105)

FCC ID: BCGA2995	element MEASUREMENT REPORT (CERTIFICATION)		Approved by: Technical Manager
Test Report S/N:	Test Dates:	EUT Type:	Dags 204 of 602
1C2405200018-25-R1.BCG	5/20/2024 - 10/1/2024	Tablet Device	Page 384 of 693





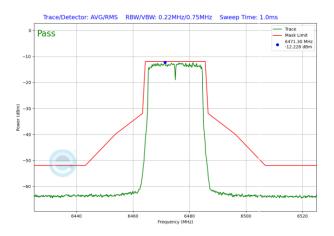
Trace/Detector: AVG/RMS RBW/VBW: 0.43MHz/1.50MHz Sweep Time: 1.0ms

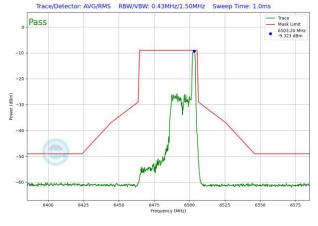
Trace

Trac

Plot 7-1391. LPI In-Band Emission Plot Antenna 3b (20MHz 802.11ax RU26 (UNII Band 6) – Ch. 105)

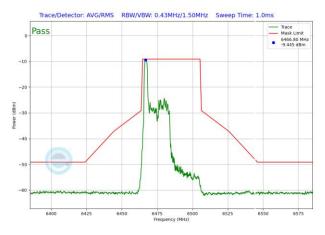
Plot 7-1394. LPI In-Band Emission Plot Antenna 3b (40MHz 802.11ax RU26 (UNII Band 6) – Ch. 107)

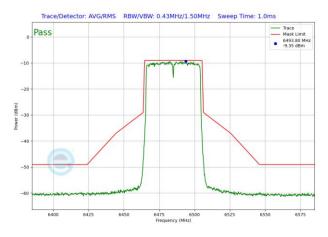




Plot 7-1392. LPI In-Band Emission Plot Antenna 3b (20MHz 802.11ax RU242 (UNII Band 6) – Ch. 105)

Plot 7-1395. LPI In-Band Emission Plot Antenna 3b (40MHz 802.11ax RU26 (UNII Band 6) – Ch. 107)



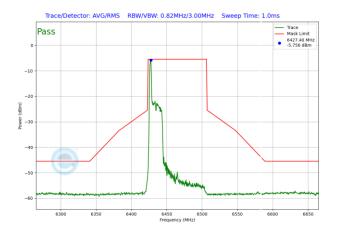


Plot 7-1393. LPI In-Band Emission Plot Antenna 3b (40MHz 802.11ax RU26 (UNII Band 6) – Ch. 107)

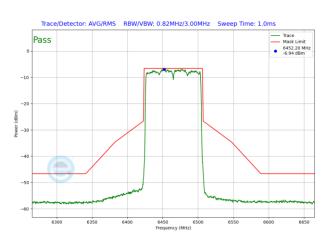
Plot 7-1396. LPI In-Band Emission Plot Antenna 3b (40MHz 802.11ax RU484 (UNII Band 6) – Ch. 107)

FCC ID: BCGA2995	element MEASUREMENT REPORT (CERTIFICATION)		Approved by: Technical Manager
Test Report S/N:	Test Dates:	EUT Type:	Dogg 205 of 602
1C2405200018-25-R1.BCG	5/20/2024 - 10/1/2024	Tablet Device	Page 385 of 693

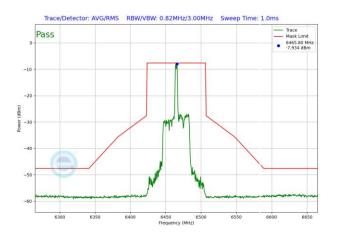




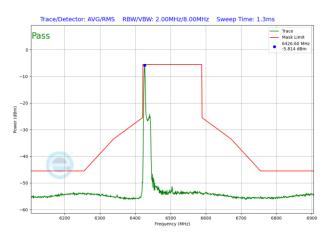
Plot 7-1397. LPI In-Band Emission Plot Antenna 3b (80MHz 802.11ax RU26 (UNII Band 6) – Ch. 103)



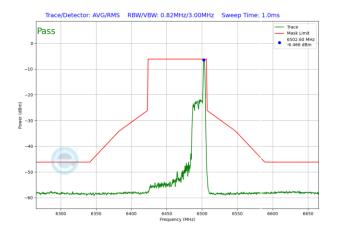
Plot 7-1400. LPI In-Band Emission Plot Antenna 3b (80MHz 802.11ax RU996 (UNII Band 6) – Ch. 103)



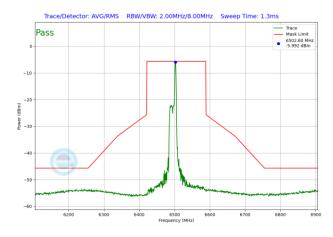
Plot 7-1398. LPI In-Band Emission Plot Antenna 3b (80MHz 802.11ax RU26 (UNII Band 6) – Ch. 103)



Plot 7-1401. LPI In-Band Emission Plot Antenna 3b (160MHz 802.11ax RU26 (UNII Band 6) - Ch. 111)



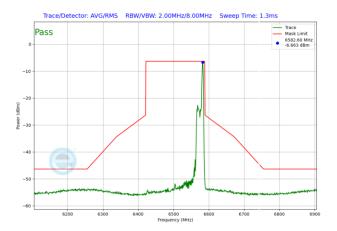
Plot 7-1399. LPI In-Band Emission Plot Antenna 3b (80MHz 802.11ax RU26 (UNII Band 6) – Ch. 103)



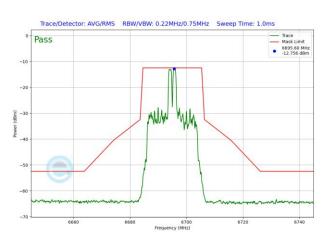
Plot 7-1402. LPI In-Band Emission Plot Antenna 3b (160MHz 802.11ax RU26 (UNII Band 6) – Ch. 111)

FCC ID: BCGA2995	element MEASUREMENT REPORT (CERTIFICATION)		Approved by: Technical Manager
Test Report S/N:	Test Dates:	EUT Type:	Page 386 of 693
1C2405200018-25-R1.BCG	5/20/2024 - 10/1/2024	Tablet Device	Fage 366 01 693

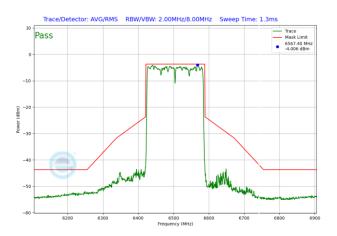




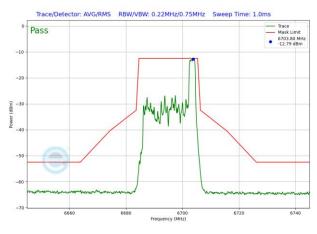
Plot 7-1403. LPI In-Band Emission Plot Antenna 3b (160MHz 802.11ax RU26 (UNII Band 6) – Ch. 111)



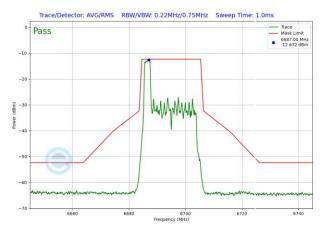
Plot 7-1406. LPI In-Band Emission Plot Antenna 3b (20MHz 802.11ax RU26 (UNII Band 7) – Ch. 149)



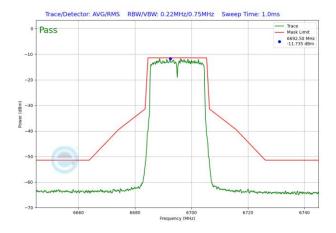
Plot 7-1404. LPI In-Band Emission Plot Antenna 3b (160MHz 802.11ax RU996x2 (UNII Band 6) - Ch. 111)



Plot 7-1407. LPI In-Band Emission Plot Antenna 3b (20MHz 802.11ax RU26 (UNII Band 7) – Ch. 149)



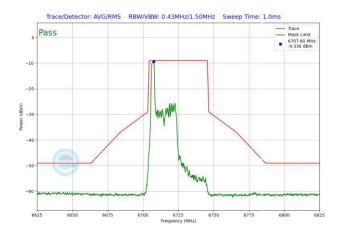
Plot 7-1405. LPI In-Band Emission Plot Antenna 3b (20MHz 802.11ax RU26 (UNII Band 7) – Ch. 149)



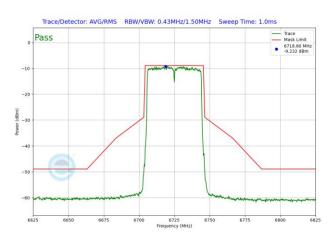
Plot 7-1408. LPI In-Band Emission Plot Antenna 3b (20MHz 802.11ax RU242 (UNII Band 7) – Ch. 149)

FCC ID: BCGA2995	element MEASUREMENT REPORT (CERTIFICATION)		Approved by: Technical Manager
Test Report S/N:	Test Dates:	EUT Type:	Dogg 207 of 602
1C2405200018-25-R1.BCG	5/20/2024 - 10/1/2024	Tablet Device	Page 387 of 693

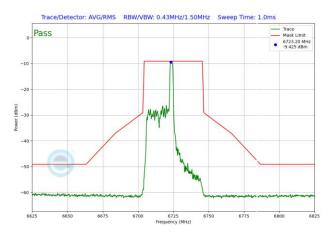




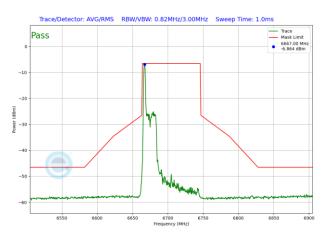
Plot 7-1409. LPI In-Band Emission Plot Antenna 3b (40MHz 802.11ax RU26 (UNII Band 7) – Ch. 155)



Plot 7-1412. LPI In-Band Emission Plot Antenna 3b (40MHz 802.11ax RU484 (UNII Band 7) – Ch. 155)

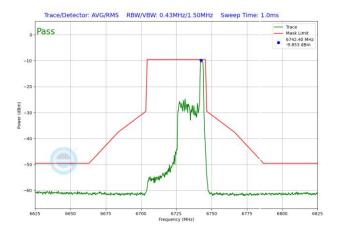


Plot 7-1410. LPI In-Band Emission Plot Antenna 3b (40MHz 802.11ax RU26 (UNII Band 7) – Ch. 155)



Plot 7-1413. LPI In-Band Emission Plot Antenna 3b (80MHz 802.11ax RU26 (UNII Band 7) – Ch. 151)

Trace/Detector: AVG/RMS RBW/VBW: 0.82MHz/3.00MHz Sweep Time: 1.0ms



Plot 7-1414. LPI In-Band Emission Plot Antenna 3b (80MHz 802.11ax RU26

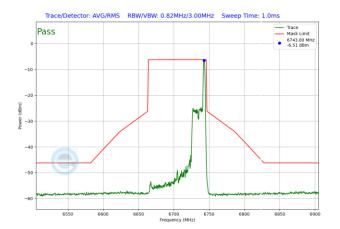
Plot 7-1411. LPI In-Band Emission Plot Antenna 3b (40MHz 802.11ax RU26 (UNII Band 7) – Ch. 155)

Plot 7-1414. LPI In-Band Emission Plot Antenna 3b (80MHz 802.11ax RU26 (UNII Band 7) – Ch. 151)

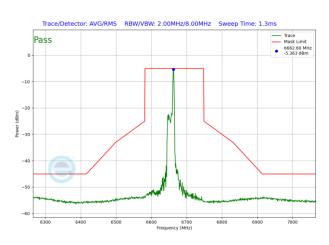
FCC ID: BCGA2995	element MEASUREMENT REPORT (CERTIFICATION)		Approved by: Technical Manager
Test Report S/N:	Test Dates:	EUT Type:	Dags 200 of 602
1C2405200018-25-R1.BCG	5/20/2024 - 10/1/2024	Tablet Device	Page 388 of 693

Pass

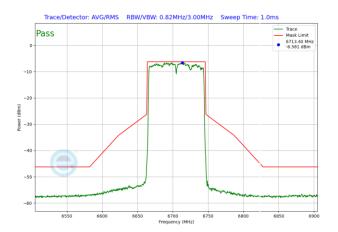




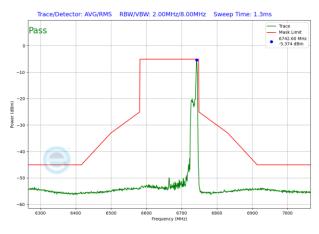
Plot 7-1415. LPI In-Band Emission Plot Antenna 3b (80MHz 802.11ax RU26 (UNII Band 7) – Ch. 151)



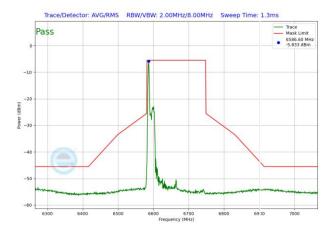
Plot 7-1418. LPI In-Band Emission Plot Antenna 3b (160MHz 802.11ax RU26 (UNII Band 7) – Ch. 143)



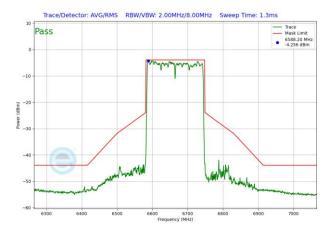
Plot 7-1416. LPI In-Band Emission Plot Antenna 3b (80MHz 802.11ax RU996 (UNII Band 7) – Ch. 151)



Plot 7-1419. LPI In-Band Emission Plot Antenna 3b (160MHz 802.11ax RU26 (UNII Band 7) – Ch. 143)



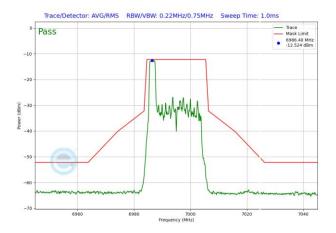
Plot 7-1417. LPI In-Band Emission Plot Antenna 3b (160MHz 802.11ax RU26 (UNII Band 7) – Ch. 143)



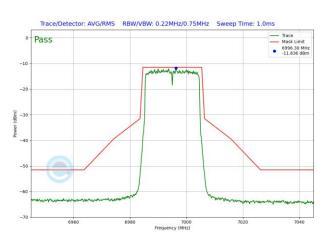
Plot 7-1420. LPI In-Band Emission Plot Antenna 3b (160MHz 802.11ax RU996x2 (UNII Band 7) – Ch. 143)

FCC ID: BCGA2995	element MEASUREMENT REPORT (CERTIFICATION)		Approved by: Technical Manager
Test Report S/N:	Test Dates:	EUT Type:	Dogg 200 of 602
1C2405200018-25-R1.BCG	5/20/2024 - 10/1/2024	Tablet Device	Page 389 of 693

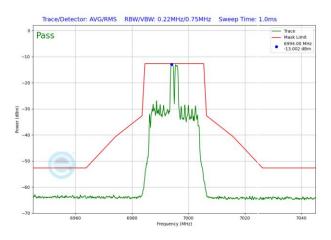




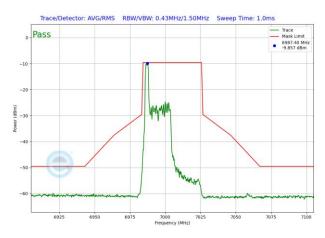
Plot 7-1421. LPI In-Band Emission Plot Antenna 3b (20MHz 802.11ax RU26 (UNII Band 8) – Ch. 209)



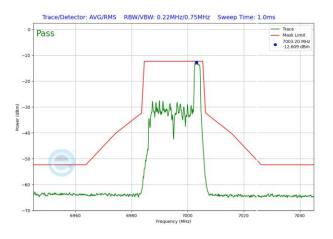
Plot 7-1424. LPI In-Band Emission Plot Antenna 3b (20MHz 802.11ax RU242 (UNII Band 8) – Ch. 209)



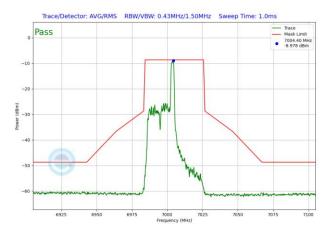
Plot 7-1422. LPI In-Band Emission Plot Antenna 3b (20MHz 802.11ax RU26 (UNII Band 8) - Ch. 209)



Plot 7-1425. LPI In-Band Emission Plot Antenna 3b (40MHz 802.11ax RU26 (UNII Band 8) - Ch. 211)



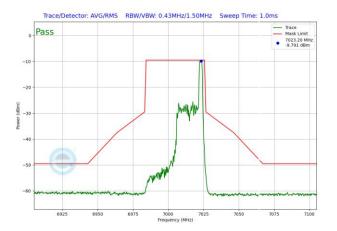
(UNII Band 8) - Ch. 209)



Plot 7-1423. LPI In-Band Emission Plot Antenna 3b (20MHz 802.11ax RU26 Plot 7-1426. LPI In-Band Emission Plot Antenna 3b (40MHz 802.11ax RU26 (UNII Band 8) - Ch. 211)

FCC ID: BCGA2995	element MEASUREMENT REPORT (CERTIFICATION)		Approved by: Technical Manager
Test Report S/N:	Test Dates:	EUT Type:	Dags 200 of 602
1C2405200018-25-R1.BCG	5/20/2024 - 10/1/2024	Tablet Device	Page 390 of 693





Trace/Detector: AVG/RMS RBW/VBW: 0.82MHz/3.00MHz Sweep Time: 1.0ms

Pass

Pass

-10

-20

-40

-50

-6750

-6600

-6650

-6650

-6650

-6650

-7000

-7050

-7050

-7050

-7050

-7050

-7050

-7050

-7050

-7050

-7050

-7050

-7050

-7050

-7050

-7050

-7050

-7050

-7050

-7050

-7050

-7050

-7050

-7050

-7050

-7050

-7050

-7050

-7050

-7050

-7050

-7050

-7050

-7050

-7050

-7050

-7050

-7050

-7050

-7050

-7050

-7050

-7050

-7050

-7050

-7050

-7050

-7050

-7050

-7050

-7050

-7050

-7050

-7050

-7050

-7050

-7050

-7050

-7050

-7050

-7050

-7050

-7050

-7050

-7050

-7050

-7050

-7050

-7050

-7050

-7050

-7050

-7050

-7050

-7050

-7050

-7050

-7050

-7050

-7050

-7050

-7050

-7050

-7050

-7050

-7050

-7050

-7050

-7050

-7050

-7050

-7050

-7050

-7050

-7050

-7050

-7050

-7050

-7050

-7050

-7050

-7050

-7050

-7050

-7050

-7050

-7050

-7050

-7050

-7050

-7050

-7050

-7050

-7050

-7050

-7050

-7050

-7050

-7050

-7050

-7050

-7050

-7050

-7050

-7050

-7050

-7050

-7050

-7050

-7050

-7050

-7050

-7050

-7050

-7050

-7050

-7050

-7050

-7050

-7050

-7050

-7050

-7050

-7050

-7050

-7050

-7050

-7050

-7050

-7050

-7050

-7050

-7050

-7050

-7050

-7050

-7050

-7050

-7050

-7050

-7050

-7050

-7050

-7050

-7050

-7050

-7050

-7050

-7050

-7050

-7050

-7050

-7050

-7050

-7050

-7050

-7050

-7050

-7050

-7050

-7050

-7050

-7050

-7050

-7050

-7050

-7050

-7050

-7050

-7050

-7050

-7050

-7050

-7050

-7050

-7050

-7050

-7050

-7050

-7050

-7050

-7050

-7050

-7050

-7050

-7050

-7050

-7050

-7050

-7050

-7050

-7050

-7050

-7050

-7050

-7050

-7050

-7050

-7050

-7050

-7050

-7050

-7050

-7050

-7050

-7050

-7050

-7050

-7050

-7050

-7050

-7050

-7050

-7050

-7050

-7050

-7050

-7050

-7050

-7050

-7050

-7050

-7050

-7050

-7050

-7050

-7050

-7050

-7050

-7050

-7050

-7050

-7050

-7050

-7050

-7050

-7050

-7050

-7050

-7050

-7050

-7050

-7050

-7050

-7050

-7050

-7050

-7050

-7050

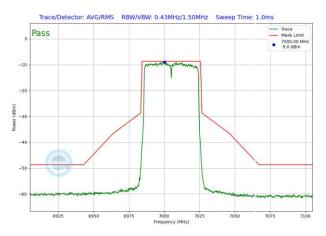
-7050

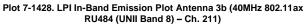
-7050

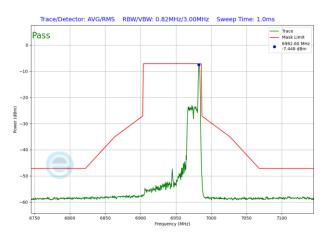
-7050

Plot 7-1427. LPI In-Band Emission Plot Antenna 3b (40MHz 802.11ax RU26 (UNII Band 8) – Ch. 211)

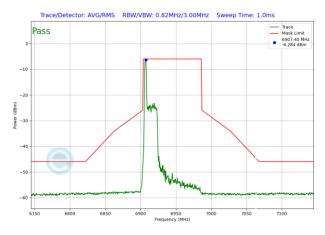
Plot 7-1430. LPI In-Band Emission Plot Antenna 3b (80MHz 802.11ax RU26 (UNII Band 8) – Ch. 199)



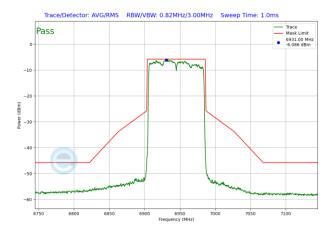




Plot 7-1431. LPI In-Band Emission Plot Antenna 3b (80MHz 802.11ax RU26 (UNII Band 8) – Ch. 199)



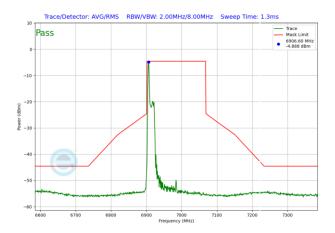
Plot 7-1429. LPI In-Band Emission Plot Antenna 3b (80MHz 802.11ax RU26 (UNII Band 8) – Ch. 199)



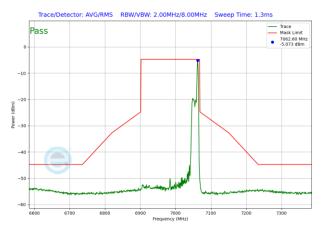
Plot 7-1432. LPI In-Band Emission Plot Antenna 3b (80MHz 802.11ax RU996 (UNII Band 8) – Ch. 199)

FCC ID: BCGA2995	element MEASUREMENT REPORT (CERTIFICATION)		Approved by: Technical Manager
Test Report S/N:	Test Dates:	EUT Type:	Dags 204 of 602
1C2405200018-25-R1.BCG	5/20/2024 - 10/1/2024	Tablet Device	Page 391 of 693

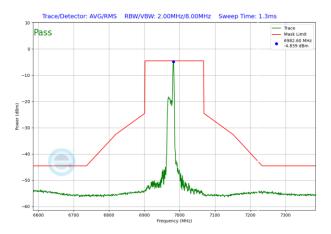




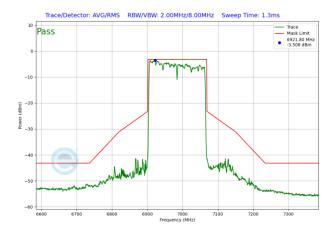
Plot 7-1433. LPI In-Band Emission Plot Antenna 3b (160MHz 802.11ax RU26 (UNII Band 8) – Ch. 207)



Plot 7-1435. LPI In-Band Emission Plot Antenna 3b (160MHz 802.11ax RU26 (UNII Band 8) – Ch. 207)



Plot 7-1434. LPI In-Band Emission Plot Antenna 3b (160MHz 802.11ax RU26 (UNII Band 8) – Ch. 207)

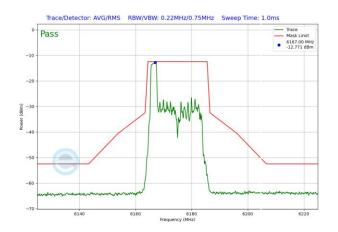


Plot 7-1436. LPI In-Band Emission Plot Antenna 3b (160MHz 802.11ax RU996x2 (UNII Band 8) – Ch. 207)

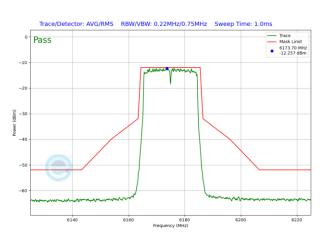
FCC ID: BCGA2995	element MEASUREMENT REPORT (CERTIFICATION)		Approved by: Technical Manager
Test Report S/N:	Test Dates:	EUT Type:	Dogg 202 of 602
1C2405200018-25-R1.BCG	5/20/2024 - 10/1/2024	Tablet Device	Page 392 of 693



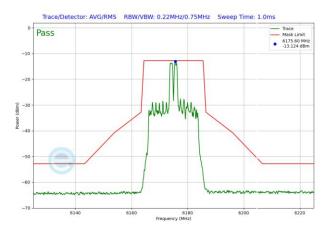
## 7.5.8 Antenna 1b LPI In-Band Emission Measurements



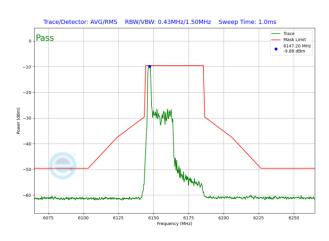
Plot 7-1437. LPI In-Band Emission Plot Antenna 1b (20MHz 802.11ax RU26 (UNII Band 5) – Ch. 45)



Plot 7-1440. LPI In-Band Emission Plot Antenna 1b (20MHz 802.11ax RU242 (UNII Band 5) – Ch. 45)

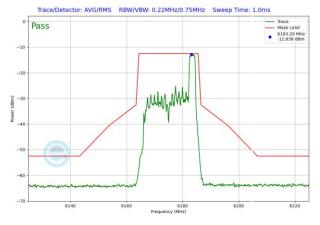


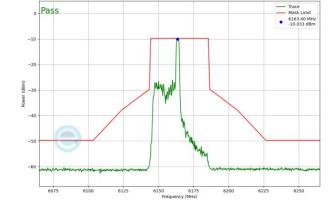
Plot 7-1438. LPI In-Band Emission Plot Antenna 1b (20MHz 802.11ax RU26 (UNII Band 5) – Ch. 45)



Plot 7-1441. LPI In-Band Emission Plot Antenna 1b (40MHz 802.11ax RU26 (UNII Band 5) – Ch. 43)

Trace/Detector: AVG/RMS RBW/VBW: 0.43MHz/1.50MHz Sweep Time: 1.0ms

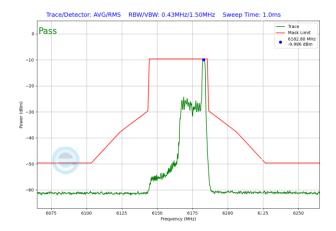




Plot 7-1439. LPI In-Band Emission Plot Antenna 1b (20MHz 802.11ax RU26 Plot 7-1442. LPI In-Band Emission Plot Antenna 1b (40MHz 802.11ax RU26 (UNII Band 5) – Ch. 45) (UNII Band 5) – Ch. 43)

FCC ID: BCGA2995	element MEASUREMENT REPORT (CERTIFICATION)		Approved by: Technical Manager
Test Report S/N:	Test Dates: EUT Type:		Dogg 202 of 602
1C2405200018-25-R1.BCG	5/20/2024 - 10/1/2024	Tablet Device	Page 393 of 693





Trace/Detector: AVG/RMS RBW/VBW: 0.82MHz/3.00MHz Sweep Time: 1.0ms

Pass

Pass

-10

-20

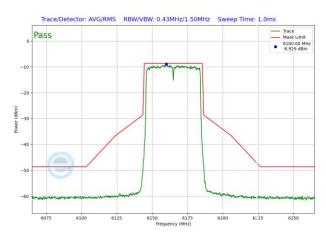
-40

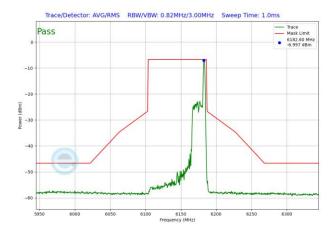
-5950 6000 6050 6100 6150 6200 6250 6300

Frequency (MHz)

Plot 7-1443. LPI In-Band Emission Plot Antenna 1b (40MHz 802.11ax RU26 (UNII Band 5) – Ch. 43)

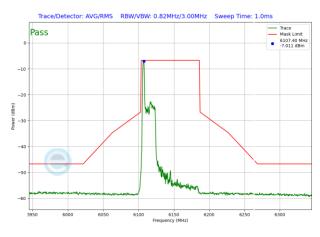
Plot 7-1446. LPI In-Band Emission Plot Antenna 1b (80MHz 802.11ax RU26 (UNII Band 5) – Ch. 39)

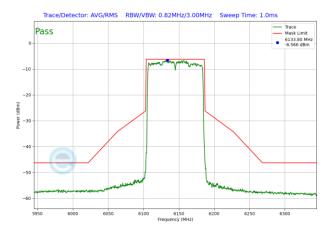




Plot 7-1444. LPI In-Band Emission Plot Antenna 1b (40MHz 802.11ax RU484 (UNII Band 5) – Ch. 43)

Plot 7-1447. LPI In-Band Emission Plot Antenna 1b (80MHz 802.11ax RU26 (UNII Band 5) – Ch. 39)



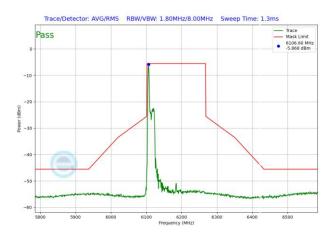


Plot 7-1445. LPI In-Band Emission Plot Antenna 1b (80MHz 802.11ax RU26 (UNII Band 5) – Ch. 39)

Plot 7-1448. LPI In-Band Emission Plot Antenna 1b (80MHz 802.11ax RU996 (UNII Band 5) – Ch. 39)

FCC ID: BCGA2995	element MEASUREMENT REPORT (CERTIFICATION)		Approved by: Technical Manager
Test Report S/N:	Test Dates:	EUT Type:	Dags 204 of 602
1C2405200018-25-R1.BCG	5/20/2024 - 10/1/2024	Tablet Device	Page 394 of 693

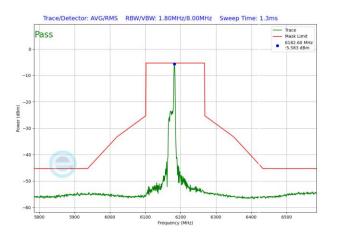




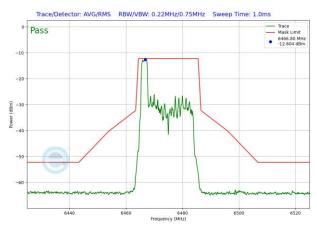
Plot 7-1449. LPI In-Band Emission Plot Antenna 1b (160MHz 802.11ax RU26 (UNII Band 5) – Ch. 47)



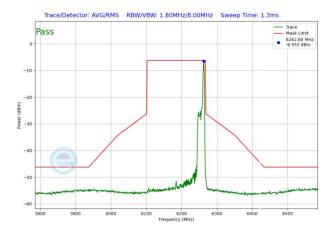
Plot 7-1452. LPI In-Band Emission Plot Antenna 1b (160MHz 802.11ax RU996x2 (UNII Band 5) – Ch. 47)



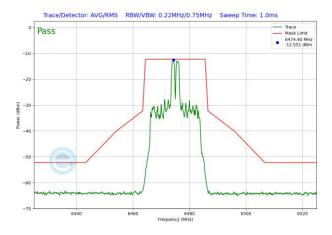
Plot 7-1450. LPI In-Band Emission Plot Antenna 1b (160MHz 802.11ax RU26 (UNII Band 5) - Ch. 47)



Plot 7-1453. LPI In-Band Emission Plot Antenna 1b (20MHz 802.11ax RU26 (UNII Band 6) – Ch. 105)



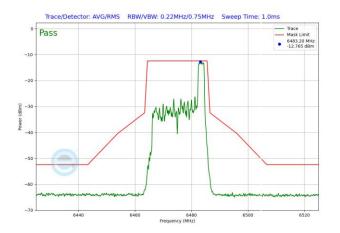
Plot 7-1451. LPI In-Band Emission Plot Antenna 1b (160MHz 802.11ax RU26 (UNII Band 5) – Ch. 47)



Plot 7-1454. LPI In-Band Emission Plot Antenna 1b (20MHz 802.11ax RU26 (UNII Band 6) – Ch. 105)

FCC ID: BCGA2995	element MEASUREMENT REPORT (CERTIFICATION)		Approved by: Technical Manager
Test Report S/N:	Test Dates:	EUT Type:	Dogg 205 of 602
1C2405200018-25-R1.BCG	5/20/2024 - 10/1/2024	Tablet Device	Page 395 of 693





Trace/Detector: AVG/RMS RBW/VBW: 0.43MHz/1.50MHz Sweep Time: 1.0ms

Pass

Pass

-10

-20

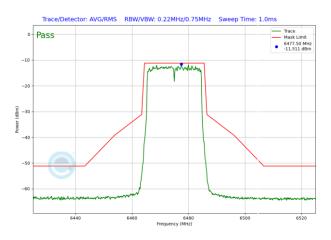
-40

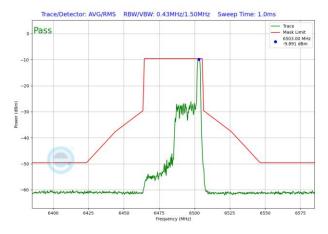
-60

6400 6425 6450 6475 6500 6525 6550 6575

Plot 7-1455. LPI In-Band Emission Plot Antenna 1b (20MHz 802.11ax RU26 (UNII Band 6) – Ch. 105)

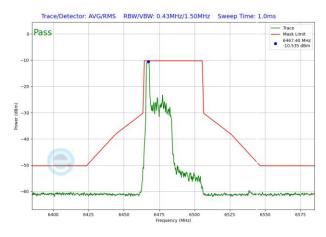
Plot 7-1458. LPI In-Band Emission Plot Antenna 1b (40MHz 802.11ax RU26 (UNII Band 6) – Ch. 107)

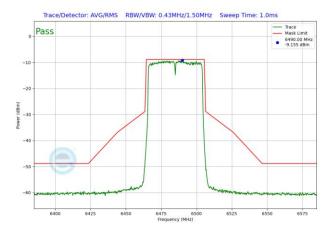




Plot 7-1456. LPI In-Band Emission Plot Antenna 1b (20MHz 802.11ax RU242 (UNII Band 6) – Ch. 105)

Plot 7-1459. LPI In-Band Emission Plot Antenna 1b (40MHz 802.11ax RU26 (UNII Band 6) – Ch. 107)



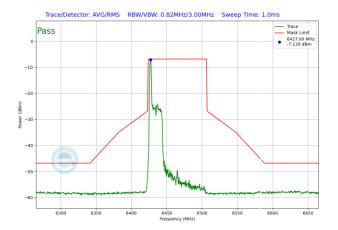


Plot 7-1457. LPI In-Band Emission Plot Antenna 1b (40MHz 802.11ax RU26 (UNII Band 6) – Ch. 107)

Plot 7-1460. LPI In-Band Emission Plot Antenna 1b (40MHz 802.11ax RU484 (UNII Band 6) – Ch. 107)

FCC ID: BCGA2995	element MEASUREMENT REPORT (CERTIFICATION)		Approved by: Technical Manager
Test Report S/N:	Test Dates: EUT Type:		Dags 206 of 602
1C2405200018-25-R1.BCG	5/20/2024 - 10/1/2024	Tablet Device	Page 396 of 693

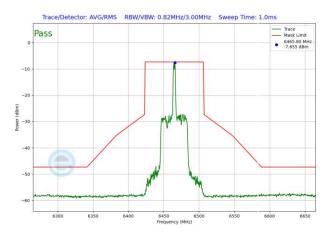




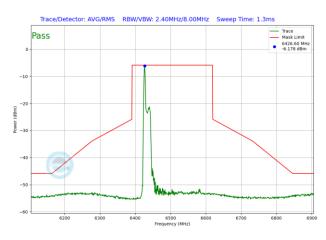
Plot 7-1461. LPI In-Band Emission Plot Antenna 1b (80MHz 802.11ax RU26 (UNII Band 6) – Ch. 103)



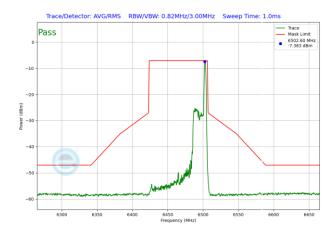
Plot 7-1464. LPI In-Band Emission Plot Antenna 1b (80MHz 802.11ax RU996 (UNII Band 6) – Ch. 103)



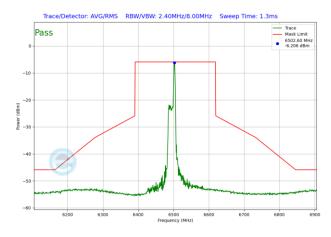
Plot 7-1462. LPI In-Band Emission Plot Antenna 1b (80MHz 802.11ax RU26 (UNII Band 6) – Ch. 103)



Plot 7-1465. LPI In-Band Emission Plot Antenna 1b (160MHz 802.11ax RU26 (UNII Band 6) - Ch. 111)



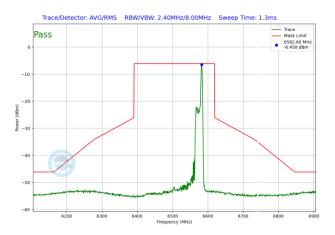
Plot 7-1463. LPI In-Band Emission Plot Antenna 1b (80MHz 802.11ax RU26 (UNII Band 6) – Ch. 103)



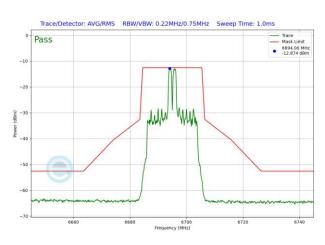
Plot 7-1466. LPI In-Band Emission Plot Antenna 1b (160MHz 802.11ax RU26 (UNII Band 6) – Ch. 111)

FCC ID: BCGA2995	element MEASUREMENT REPORT (CERTIFICATION)		Approved by: Technical Manager
Test Report S/N:	Test Dates: EUT Type:		Dags 207 of 602
1C2405200018-25-R1.BCG	5/20/2024 - 10/1/2024	Tablet Device	Page 397 of 693

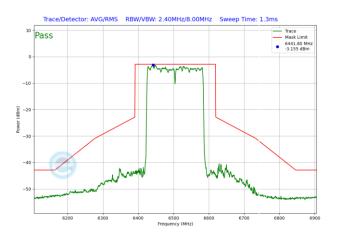




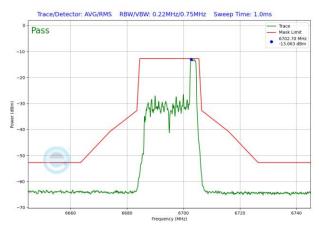
Plot 7-1467. LPI In-Band Emission Plot Antenna 1b (160MHz 802.11ax RU26 (UNII Band 6) – Ch. 111)



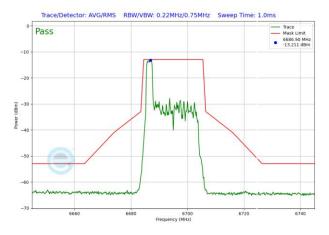
Plot 7-1470. LPI In-Band Emission Plot Antenna 1b (20MHz 802.11ax RU26 (UNII Band 7) – Ch. 149)



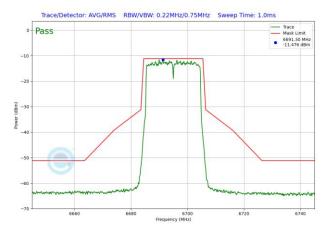
Plot 7-1468. LPI In-Band Emission Plot Antenna 1b (160MHz 802.11ax RU996x2 (UNII Band 6) - Ch. 111)



Plot 7-1471. LPI In-Band Emission Plot Antenna 1b (20MHz 802.11ax RU26 (UNII Band 7) – Ch. 149)



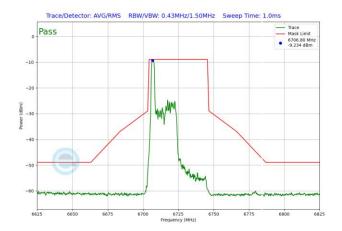
Plot 7-1469. LPI In-Band Emission Plot Antenna 1b (20MHz 802.11ax RU26 (UNII Band 7) – Ch. 149)



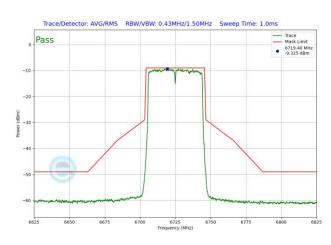
Plot 7-1472. LPI In-Band Emission Plot Antenna 1b (20MHz 802.11ax RU242 (UNII Band 7) – Ch. 149)

FCC ID: BCGA2995	element MEASUREMENT REPORT (CERTIFICATION)		Approved by: Technical Manager
Test Report S/N:	Test Dates:	EUT Type:	Dogg 200 of 602
1C2405200018-25-R1.BCG	5/20/2024 - 10/1/2024	Tablet Device	Page 398 of 693

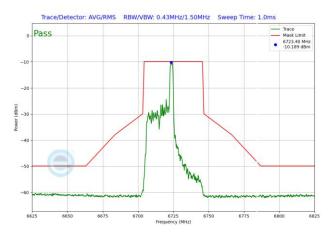




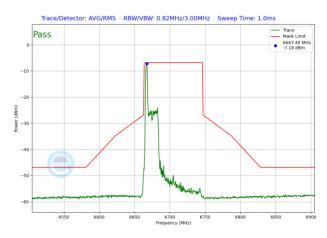
Plot 7-1473. LPI In-Band Emission Plot Antenna 1b (40MHz 802.11ax RU26 (UNII Band 7) – Ch. 155)



Plot 7-1476. LPI In-Band Emission Plot Antenna 1b (40MHz 802.11ax RU484 (UNII Band 7) – Ch. 155)

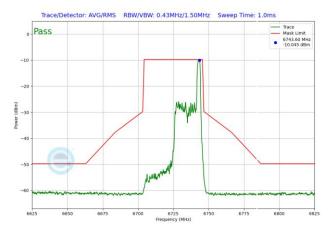


Plot 7-1474. LPI In-Band Emission Plot Antenna 1b (40MHz 802.11ax RU26 (UNII Band 7) – Ch. 155)



Plot 7-1477. LPI In-Band Emission Plot Antenna 1b (80MHz 802.11ax RU26 (UNII Band 7) – Ch. 151)

Trace/Detector: AVG/RMS RBW/VBW: 0.82MHz/3.00MHz Sweep Time: 1.0ms

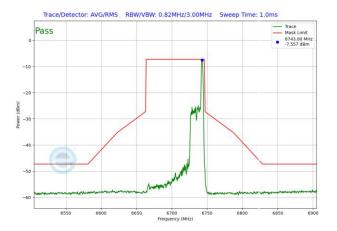


Plot 7-1475. LPI In-Band Emission Plot Antenna 1b (40MHz 802.11ax RU26 (UNII Band 7) – Ch. 155)

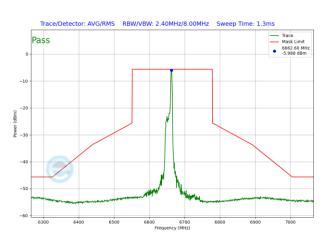
Plot 7-1478. LPI In-Band Emission Plot Antenna 1b (80MHz 802.11ax RU26 (UNII Band 7) – Ch. 151)

FCC ID: BCGA2995	element MEASUREMENT REPORT (CERTIFICATION)		Approved by: Technical Manager
Test Report S/N:	Test Dates: EUT Type:		Daga 200 of 602
1C2405200018-25-R1.BCG	5/20/2024 - 10/1/2024	Tablet Device	Page 399 of 693

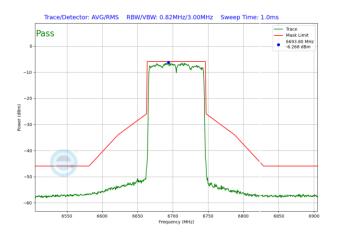




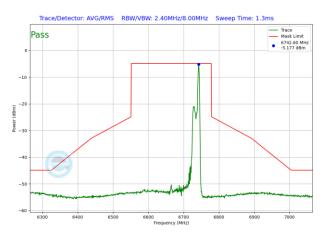
Plot 7-1479. LPI In-Band Emission Plot Antenna 1b (80MHz 802.11ax RU26 (UNII Band 7) – Ch. 151)



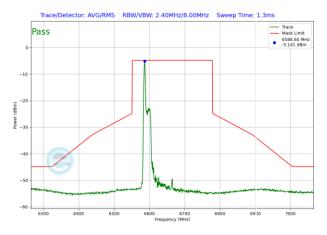
Plot 7-1482. LPI In-Band Emission Plot Antenna 1b (160MHz 802.11ax RU26 (UNII Band 7) – Ch. 143)



Plot 7-1480. LPI In-Band Emission Plot Antenna 1b (80MHz 802.11ax RU996 (UNII Band 7) – Ch. 151)



Plot 7-1483. LPI In-Band Emission Plot Antenna 1b (160MHz 802.11ax RU26 (UNII Band 7) – Ch. 143)



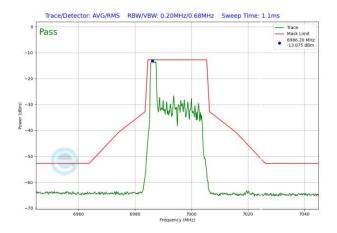
Plot 7-1481. LPI In-Band Emission Plot Antenna 1b (160MHz 802.11ax RU26 (UNII Band 7) – Ch. 143)



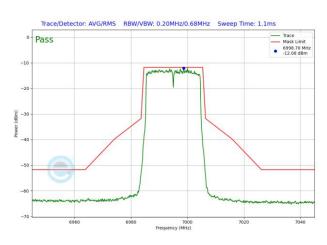
Plot 7-1484. LPI In-Band Emission Plot Antenna 1b (160MHz 802.11ax RU996x2 (UNII Band 7) – Ch. 143)

FCC ID: BCGA2995	element MEASUREMENT REPORT (CERTIFICATION)		Approved by: Technical Manager
Test Report S/N:	Test Dates:	EUT Type:	Dogg 400 of 602
1C2405200018-25-R1.BCG	5/20/2024 - 10/1/2024	Tablet Device	Page 400 of 693

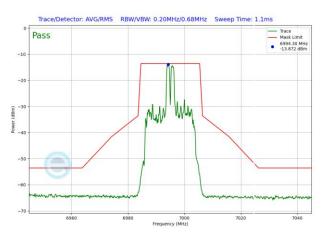




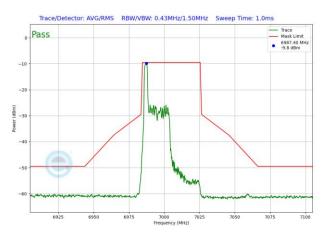
Plot 7-1485. LPI In-Band Emission Plot Antenna 1b (20MHz 802.11ax RU26 (UNII Band 8) – Ch. 209)



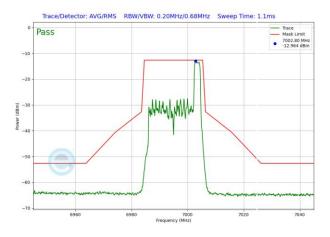
Plot 7-1488. LPI In-Band Emission Plot Antenna 1b (20MHz 802.11ax RU242 (UNII Band 8) – Ch. 209)



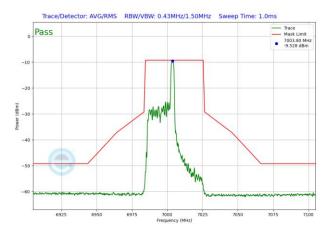
Plot 7-1486. LPI In-Band Emission Plot Antenna 1b (20MHz 802.11ax RU26 (UNII Band 8) - Ch. 209)



Plot 7-1489. LPI In-Band Emission Plot Antenna 1b (40MHz 802.11ax RU26 (UNII Band 8) - Ch. 211)



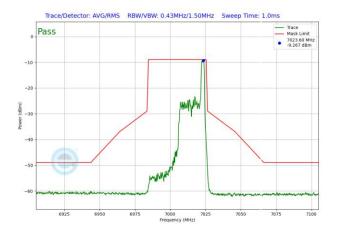
(UNII Band 8) - Ch. 209)



Plot 7-1487. LPI In-Band Emission Plot Antenna 1b (20MHz 802.11ax RU26 Plot 7-1490. LPI In-Band Emission Plot Antenna 1b (40MHz 802.11ax RU26 (UNII Band 8) - Ch. 211)

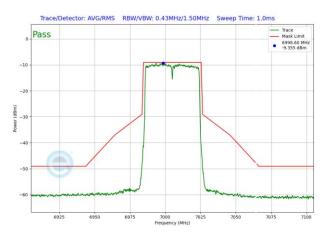
FCC ID: BCGA2995	element MEASUREMENT REPORT (CERTIFICATION)		Approved by: Technical Manager	
Test Report S/N:	Test Dates:	EUT Type:	Dags 404 of 602	
1C2405200018-25-R1.BCG	5/20/2024 - 10/1/2024	Tablet Device	Page 401 of 693	



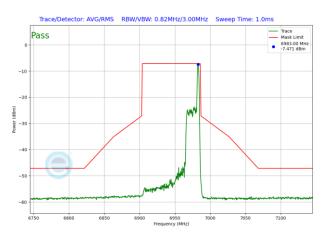


Plot 7-1491. LPI In-Band Emission Plot Antenna 1b (40MHz 802.11ax RU26 (UNII Band 8) – Ch. 211)

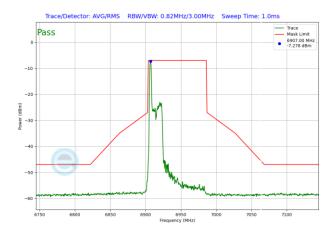
Plot 7-1494. LPI In-Band Emission Plot Antenna 1b (80MHz 802.11ax RU26 (UNII Band 8) – Ch. 199)



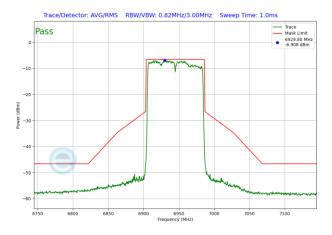
Plot 7-1492. LPI In-Band Emission Plot Antenna 1b (40MHz 802.11ax RU484 (UNII Band 8) – Ch. 211)



Plot 7-1495. LPI In-Band Emission Plot Antenna 1b (80MHz 802.11ax RU26 (UNII Band 8) - Ch. 199)



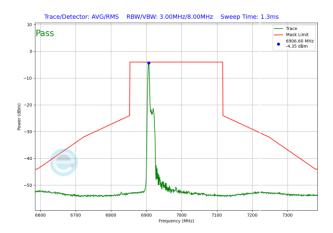
Plot 7-1493. LPI In-Band Emission Plot Antenna 1b (80MHz 802.11ax RU26 (UNII Band 8) – Ch. 199)



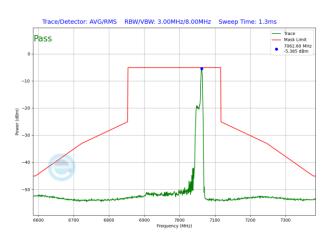
Plot 7-1496. LPI In-Band Emission Plot Antenna 1b (80MHz 802.11ax RU996 (UNII Band 8) – Ch. 199)

FCC ID: BCGA2995	element MEASUREMENT REPORT (CERTIFICATION)		Approved by: Technical Manager
Test Report S/N:	Test Dates: EUT Type:		Dags 400 of 600
1C2405200018-25-R1.BCG	5/20/2024 - 10/1/2024	Tablet Device	Page 402 of 693

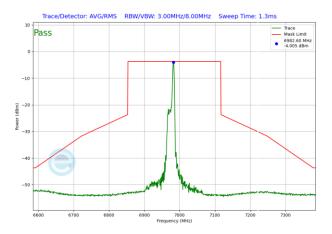




Plot 7-1497. LPI In-Band Emission Plot Antenna 1b (160MHz 802.11ax RU26 (UNII Band 8) – Ch. 207)



Plot 7-1499. LPI In-Band Emission Plot Antenna 1b (160MHz 802.11ax RU26 (UNII Band 8) – Ch. 207)



Plot 7-1498. LPI In-Band Emission Plot Antenna 1b (160MHz 802.11ax RU26 (UNII Band 8) – Ch. 207)

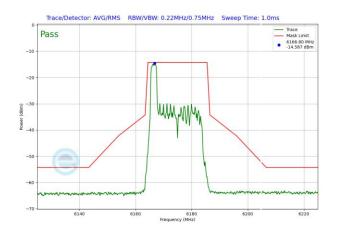


Plot 7-1500. LPI In-Band Emission Plot Antenna 1b (160MHz 802.11ax RU996x2 (UNII Band 8) – Ch. 207)

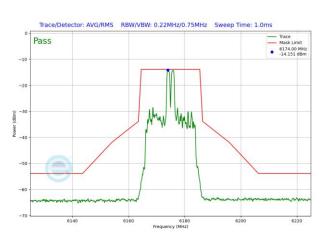
FCC ID: BCGA2995	element MEASUREMENT REPORT (CERTIFICATION)		Approved by: Technical Manager
Test Report S/N:	Test Dates:	EUT Type:	Dogg 402 of 602
1C2405200018-25-R1.BCG	5/20/2024 - 10/1/2024	Tablet Device	Page 403 of 693



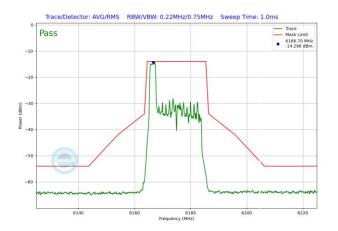
## 7.5.9 SDM Primary LPI In-Band Emission Measurements



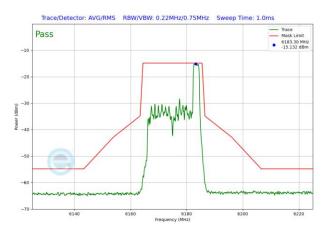
Plot 7-1501. LPI In-Band Emission Plot SDM Antenna WF5T (20MHz 802.11ax RU26 (UNII Band 5) - Ch. 45)



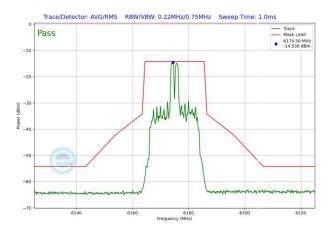
Plot 7-1504. LPI In-Band Emission Plot SDM Antenna 3b (20MHz 802.11ax RU26 (UNII Band 5) – Ch. 45)



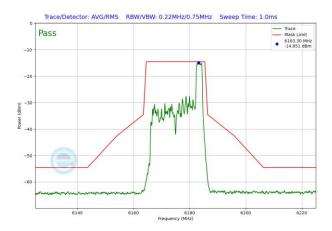
Plot 7-1502. LPI In-Band Emission Plot SDM Antenna 3b (20MHz 802.11ax RU26 (UNII Band 5) – Ch. 45)



Plot 7-1505. LPI In-Band Emission Plot SDM Antenna WF5T (20MHz 802.11ax RU26 (UNII Band 5) - Ch. 45)



Plot 7-1503. LPI In-Band Emission Plot SDM Antenna WF5T (20MHz 802.11ax RU26 (UNII Band 5) - Ch. 45)



Plot 7-1506. LPI In-Band Emission Plot SDM Antenna 3b (20MHz 802.11ax RU26 (UNII Band 5) – Ch. 45)

FCC ID: BCGA2995	element MEASUREMENT REPORT (CERTIFICATION)		Approved by: Technical Manager
Test Report S/N:	Test Dates: EUT Type:		Dogg 404 of 602
1C2405200018-25-R1.BCG	5/20/2024 - 10/1/2024	Tablet Device	Page 404 of 693