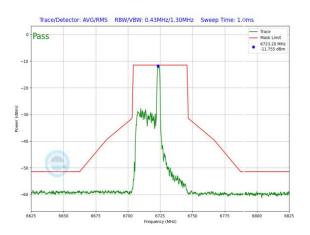


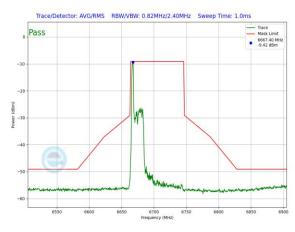
Plot 7-1125. LPI In-Band Emission Plot Antenna WF5B (40MHz 802.11ax RU26 (UNII Band 7) – Ch. 155)



Plot 7-1128. LPI In-Band Emission Plot Antenna WF5B (40MHz 802.11ax RU484 (UNII Band 7) – Ch. 155)



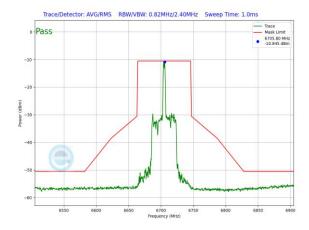
Plot 7-1126. LPI In-Band Emission Plot Antenna WF5B (40MHz 802.11ax RU26 (UNII Band 7) – Ch. 155)



Plot 7-1129. LPI In-Band Emission Plot Antenna WF5B (80MHz 802.11ax RU26 (UNII Band 7) – Ch. 151)



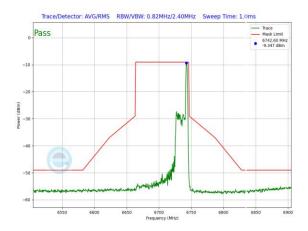
Plot 7-1127. LPI In-Band Emission Plot Antenna WF5B (40MHz 802.11ax RU26 (UNII Band 7) – Ch. 155)



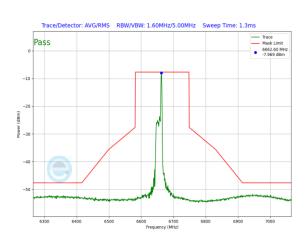
Plot 7-1130. LPI In-Band Emission Plot Antenna WF5B (80MHz 802.11ax RU26 (UNII Band 7) – Ch. 151)

FCC ID: BCGA2926 IC: 579C-A2926	element	MEASUREMENT REPORT (CERTIFICATION)	Approved by: Technical Manager
Test Report S/N:	Test Dates:	EUT Type:	Dogg 200 of 600
1C2311270070-25.BCG	1/3/2024 - 2/28/2024	Tablet Device	Page 300 of 600

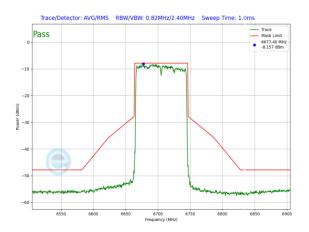




Plot 7-1131. LPI In-Band Emission Plot Antenna WF5B (80MHz 802.11ax RU26 (UNII Band 7) – Ch. 151)



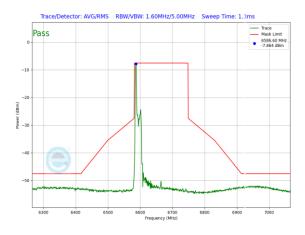
Plot 7-1134. LPI In-Band Emission Plot Antenna WF5B (160MHz 802.11ax RU26 (UNII Band 7) – Ch. 143)



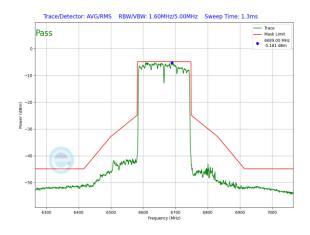
Plot 7-1132. LPI In-Band Emission Plot Antenna WF5B (80MHz 802.11ax RU996 (UNII Band 7) - Ch. 151)



Plot 7-1135. LPI In-Band Emission Plot Antenna WF5B (160MHz 802.11ax RU26 (UNII Band 7) – Ch. 143)



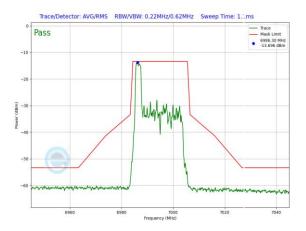
Plot 7-1133. LPI In-Band Emission Plot Antenna WF5B (160MHz 802.11ax RU26 (UNII Band 7) – Ch. 143)



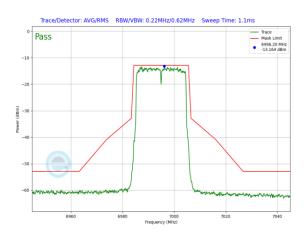
Plot 7-1136. LPI In-Band Emission Plot Antenna WF5B (160MHz 802.11ax RU996x2 (UNII Band 7) - Ch. 143)

FCC ID: BCGA2926 IC: 579C-A2926	element	MEASUREMENT REPORT (CERTIFICATION)	Approved by: Technical Manager
Test Report S/N:	Test Dates:	EUT Type:	Dags 201 of 600
1C2311270070-25.BCG	1/3/2024 - 2/28/2024	Tablet Device	Page 301 of 600

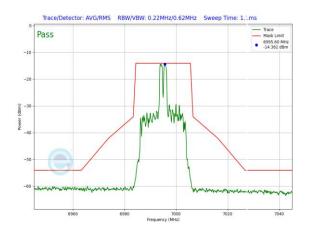




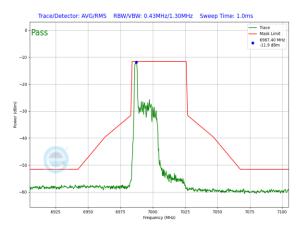
Plot 7-1137. LPI In-Band Emission Plot Antenna WF5B (20MHz 802.11ax RU26 (UNII Band 8) – Ch. 209)



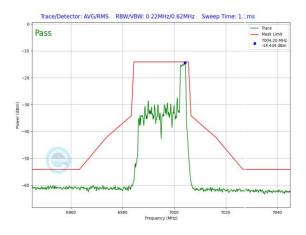
Plot 7-1140. LPI In-Band Emission Plot Antenna WF5B (20MHz 802.11ax RU242 (UNII Band 8) – Ch. 209)



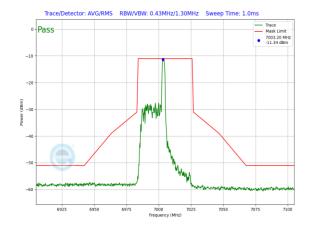
Plot 7-1138. LPI In-Band Emission Plot Antenna WF5B (20MHz 802.11ax RU26 (UNII Band 8) – Ch. 209)



Plot 7-1141. LPI In-Band Emission Plot Antenna WF5B (40MHz 802.11ax RU26 (UNII Band 8) – Ch. 211)



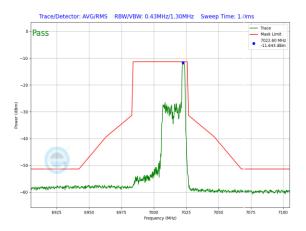
Plot 7-1139. LPI In-Band Emission Plot Antenna WF5B (20MHz 802.11ax RU26 (UNII Band 8) - Ch. 209)



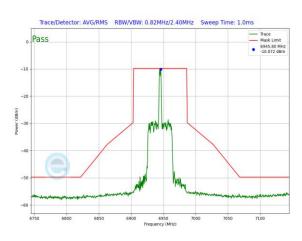
Plot 7-1142. LPI In-Band Emission Plot Antenna WF5B (40MHz 802.11ax RU26 (UNII Band 8) – Ch. 211)

FCC ID: BCGA2926 IC: 579C-A2926	element	MEASUREMENT REPORT (CERTIFICATION)	Approved by: Technical Manager
Test Report S/N:	Test Dates:	EUT Type:	Dogg 202 of 600
1C2311270070-25.BCG	1/3/2024 - 2/28/2024	Tablet Device	Page 302 of 600

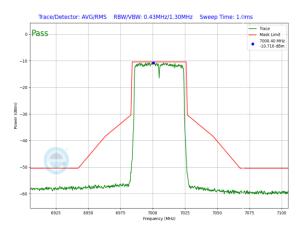




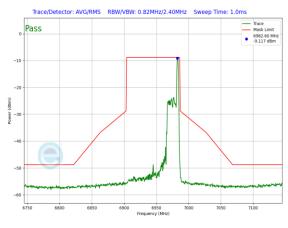
Plot 7-1143. LPI In-Band Emission Plot Antenna WF5B (40MHz 802.11ax RU26 (UNII Band 8) – Ch. 211)



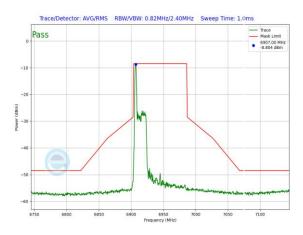
Plot 7-1146. LPI In-Band Emission Plot Antenna WF5B (80MHz 802.11ax RU26 (UNII Band 8) – Ch. 199)



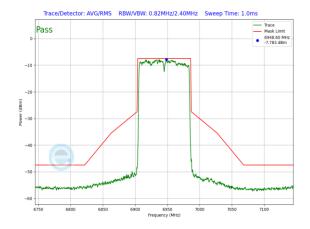
Plot 7-1144. LPI In-Band Emission Plot Antenna WF5B (40MHz 802.11ax RU484 (UNII Band 8) – Ch. 211)



Plot 7-1147. LPI In-Band Emission Plot Antenna WF5B (80MHz 802.11ax RU26 (UNII Band 8) - Ch. 199)



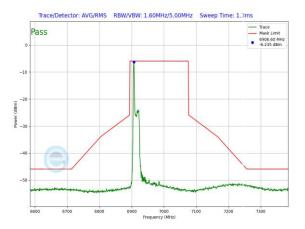
Plot 7-1145. LPI In-Band Emission Plot Antenna WF5B (80MHz 802.11ax RU26 (UNII Band 8) – Ch. 199)



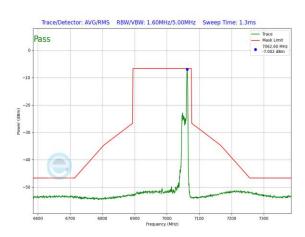
Plot 7-1148. LPI In-Band Emission Plot Antenna WF5B (80MHz 802.11ax RU996 (UNII Band 8) - Ch. 199)

FCC ID: BCGA2926 IC: 579C-A2926	element	MEASUREMENT REPORT (CERTIFICATION)	Approved by: Technical Manager
Test Report S/N:	Test Dates:	EUT Type:	Daga 202 of 600
1C2311270070-25.BCG	1/3/2024 - 2/28/2024	Tablet Device	Page 303 of 600

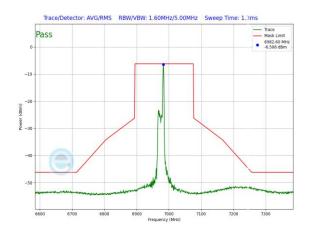




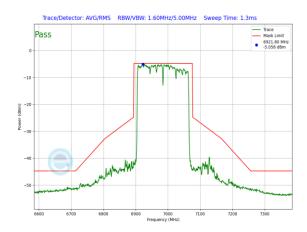
Plot 7-1149. LPI In-Band Emission Plot Antenna WF5B (160MHz 802.11ax RU26 (UNII Band 8) – Ch. 207)



Plot 7-1151. LPI In-Band Emission Plot Antenna WF5B (160MHz 802.11ax RU26 (UNII Band 8) – Ch. 207)



Plot 7-1150. LPI In-Band Emission Plot Antenna WF5B (160MHz 802.11ax RU26 (UNII Band 8) – Ch. 207)

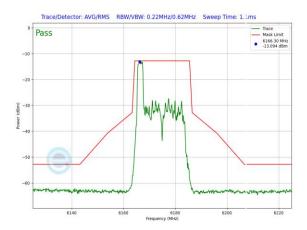


Plot 7-1152. LPI In-Band Emission Plot Antenna WF5B (160MHz 802.11ax RU996x2 (UNII Band 8) - Ch. 207)

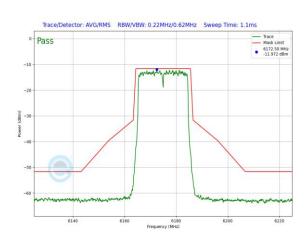
FCC ID: BCGA2926 IC: 579C-A2926	element	MEASUREMENT REPORT (CERTIFICATION)	Approved by: Technical Manager
Test Report S/N:	Test Dates:	EUT Type:	Dog 204 of 600
1C2311270070-25.BCG	1/3/2024 - 2/28/2024	Tablet Device	Page 304 of 600



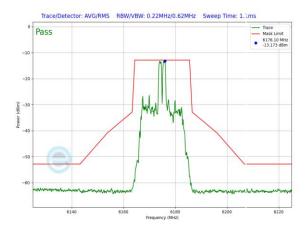
Antenna 4a LPI In-Band Emission Measurements



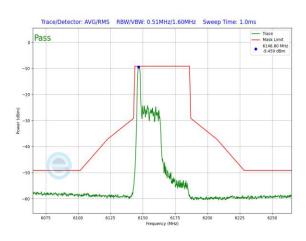
Plot 7-1153. LPI In-Band Emission Plot Antenna 4a (20MHz 802.11ax RU26 (UNII Band 5) - Ch. 45)

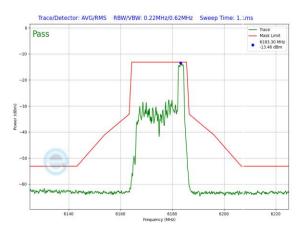


Plot 7-1156. LPI In-Band Emission Plot Antenna 4a (20MHz 802.11ax RU242 (UNII Band 5) - Ch. 45)



Plot 7-1154. LPI In-Band Emission Plot Antenna 4a (20MHz 802.11ax RU26 (UNII Band 5) – Ch. 45) Plot 7-1157. LPI In-Band Emission Plot Antenna 4a (40MHz 802.11ax RU26 (UNII Band 5) – Ch. 43)



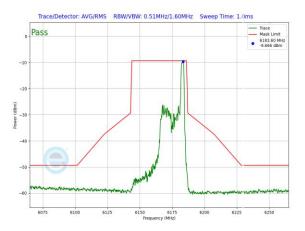


Trace/Detector: AVG/RMS RBW/VBW: 0.51MHz/1.60MHz Sweep Time: 1.0ms — Trace — Mask Limit 6164.00 MHz -9.567 dBm Pass 6175

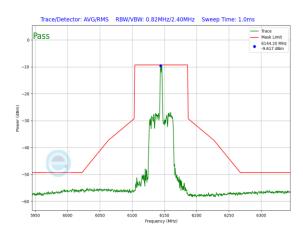
Plot 7-1155. LPI In-Band Emission Plot Antenna 4a (20MHz 802.11ax RU26 Plot 7-1158. LPI In-Band Emission Plot Antenna 4a (40MHz 802.11ax RU26 (UNII Band 5) - Ch. 45) (UNII Band 5) - Ch. 43)

FCC ID: BCGA2926 IC: 579C-A2926	element	MEASUREMENT REPORT (CERTIFICATION)	Approved by: Technical Manager
Test Report S/N:	Test Dates:	EUT Type:	Dama 205 of 600
1C2311270070-25.BCG	1/3/2024 - 2/28/2024	Tablet Device	Page 305 of 600





Plot 7-1159. LPI In-Band Emission Plot Antenna 4a (40MHz 802.11ax RU26 (UNII Band 5) – Ch. 43) Plot 7-1162. LPI In-Band Emission Plot Antenna 4a (80MHz 802.11ax RU26 (UNII Band 5) – Ch. 39)



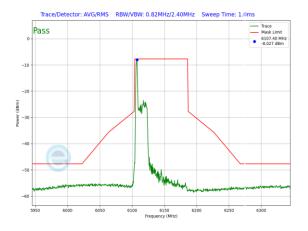
Trace/Detector: AVG/RMS RBW/VBW: 0.51MHz/1.60MHz Sweep Time: 1.0ms

Pass Trace

Plot 7-1160. LPI In-Band Emission Plot Antenna 4a (40MHz 802.11ax RU484 (UNII Band 5) – Ch. 43)



Plot 7-1163. LPI In-Band Emission Plot Antenna 4a (80MHz 802.11ax RU26 (UNII Band 5) – Ch. 39)



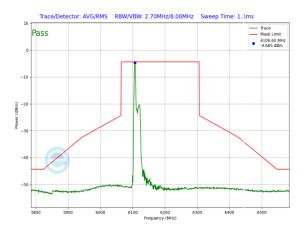
Plot 7-1161. LPI In-Band Emission Plot Antenna 4a (80MHz 802.11ax RU26 (UNII Band 5) – Ch. 39)



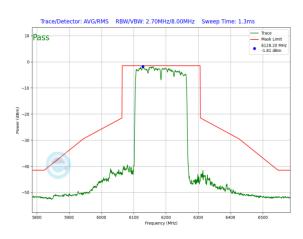
Plot 7-1164. LPI In-Band Emission Plot Antenna 4a (80MHz 802.11ax RU996 (UNII Band 5) – Ch. 39)

FCC ID: BCGA2926 IC: 579C-A2926	element	MEASUREMENT REPORT (CERTIFICATION)	Approved by: Technical Manager
Test Report S/N:	Test Dates:	EUT Type:	Dags 200 of 600
1C2311270070-25.BCG	1/3/2024 - 2/28/2024	Tablet Device	Page 306 of 600

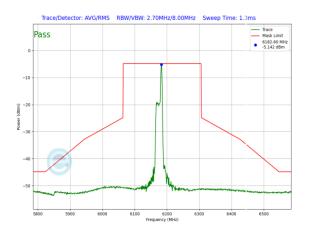




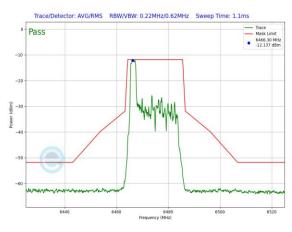
Plot 7-1165. LPI In-Band Emission Plot Antenna 4a (160MHz 802.11ax RU26 (UNII Band 5) – Ch. 47)



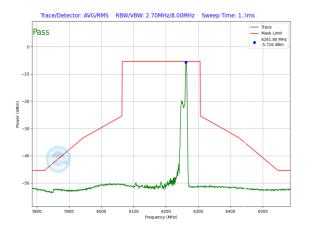
Plot 7-1168. LPI In-Band Emission Plot Antenna 4a (160MHz 802.11ax RU996x2 (UNII Band 5) – Ch. 47)



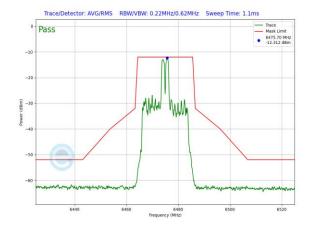
Plot 7-1166. LPI In-Band Emission Plot Antenna 4a (160MHz 802.11ax RU26 (UNII Band 5) - Ch. 47)



Plot 7-1169. LPI In-Band Emission Plot Antenna 4a (20MHz 802.11ax RU26 (UNII Band 6) – Ch. 105)



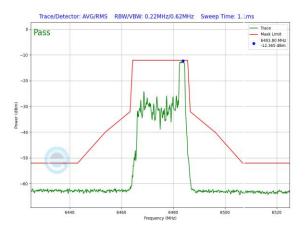
Plot 7-1167. LPI In-Band Emission Plot Antenna 4a (160MHz 802.11ax RU26 (UNII Band 5) – Ch. 47)



Plot 7-1170. LPI In-Band Emission Plot Antenna 4a (20MHz 802.11ax RU26 (UNII Band 6) – Ch. 105)

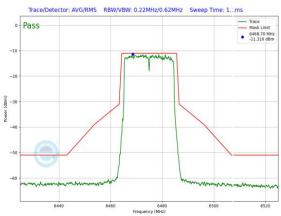
FCC ID: BCGA2926 IC: 579C-A2926	element	MEASUREMENT REPORT (CERTIFICATION)	Approved by: Technical Manager
Test Report S/N:	Test Dates:	EUT Type:	Dags 207 of 600
1C2311270070-25.BCG	1/3/2024 - 2/28/2024	Tablet Device	Page 307 of 600



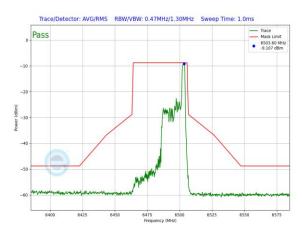


Trace/Detector: AVG/RMS RBW/VBW: 0.47MHz/1.30MHz Sweep Time: 1.0ms Pass

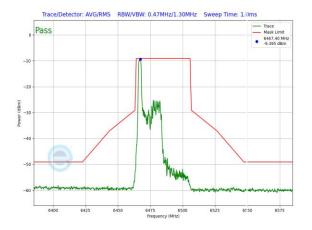
Plot 7-1171. LPI In-Band Emission Plot Antenna 4a (20MHz 802.11ax RU26 (UNII Band 6) – Ch. 105) Plot 7-1174. LPI In-Band Emission Plot Antenna 4a (40MHz 802.11ax RU26 (UNII Band 6) – Ch. 107)



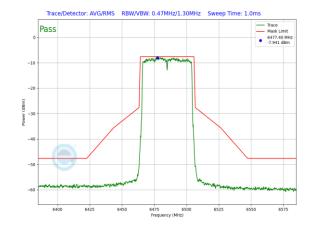




Plot 7-1175. LPI In-Band Emission Plot Antenna 4a (40MHz 802.11ax RU26 (UNII Band 6) - Ch. 107)



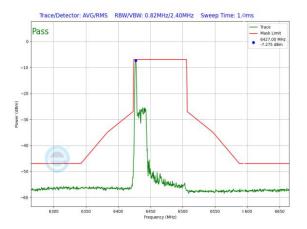
Plot 7-1173. LPI In-Band Emission Plot Antenna 4a (40MHz 802.11ax RU26 (UNII Band 6) - Ch. 107)



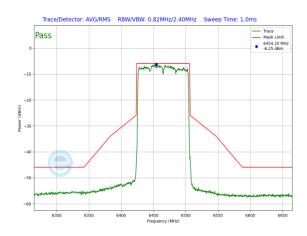
Plot 7-1176. LPI In-Band Emission Plot Antenna 4a (40MHz 802.11ax RU484 (UNII Band 6) - Ch. 107)

FCC ID: BCGA2926 IC: 579C-A2926	element	MEASUREMENT REPORT (CERTIFICATION)	Approved by: Technical Manager
Test Report S/N:	Test Dates:	EUT Type:	Dags 200 of 600
1C2311270070-25.BCG	1/3/2024 - 2/28/2024	Tablet Device	Page 308 of 600

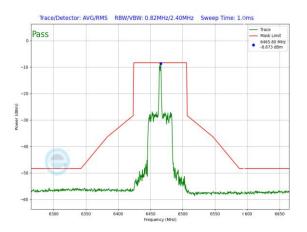




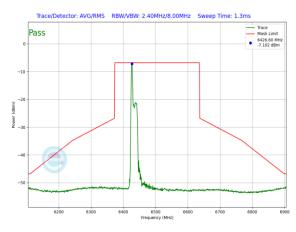
Plot 7-1177. LPI In-Band Emission Plot Antenna 4a (80MHz 802.11ax RU26 (UNII Band 6) – Ch. 103)



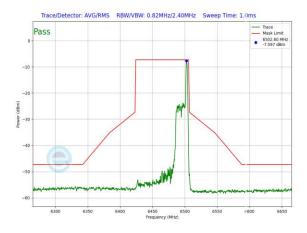
Plot 7-1180. LPI In-Band Emission Plot Antenna 4a (80MHz 802.11ax RU996 (UNII Band 6) – Ch. 103)



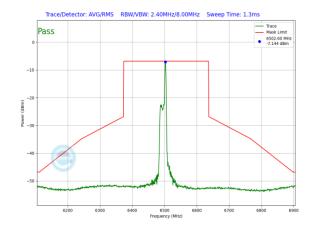
Plot 7-1178. LPI In-Band Emission Plot Antenna 4a (80MHz 802.11ax RU26 (UNII Band 6) – Ch. 103)



Plot 7-1181. LPI In-Band Emission Plot Antenna 4a (160MHz 802.11ax RU26 (UNII Band 6) – Ch. 111)



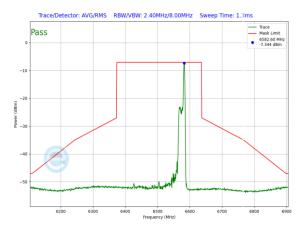
Plot 7-1179. LPI In-Band Emission Plot Antenna 4a (80MHz 802.11ax RU26 (UNII Band 6) – Ch. 103)



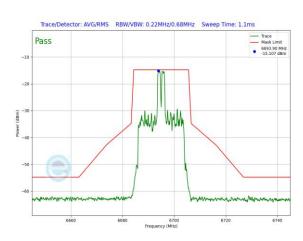
Plot 7-1182. LPI In-Band Emission Plot Antenna 4a (160MHz 802.11ax RU26 (UNII Band 6) – Ch. 111)

FCC ID: BCGA2926 IC: 579C-A2926	element	MEASUREMENT REPORT (CERTIFICATION)	Approved by: Technical Manager
Test Report S/N:	Test Dates:	EUT Type:	Dags 200 of 600
1C2311270070-25.BCG	1/3/2024 - 2/28/2024	Tablet Device	Page 309 of 600

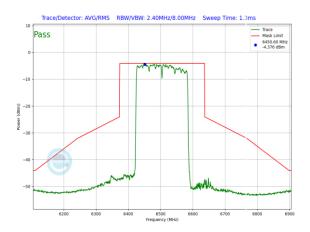




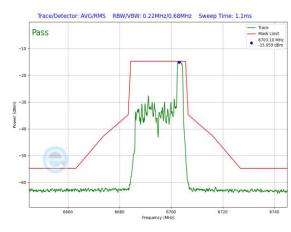
Plot 7-1183. LPI In-Band Emission Plot Antenna 4a (160MHz 802.11ax RU26 (UNII Band 6) – Ch. 111)



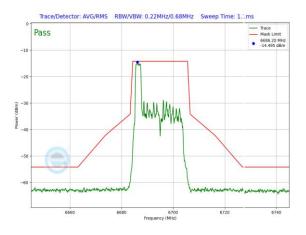
Plot 7-1186. LPI In-Band Emission Plot Antenna 4a (20MHz 802.11ax RU26 (UNII Band 7) – Ch. 149)



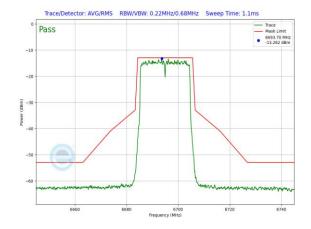
Plot 7-1184. LPI In-Band Emission Plot Antenna 4a (160MHz 802.11ax RU996x2 (UNII Band 6) – Ch. 111)



Plot 7-1187. LPI In-Band Emission Plot Antenna 4a (20MHz 802.11ax RU26 (UNII Band 7) – Ch. 149)



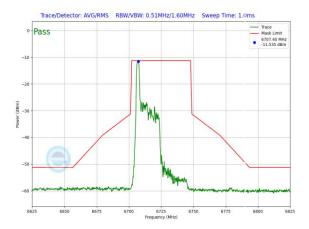
Plot 7-1185. LPI In-Band Emission Plot Antenna 4a (20MHz 802.11ax RU26 (UNII Band 7) – Ch. 149)



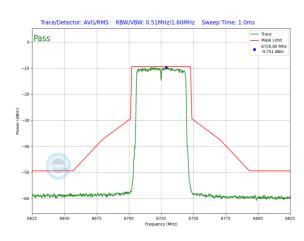
Plot 7-1188. LPI In-Band Emission Plot Antenna 4a (20MHz 802.11ax RU242 (UNII Band 7) – Ch. 149)

FCC ID: BCGA2926 IC: 579C-A2926	element	MEASUREMENT REPORT (CERTIFICATION)	Approved by: Technical Manager
Test Report S/N:	Test Dates:	EUT Type:	Dags 240 of 600
1C2311270070-25.BCG	1/3/2024 - 2/28/2024	Tablet Device	Page 310 of 600

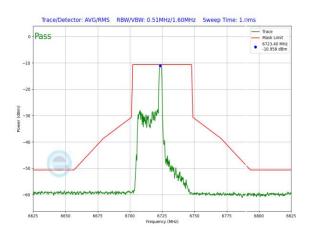




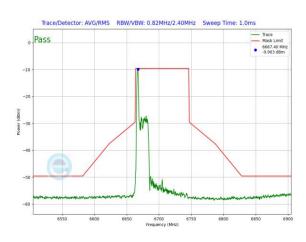
Plot 7-1189. LPI In-Band Emission Plot Antenna 4a (40MHz 802.11ax RU26 (UNII Band 7) – Ch. 155)



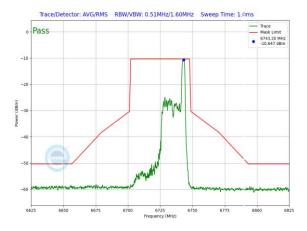
Plot 7-1192. LPI In-Band Emission Plot Antenna 4a (40MHz 802.11ax RU484 (UNII Band 7) – Ch. 155)



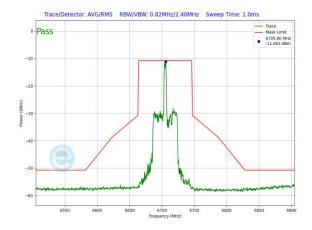
Plot 7-1190. LPI In-Band Emission Plot Antenna 4a (40MHz 802.11ax RU26 (UNII Band 7) - Ch. 155)



Plot 7-1193. LPI In-Band Emission Plot Antenna 4a (80MHz 802.11ax RU26 (UNII Band 7) - Ch. 151)



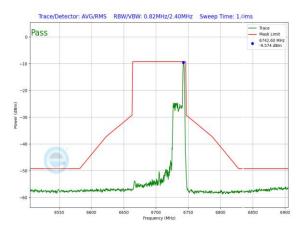
Plot 7-1191. LPI In-Band Emission Plot Antenna 4a (40MHz 802.11ax RU26 Plot 7-1194. LPI In-Band Emission Plot Antenna 4a (80MHz 802.11ax RU26 (UNII Band 7) - Ch. 155)



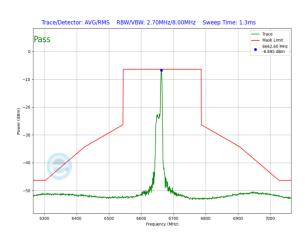
(UNII Band 7) - Ch. 151)

FCC ID: BCGA2926 IC: 579C-A2926	element	MEASUREMENT REPORT (CERTIFICATION)	Approved by: Technical Manager
Test Report S/N:	Test Dates:	EUT Type:	Dogo 244 of 600
1C2311270070-25.BCG	1/3/2024 - 2/28/2024	Tablet Device	Page 311 of 600

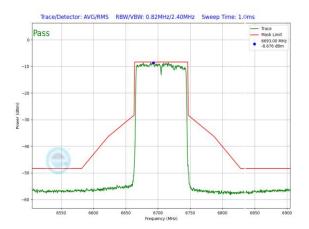




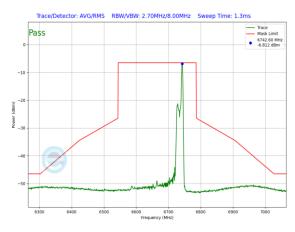
Plot 7-1195. LPI In-Band Emission Plot Antenna 4a (80MHz 802.11ax RU26 (UNII Band 7) – Ch. 151)



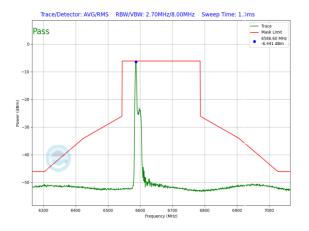
Plot 7-1198. LPI In-Band Emission Plot Antenna 4a (160MHz 802.11ax RU26 (UNII Band 7) – Ch. 143)



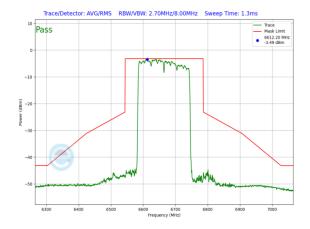
Plot 7-1196. LPI In-Band Emission Plot Antenna 4a (80MHz 802.11ax RU996 (UNII Band 7) – Ch. 151)



Plot 7-1199. LPI In-Band Emission Plot Antenna 4a (160MHz 802.11ax RU26 (UNII Band 7) – Ch. 143)



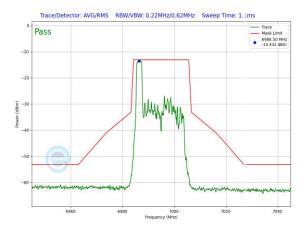
Plot 7-1197. LPI In-Band Emission Plot Antenna 4a (160MHz 802.11ax RU26 (UNII Band 7) – Ch. 143)



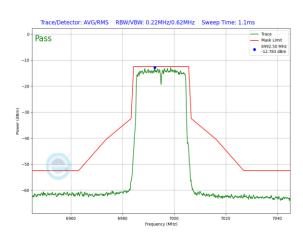
Plot 7-1200. LPI In-Band Emission Plot Antenna 4a (160MHz 802.11ax RU996x2 (UNII Band 7) – Ch. 143)

FCC ID: BCGA2926 IC: 579C-A2926	element	MEASUREMENT REPORT (CERTIFICATION)	Approved by: Technical Manager
Test Report S/N:	Test Dates:	EUT Type:	Dogo 242 of 600
1C2311270070-25.BCG	1/3/2024 - 2/28/2024	Tablet Device	Page 312 of 600

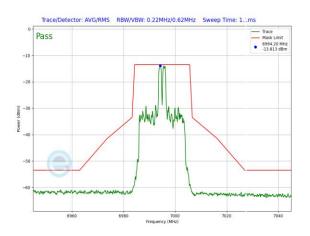




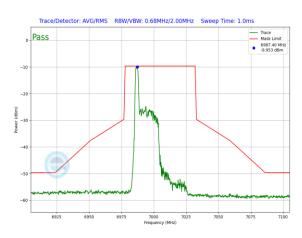
Plot 7-1201. LPI In-Band Emission Plot Antenna 4a (20MHz 802.11ax RU26 (UNII Band 8) – Ch. 209)



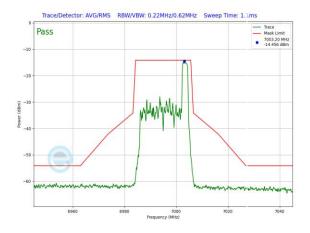
Plot 7-1204. LPI In-Band Emission Plot Antenna 4a (20MHz 802.11ax RU242 (UNII Band 8) – Ch. 209)



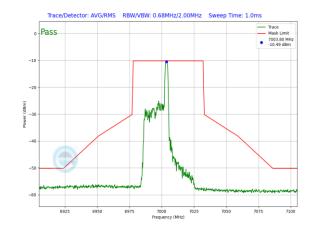
Plot 7-1202. LPI In-Band Emission Plot Antenna 4a (20MHz 802.11ax RU26 (UNII Band 8) - Ch. 209)



Plot 7-1205. LPI In-Band Emission Plot Antenna 4a (40MHz 802.11ax RU26 (UNII Band 8) - Ch. 211)



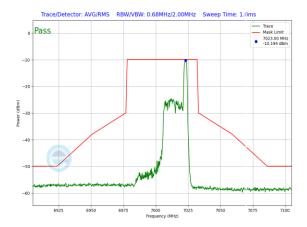
(UNII Band 8) - Ch. 209)



Plot 7-1203. LPI In-Band Emission Plot Antenna 4a (20MHz 802.11ax RU26 Plot 7-1206. LPI In-Band Emission Plot Antenna 4a (40MHz 802.11ax RU26 (UNII Band 8) - Ch. 211)

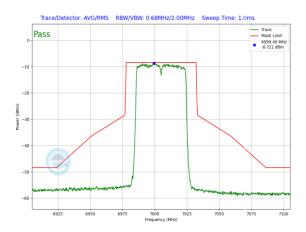
FCC ID: BCGA2926 IC: 579C-A2926	element MEASUREMENT REPORT (CERTIFICATION)		Approved by: Technical Manager
Test Report S/N:	Test Dates:	EUT Type:	Dogg 242 of 600
1C2311270070-25.BCG	1/3/2024 - 2/28/2024	Tablet Device	Page 313 of 600

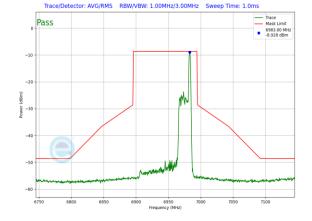




Trace/Detector: AVG/RMS RBW/VBW: 1.00MHz/3.00MHz Sweep Time: 1.0ms

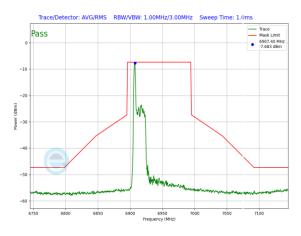
Plot 7-1207. LPI In-Band Emission Plot Antenna 4a (40MHz 802.11ax RU26 (UNII Band 8) – Ch. 211) Plot 7-1210. LPI In-Band Emission Plot Antenna 4a (80MHz 802.11ax RU26 (UNII Band 8) – Ch. 199)

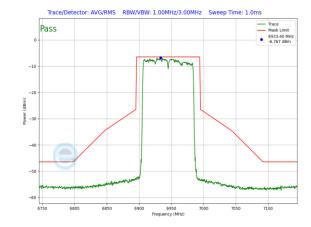




Plot 7-1208. LPI In-Band Emission Plot Antenna 4a (40MHz 802.11ax RU484 (UNII Band 8) - Ch. 211)

Plot 7-1211. LPI In-Band Emission Plot Antenna 4a (80MHz 802.11ax RU26 (UNII Band 8) - Ch. 199)





Plot 7-1209. LPI In-Band Emission Plot Antenna 4a (80MHz 802.11ax RU26 (UNII Band 8) - Ch. 199)

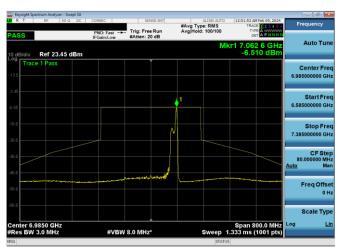
Plot 7-1212. LPI In-Band Emission Plot Antenna 4a (80MHz 802.11ax RU996 (UNII Band 8) - Ch. 199)

FCC ID: BCGA2926 IC: 579C-A2926	element MEASUREMENT REPORT (CERTIFICATION)		Approved by: Technical Manager
Test Report S/N:	Test Dates:	EUT Type:	Dogo 244 of 600
1C2311270070-25.BCG	1/3/2024 - 2/28/2024	Tablet Device	Page 314 of 600

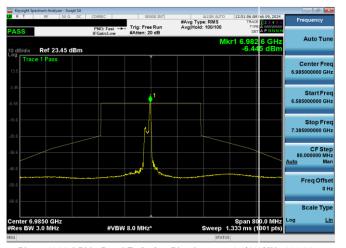




Plot 7-1213. LPI In-Band Emission Plot Antenna 4a (160MHz 802.11ax RU26 (UNII Band 8) – Ch. 207)



Plot 7-1215. LPI In-Band Emission Plot Antenna 4a (160MHz 802.11ax RU26 (UNII Band 8) – Ch. 207)



Plot 7-1214. LPI In-Band Emission Plot Antenna 4a (160MHz 802.11ax RU26 (UNII Band 8) – Ch. 207)

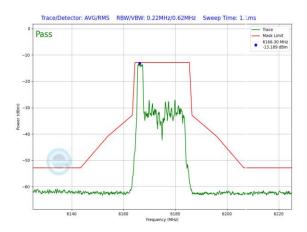


Plot 7-1216. LPI In-Band Emission Plot Antenna 4a (160MHz 802.11ax RU996x2 (UNII Band 8) – Ch. 207)

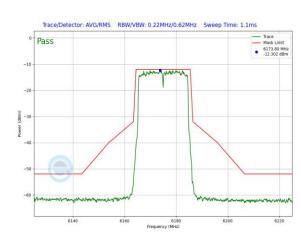
FCC ID: BCGA2926 IC: 579C-A2926	element	MEASUREMENT REPORT (CERTIFICATION)	Approved by: Technical Manager
Test Report S/N:	Test Dates:	EUT Type:	Dogo 245 of 600
1C2311270070-25.BCG	1/3/2024 - 2/28/2024	Tablet Device	Page 315 of 600



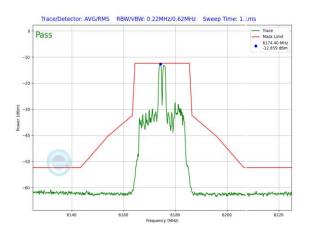
7.5.8 Antenna 2a LPI In-Band Emission Measurements



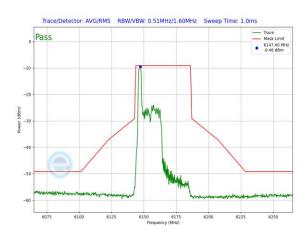
Plot 7-1217. LPI In-Band Emission Plot Antenna 2a (20MHz 802.11ax RU26 (UNII Band 5) – Ch. 45)



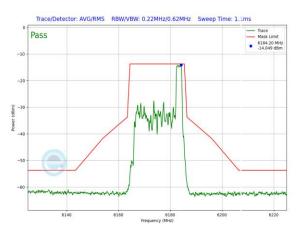
Plot 7-1220. LPI In-Band Emission Plot Antenna 2a (20MHz 802.11ax RU242 (UNII Band 5) – Ch. 45)



Plot 7-1218. LPI In-Band Emission Plot Antenna 2a (20MHz 802.11ax RU26 (UNII Band 5) – Ch. 45)



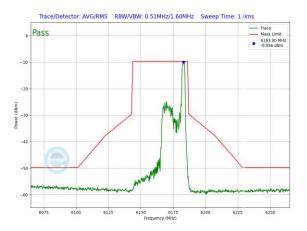
Plot 7-1221. LPI In-Band Emission Plot Antenna 2a (40MHz 802.11ax RU26 (UNII Band 5) – Ch. 43)



Plot 7-1219. LPI In-Band Emission Plot Antenna 2a (20MHz 802.11ax RU26 Plot 7-1222. LPI In-Band Emission Plot Antenna 2a (40MHz 802.11ax RU26 (UNII Band 5) – Ch. 45) (UNII Band 5) – Ch. 43)

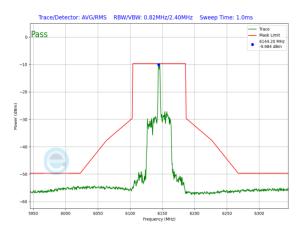
FCC ID: BCGA2926 IC: 579C-A2926	element	MEASUREMENT REPORT (CERTIFICATION)	Approved by: Technical Manager
Test Report S/N:	Test Dates:	EUT Type:	Dags 246 of 600
1C2311270070-25.BCG	1/3/2024 - 2/28/2024	Tablet Device	Page 316 of 600





Plot 7-1223. LPI In-Band Emission Plot Antenna 2a (40MHz 802.11ax RU26 (UNII Band 5) – Ch. 43)

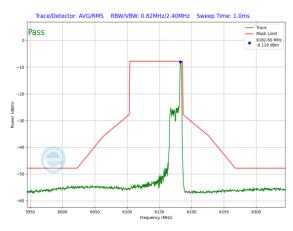
Plot 7-1226. LPI In-Band Emission Plot Antenna 2a (80MHz 802.11ax RU26 (UNII Band 5) – Ch. 39)



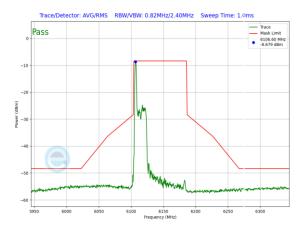
Trace/Detector: AVG/RMS RBW/VBW: 0.51MHz/1.60MHz Sweep Time: 1.0ms

Trace
Trac

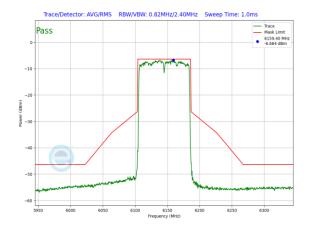
Plot 7-1224. LPI In-Band Emission Plot Antenna 2a (40MHz 802.11ax RU484 (UNII Band 5) – Ch. 43)



Plot 7-1227. LPI In-Band Emission Plot Antenna 2a (80MHz 802.11ax RU26 (UNII Band 5) – Ch. 39)



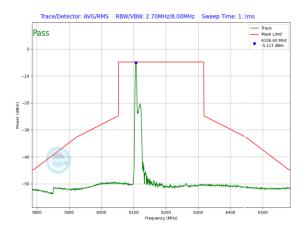
Plot 7-1225. LPI In-Band Emission Plot Antenna 2a (80MHz 802.11ax RU26 (UNII Band 5) – Ch. 39)



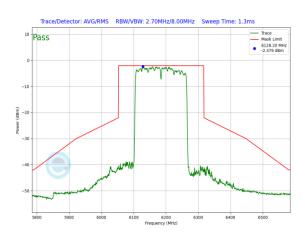
Plot 7-1228. LPI In-Band Emission Plot Antenna 2a (80MHz 802.11ax RU996 (UNII Band 5) – Ch. 39)

FCC ID: BCGA2926 IC: 579C-A2926	element MEASUREMENT REPORT (CERTIFICATION)		Approved by: Technical Manager
Test Report S/N:	Test Dates:	EUT Type:	Dags 247 of 600
1C2311270070-25.BCG	1/3/2024 - 2/28/2024	Tablet Device	Page 317 of 600

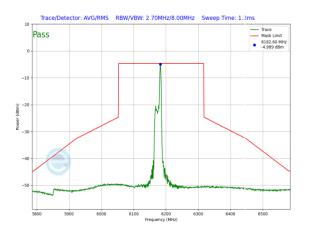




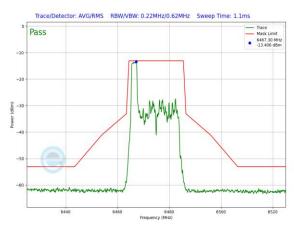
Plot 7-1229. LPI In-Band Emission Plot Antenna 2a (160MHz 802.11ax RU26 (UNII Band 5) – Ch. 47)



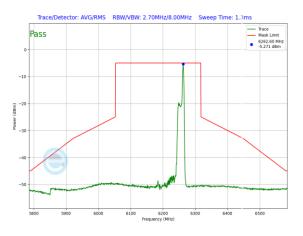
Plot 7-1232. LPI In-Band Emission Plot Antenna 2a (160MHz 802.11ax RU996x2 (UNII Band 5) – Ch. 47)



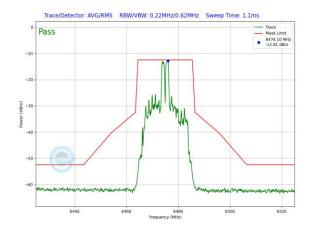
Plot 7-1230. LPI In-Band Emission Plot Antenna 2a (160MHz 802.11ax RU26 (UNII Band 5) - Ch. 47)



Plot 7-1233. LPI In-Band Emission Plot Antenna 2a (20MHz 802.11ax RU26 (UNII Band 6) – Ch. 105)



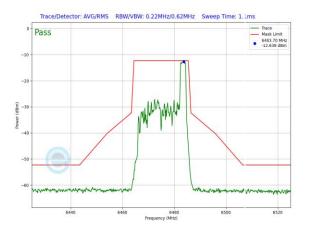
Plot 7-1231. LPI In-Band Emission Plot Antenna 2a (160MHz 802.11ax RU26 (UNII Band 5) – Ch. 47)



Plot 7-1234. LPI In-Band Emission Plot Antenna 2a (20MHz 802.11ax RU26 (UNII Band 6) – Ch. 105)

FCC ID: BCGA2926 IC: 579C-A2926	element MEASUREMENT REPORT (CERTIFICATION)		Approved by: Technical Manager
Test Report S/N:	Test Dates:	EUT Type:	Dags 240 of 600
1C2311270070-25.BCG	1/3/2024 - 2/28/2024	Tablet Device	Page 318 of 600

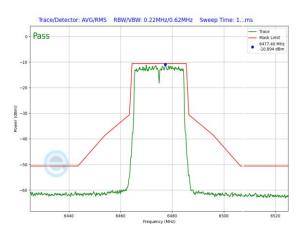


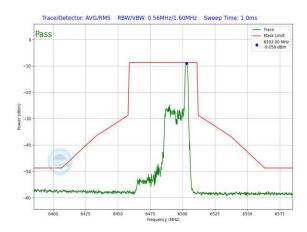


Trace/Detector: AVG/RMS RBW/VBW: 0.56MHz/1.60MHz Sweep Time: 1.0ms Pass

Plot 7-1235. LPI In-Band Emission Plot Antenna 2a (20MHz 802.11ax RU26 (UNII Band 6) – Ch. 105)

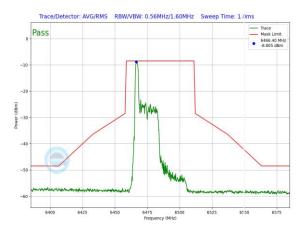
Plot 7-1238. LPI In-Band Emission Plot Antenna 2a (40MHz 802.11ax RU26 (UNII Band 6) – Ch. 107)

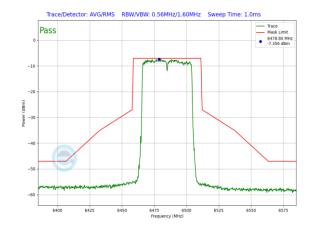




Plot 7-1236. LPI In-Band Emission Plot Antenna 2a (20MHz 802.11ax RU242 (UNII Band 6) - Ch. 105)

Plot 7-1239. LPI In-Band Emission Plot Antenna 2a (40MHz 802.11ax RU26 (UNII Band 6) - Ch. 107)



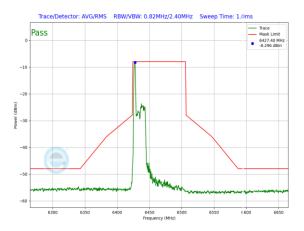


Plot 7-1237. LPI In-Band Emission Plot Antenna 2a (40MHz 802.11ax RU26 (UNII Band 6) - Ch. 107)

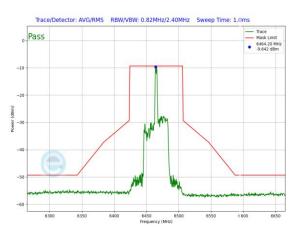
Plot 7-1240. LPI In-Band Emission Plot Antenna 2a (40MHz 802.11ax RU484 (UNII Band 6) - Ch. 107)

FCC ID: BCGA2926 IC: 579C-A2926	element MEASUREMENT REPORT (CERTIFICATION)		Approved by: Technical Manager
Test Report S/N:	Test Dates:	EUT Type:	Dags 240 of 600
1C2311270070-25.BCG	1/3/2024 - 2/28/2024	Tablet Device	Page 319 of 600

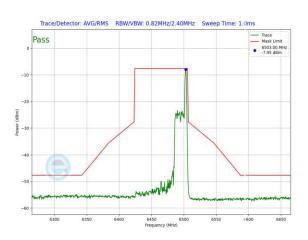




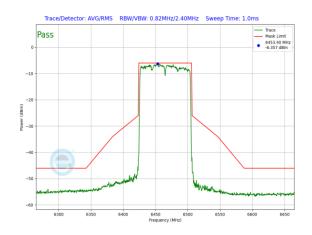
Plot 7-1241. LPI In-Band Emission Plot Antenna 2a (80MHz 802.11ax RU26 (UNII Band 6) – Ch. 103)



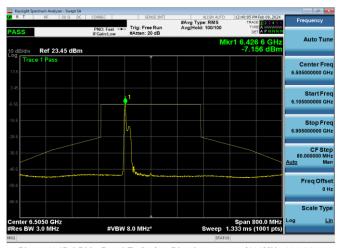
Plot 7-1242. LPI In-Band Emission Plot Antenna 2a (80MHz 802.11ax RU26 (UNII Band 6) – Ch. 103)



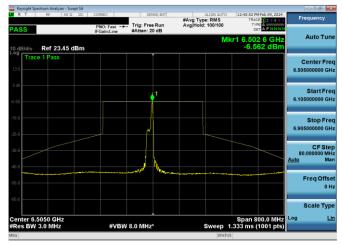
Plot 7-1243. LPI In-Band Emission Plot Antenna 2a (80MHz 802.11ax RU26 (UNII Band 6) – Ch. 103)



Plot 7-1244. LPI In-Band Emission Plot Antenna 2a (80MHz 802.11ax RU996 (UNII Band 6) – Ch. 103)



Plot 7-1245. LPI In-Band Emission Plot Antenna 2a (160MHz 802.11ax RU26 (UNII Band 6) – Ch. 111)



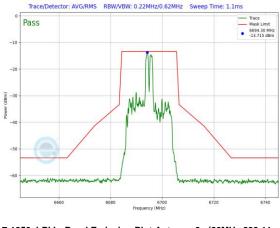
Plot 7-1246. LPI In-Band Emission Plot Antenna 2a (160MHz 802.11ax RU26 (UNII Band 6) – Ch. 111)

FCC ID: BCGA2926 IC: 579C-A2926	element	MEASUREMENT REPORT (CERTIFICATION)	Approved by: Technical Manager
Test Report S/N:	Test Dates:	EUT Type:	Down 220 of 600
1C2311270070-25.BCG	1/3/2024 - 2/28/2024	Tablet Device	Page 320 of 600





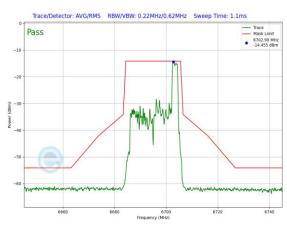
Plot 7-1247. LPI In-Band Emission Plot Antenna 2a (160MHz 802.11ax RU26 (UNII Band 6) – Ch. 111)



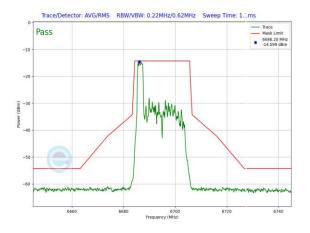
Plot 7-1250. LPI In-Band Emission Plot Antenna 2a (20MHz 802.11ax RU26 (UNII Band 7) – Ch. 149)



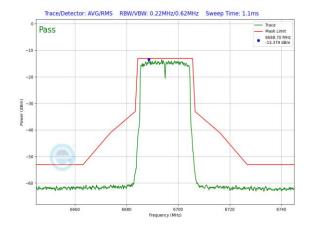
Plot 7-1248. LPI In-Band Emission Plot Antenna 2a (160MHz 802.11ax RU996x2 (UNII Band 6) – Ch. 111)



Plot 7-1251. LPI In-Band Emission Plot Antenna 2a (20MHz 802.11ax RU26 (UNII Band 7) – Ch. 149)



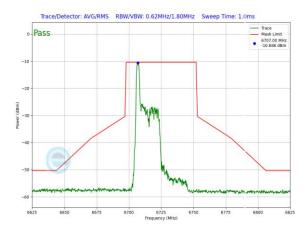
Plot 7-1249. LPI In-Band Emission Plot Antenna 2a (20MHz 802.11ax RU26 (UNII Band 7) – Ch. 149)



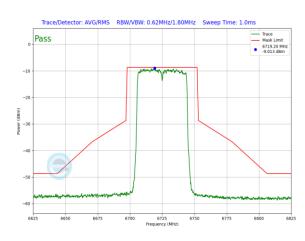
Plot 7-1252. LPI In-Band Emission Plot Antenna 2a (20MHz 802.11ax RU242 (UNII Band 7) – Ch. 149)

FCC ID: BCGA2926 IC: 579C-A2926	element	MEASUREMENT REPORT (CERTIFICATION)	Approved by: Technical Manager
Test Report S/N:	Test Dates:	EUT Type:	Dogg 204 of 600
1C2311270070-25.BCG	1/3/2024 - 2/28/2024	Tablet Device	Page 321 of 600

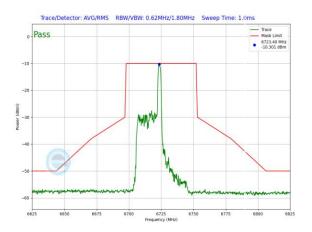




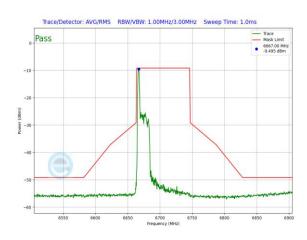
Plot 7-1253. LPI In-Band Emission Plot Antenna 2a (40MHz 802.11ax RU26 (UNII Band 7) – Ch. 155)



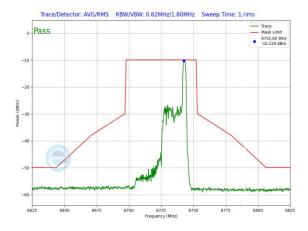
Plot 7-1256. LPI In-Band Emission Plot Antenna 2a (40MHz 802.11ax RU484 (UNII Band 7) – Ch. 155)



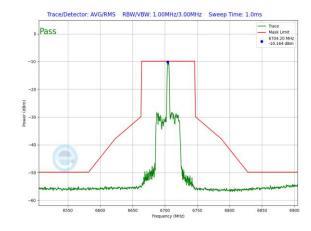
Plot 7-1254. LPI In-Band Emission Plot Antenna 2a (40MHz 802.11ax RU26 (UNII Band 7) - Ch. 155)



Plot 7-1257. LPI In-Band Emission Plot Antenna 2a (80MHz 802.11ax RU26 (UNII Band 7) - Ch. 151)



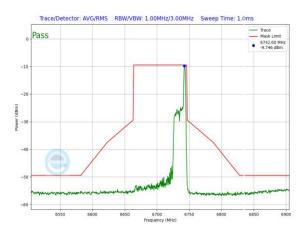
(UNII Band 7) - Ch. 155)



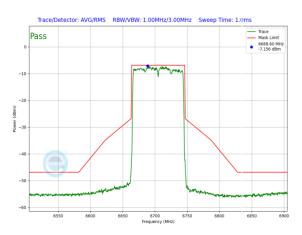
Plot 7-1255. LPI In-Band Emission Plot Antenna 2a (40MHz 802.11ax RU26 Plot 7-1258. LPI In-Band Emission Plot Antenna 2a (80MHz 802.11ax RU26 (UNII Band 7) - Ch. 151)

FCC ID: BCGA2926 IC: 579C-A2926	element	MEASUREMENT REPORT (CERTIFICATION)	Approved by: Technical Manager
Test Report S/N:	Test Dates:	EUT Type:	Dogg 222 of 600
1C2311270070-25.BCG	1/3/2024 - 2/28/2024	Tablet Device	Page 322 of 600

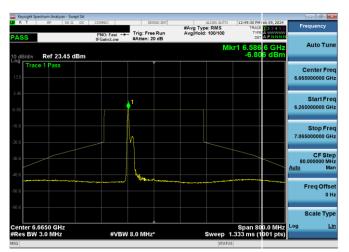




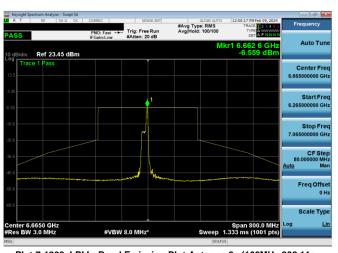
Plot 7-1259. LPI In-Band Emission Plot Antenna 2a (80MHz 802.11ax RU26 (UNII Band 7) – Ch. 151)



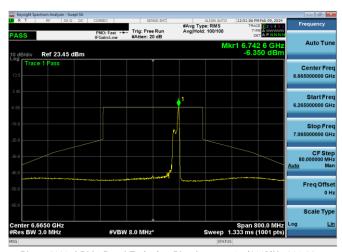
Plot 7-1260. LPI In-Band Emission Plot Antenna 2a (80MHz 802.11ax RU996 (UNII Band 7) – Ch. 151)



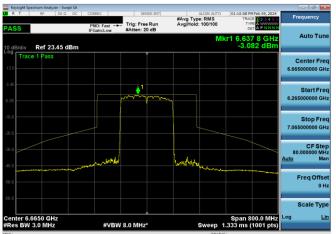
Plot 7-1261. LPI In-Band Emission Plot Antenna 2a (160MHz 802.11ax RU26 (UNII Band 7) – Ch. 143)



Plot 7-1262. LPI In-Band Emission Plot Antenna 2a (160MHz 802.11ax RU26 (UNII Band 7) – Ch. 143)



Plot 7-1263. LPI In-Band Emission Plot Antenna 2a (160MHz 802.11ax RU26 (UNII Band 7) – Ch. 143)



Plot 7-1264. LPI In-Band Emission Plot Antenna 2a (160MHz 802.11ax RU996x2 (UNII Band 7) – Ch. 143)

FCC ID: BCGA2926 IC: 579C-A2926	element	MEASUREMENT REPORT (CERTIFICATION)	Approved by: Technical Manager
Test Report S/N:	Test Dates:	EUT Type:	Dogg 202 of 600
1C2311270070-25.BCG	1/3/2024 - 2/28/2024	Tablet Device	Page 323 of 600