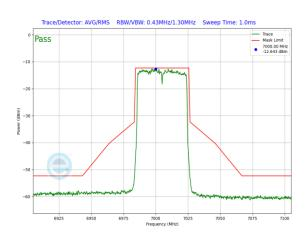
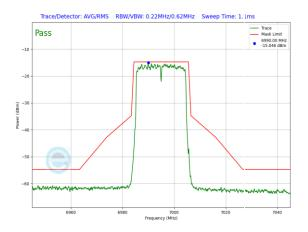


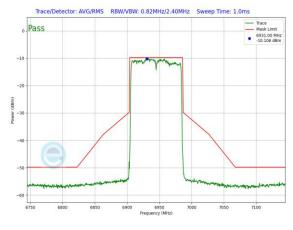
Plot 7-993. LPI In-Band Emission Plot SDM Primary Antenna WF5B (20MHz 802.11ax (UNII Band 8) – Ch. 209, MCS4)



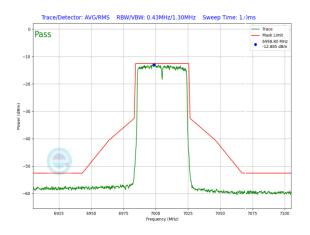
Plot 7-996. LPI In-Band Emission Plot SDM Primary Antenna 4a (40MHz 802.11ax (UNII Band 8) – Ch. 211, MCS4)



Plot 7-994. LPI In-Band Emission Plot SDM Primary Antenna 4a (20MHz 802.11ax (UNII Band 8) - Ch. 209, MCS4)



Plot 7-997. LPI In-Band Emission Plot SDM Primary Antenna WF5B (80MHz 802.11ax (UNII Band 8) – Ch. 199, MCS4)



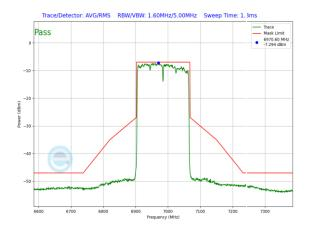
Plot 7-995. LPI In-Band Emission Plot SDM Primary Antenna WF5B (40MHz 802.11ax (UNII Band 8) – Ch. 211, MCS4)




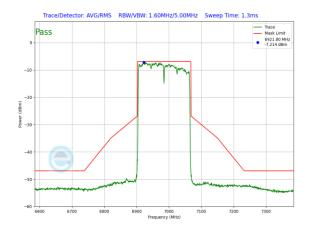
Plot 7-998. LPI In-Band Emission Plot SDM Primary Antenna 4a (80MHz 802.11ax (UNII Band 8) – Ch. 199, MCS4)

FCC ID: BCGA2926 IC: 579C-A2926	element	MEASUREMENT REPORT (CERTIFICATION)	Approved by: Technical Manager
Test Report S/N:	Test Dates:	EUT Type:	Page 298 of 511
1C2311270070-24-R1.BCG	11/30/2023 - 04/05/2024	Tablet Device	Fage 290 01 511







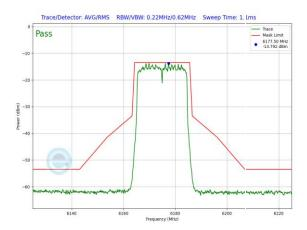


Plot 7-1000. LPI In-Band Emission Plot SDM Primary Antenna 4a (160MHz 802.11ax (UNII Band 8) – Ch. 207, MCS4)

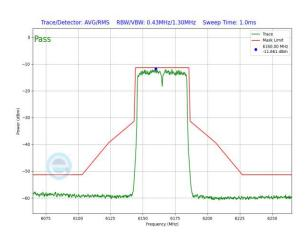
FCC ID: BCGA2926 IC: 579C-A2926	element	MEASUREMENT REPORT (CERTIFICATION)	Approved by: Technical Manager
Test Report S/N:	Test Dates:	EUT Type:	Page 299 of 511
1C2311270070-24-R1.BCG	11/30/2023 - 04/05/2024	Tablet Device	Fage 299 01 511



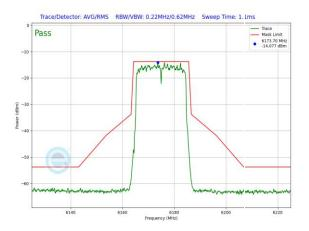
High Data Rate



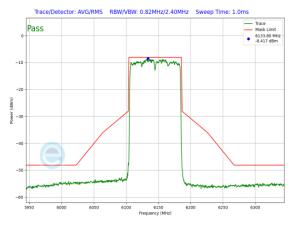
Plot 7-1001. LPI In-Band Emission Plot SDM Primary Antenna WF5B (20MHz 802.11ax (UNII Band 5) - Ch. 45, MCS11)



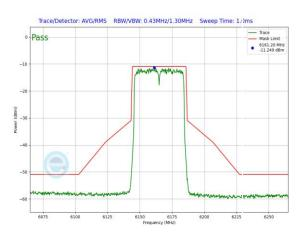
Plot 7-1004. LPI In-Band Emission Plot SDM Primary Antenna 4a (40MHz 802.11ax (UNII Band 5) – Ch. 43, MCS11)



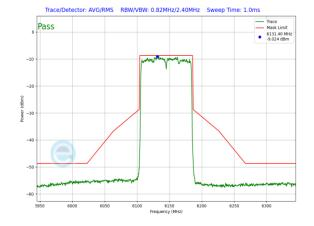
Plot 7-1002. LPI In-Band Emission Plot SDM Primary Antenna 4a (20MHz 802.11ax (UNII Band 5) – Ch. 45, MCS11)



Plot 7-1005. LPI In-Band Emission Plot SDM Primary Antenna WF5B (80MHz 802.11ax (UNII Band 5) – Ch. 39, MCS11)



Plot 7-1003. LPI In-Band Emission Plot SDM Primary Antenna WF5B (40MHz 802.11ax (UNII Band 5) – Ch. 43, MCS11)



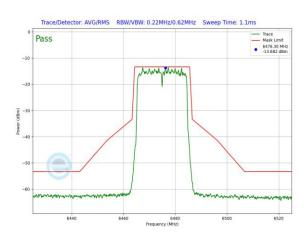
Plot 7-1006. LPI In-Band Emission Plot SDM Primary Antenna 4a (80MHz 802.11ax (UNII Band 5) – Ch. 39, MCS11)

FCC ID: BCGA2926 IC: 579C-A2926	element	MEASUREMENT REPORT (CERTIFICATION)	Approved by: Technical Manager
Test Report S/N:	Test Dates:	EUT Type:	Page 300 of 511
1C2311270070-24-R1.BCG	11/30/2023 - 04/05/2024	Tablet Device	raye 300 01511

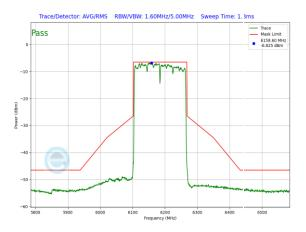




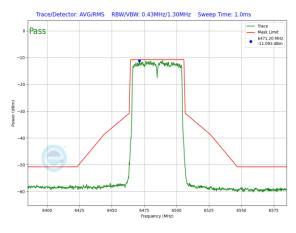
Plot 7-1007. LPI In-Band Emission Plot SDM Primary Antenna WF5B (160MHz 802.11ax (UNII Band 5) – Ch. 47, MCS11)



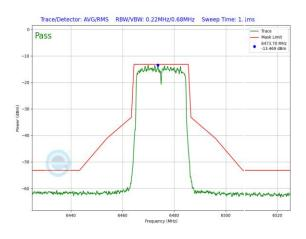
Plot 7-1010. LPI In-Band Emission Plot SDM Primary Antenna 4a (20MHz 802.11ax (UNII Band 6) – Ch. 105, MCS11)



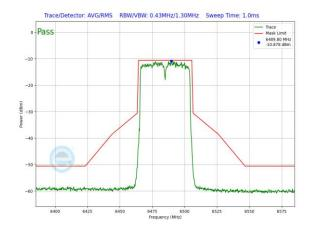
Plot 7-1008. LPI In-Band Emission Plot SDM Primary Antenna 4a (160MHz 802.11ax (UNII Band 5) – Ch. 47, MCS11)



Plot 7-1011. LPI In-Band Emission Plot SDM Primary Antenna WF5B (40MHz 802.11ax (UNII Band 6) - Ch. 107, MCS11)



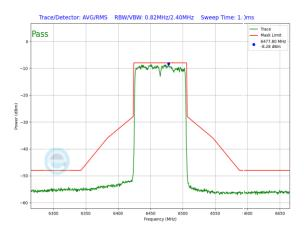
Plot 7-1009. LPI In-Band Emission Plot SDM Primary Antenna WF5B (20MHz 802.11ax (UNII Band 6) – Ch. 105, MCS11)



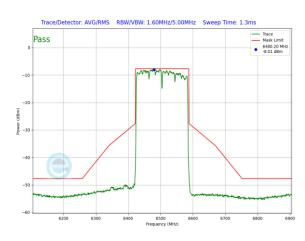
Plot 7-1012. LPI In-Band Emission Plot SDM Primary Antenna 4a (40MHz 802.11ax (UNII Band 6) – Ch. 107, MCS11)

FCC ID: BCGA2926 IC: 579C-A2926	element	MEASUREMENT REPORT (CERTIFICATION)	Approved by: Technical Manager
Test Report S/N:	Test Dates:	EUT Type:	Page 301 of 511
1C2311270070-24-R1.BCG	11/30/2023 - 04/05/2024	Tablet Device	Page 301 01 311

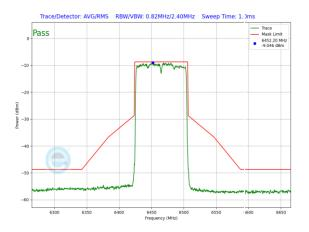




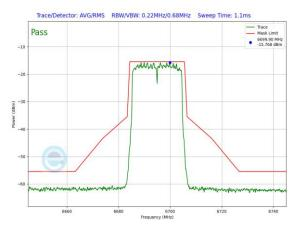
Plot 7-1013. LPI In-Band Emission Plot SDM Primary Antenna WF5B (80MHz 802.11ax (UNII Band 6) – Ch. 103, MCS11)



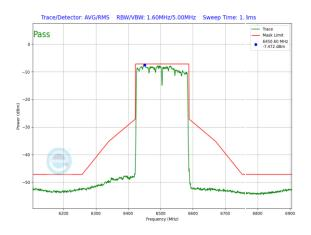
Plot 7-1016. LPI In-Band Emission Plot SDM Primary Antenna 4a (160MHz 802.11ax (UNII Band 6) – Ch. 111, MCS11)



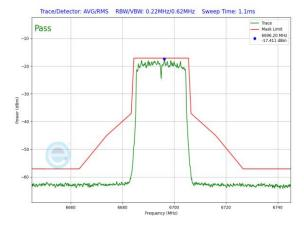
Plot 7-1014. LPI In-Band Emission Plot SDM Primary Antenna 4a (80MHz 802.11ax (UNII Band 6) – Ch. 103, MCS11)



Plot 7-1017. LPI In-Band Emission Plot SDM Primary Antenna WF5B (20MHz 802.11ax (UNII Band 7) - Ch. 149, MCS11)



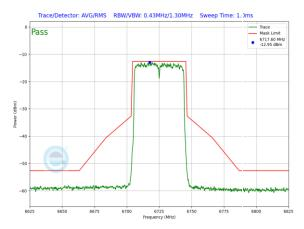
Plot 7-1015. LPI In-Band Emission Plot SDM Primary Antenna WF5B (160MHz 802.11ax (UNII Band 6) – Ch. 111, MCS11)



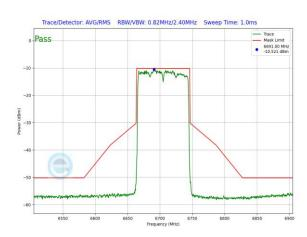
Plot 7-1018. LPI In-Band Emission Plot SDM Primary Antenna 4a (20MHz 802.11ax (UNII Band 7) – Ch. 149, MCS11)

FCC ID: BCGA2926 IC: 579C-A2926	element	MEASUREMENT REPORT (CERTIFICATION)	Approved by: Technical Manager
Test Report S/N:	Test Dates:	EUT Type:	Page 302 of 511
1C2311270070-24-R1.BCG	11/30/2023 - 04/05/2024	Tablet Device	Fage 302 01 511

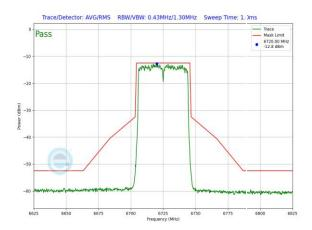




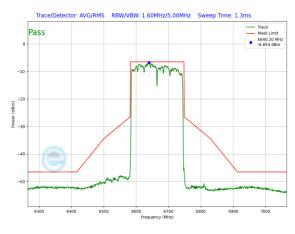
Plot 7-1019. LPI In-Band Emission Plot SDM Primary Antenna WF5B (40MHz 802.11ax (UNII Band 7) – Ch. 155, MCS11)



Plot 7-1022. LPI In-Band Emission Plot SDM Primary Antenna 4a (80MHz 802.11ax (UNII Band 7) – Ch. 151, MCS11)



Plot 7-1020. LPI In-Band Emission Plot SDM Primary Antenna 4a (40MHz 802.11ax (UNII Band 7) – Ch. 155, MCS11)



Plot 7-1023. LPI In-Band Emission Plot SDM Primary Antenna WF5B (160MHz 802.11ax (UNII Band 7) – Ch. 143, MCS11)



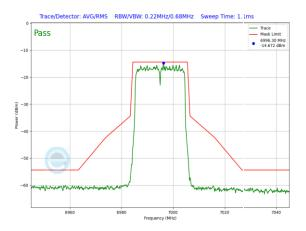
Plot 7-1021. LPI In-Band Emission Plot SDM Primary Antenna WF5B (80MHz 802.11ax (UNII Band 7) – Ch. 151, MCS11)



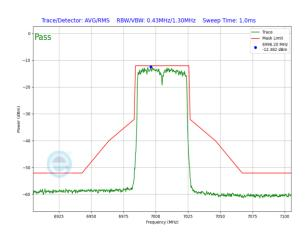
Plot 7-1024. LPI In-Band Emission Plot SDM Primary Antenna 4a (160MHz 802.11ax (UNII Band 7) – Ch. 143, MCS11)

FCC ID: BCGA2926 IC: 579C-A2926	element	MEASUREMENT REPORT (CERTIFICATION)	Approved by: Technical Manager
Test Report S/N:	Test Dates:	EUT Type:	Page 303 of 511
1C2311270070-24-R1.BCG	11/30/2023 - 04/05/2024	Tablet Device	Page 303 01 511

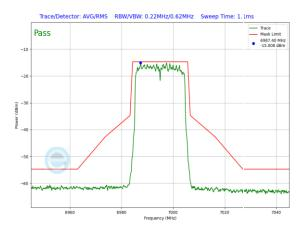




Plot 7-1025. LPI In-Band Emission Plot SDM Primary Antenna WF5B (20MHz 802.11ax (UNII Band 8) – Ch. 209, MCS11)



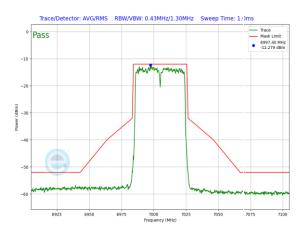
Plot 7-1028. LPI In-Band Emission Plot SDM Primary Antenna 4a (40MHz 802.11ax (UNII Band 8) – Ch. 211, MCS11)



Plot 7-1026. LPI In-Band Emission Plot SDM Primary Antenna 4a (20MHz 802.11ax (UNII Band 8) – Ch. 209, MCS11)



Plot 7-1029. LPI In-Band Emission Plot SDM Primary Antenna WF5B (80MHz 802.11ax (UNII Band 8) - Ch. 199, MCS11)



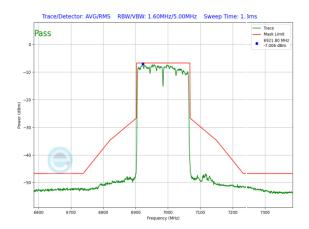
Plot 7-1027. LPI In-Band Emission Plot SDM Primary Antenna WF5B (40MHz 802.11ax (UNII Band 8) – Ch. 211, MCS11)



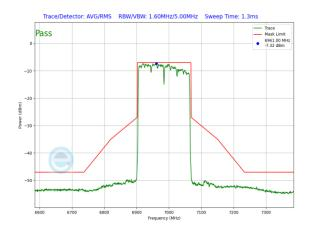
Plot 7-1030. LPI In-Band Emission Plot SDM Primary Antenna 4a (80MHz 802.11ax (UNII Band 8) – Ch. 199, MCS11)

FCC ID: BCGA2926 IC: 579C-A2926	element	MEASUREMENT REPORT (CERTIFICATION)	Approved by: Technical Manager
Test Report S/N:	Test Dates:	EUT Type:	Page 304 of 511
1C2311270070-24-R1.BCG	11/30/2023 - 04/05/2024	Tablet Device	Fage 304 01 511







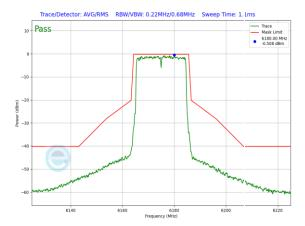


Plot 7-1032. LPI In-Band Emission Plot SDM Primary Antenna 4a (160MHz 802.11ax (UNII Band 8) – Ch. 207, MCS11)

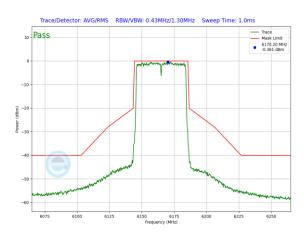
FCC ID: BCGA2926 IC: 579C-A2926	element	MEASUREMENT REPORT (CERTIFICATION)	Approved by: Technical Manager
Test Report S/N:	Test Dates:	EUT Type:	Page 305 of 511
1C2311270070-24-R1.BCG	11/30/2023 - 04/05/2024	Tablet Device	rage 303 01 511



Low Data Rate



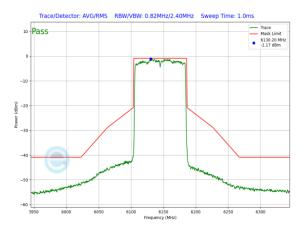
Plot 7-1033. SP In-Band Emission Plot CDD Primary Antenna WF5B (20MHz 802.11ax (UNII Band 5) – Ch. 45, MCS2)



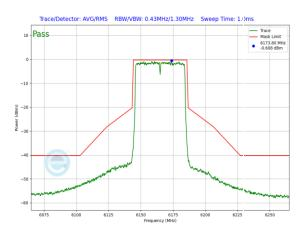
Plot 7-1036. SP In-Band Emission Plot CDD Primary Antenna 4a (40MHz 802.11ax (UNII Band 5) – Ch. 43, MCS2)



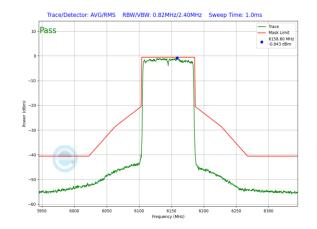
Plot 7-1034. SP In-Band Emission Plot CDD Primary Antenna 4a (20MHz 802.11ax (UNII Band 5) – Ch. 45, MCS2)



Plot 7-1037. SP In-Band Emission Plot CDD Primary Antenna WF5B (80MHz 802.11ax (UNII Band 5) – Ch. 39, MCS2)



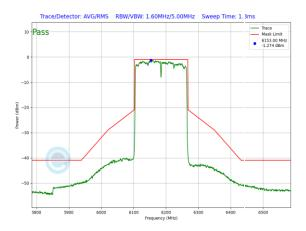
Plot 7-1035. SP In-Band Emission Plot CDD Primary Antenna WF5B (40MHz 802.11ax (UNII Band 5) – Ch. 43, MCS2)



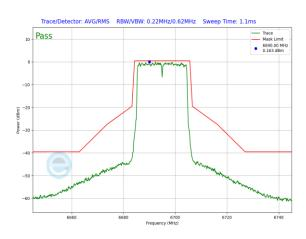
Plot 7-1038. SP In-Band Emission Plot CDD Primary Antenna 4a (80MHz 802.11ax (UNII Band 5) – Ch. 39, MCS2)

FCC ID: BCGA2926 IC: 579C-A2926	element	MEASUREMENT REPORT (CERTIFICATION)	Approved by: Technical Manager
Test Report S/N:	Test Dates:	EUT Type:	Page 306 of 511
1C2311270070-24-R1.BCG	11/30/2023 - 04/05/2024	Tablet Device	rage 300 01511





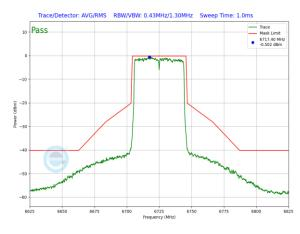
Plot 7-1039. SP In-Band Emission Plot CDD Primary Antenna WF5B (160MHz 802.11ax (UNII Band 5) – Ch. 47, MCS2)



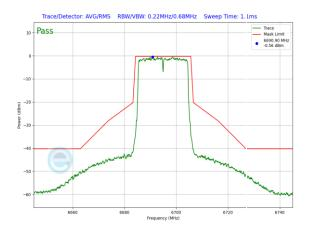
Plot 7-1042. SP In-Band Emission Plot CDD Primary Antenna 4a (20MHz 802.11ax (UNII Band 7) – Ch. 149, MCS2)



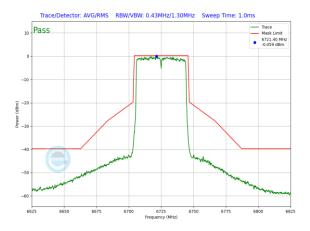
Plot 7-1040. SP In-Band Emission Plot CDD Primary Antenna 4a (160MHz 802.11ax (UNII Band 5) – Ch. 47, MCS2)



Plot 7-1043. SP In-Band Emission Plot CDD Primary Antenna WF5B (40MHz 802.11ax (UNII Band 7) – Ch. 155, MCS2)



Plot 7-1041. SP In-Band Emission Plot CDD Primary Antenna WF5B (20MHz 802.11ax (UNII Band 7) – Ch. 149, MCS2)



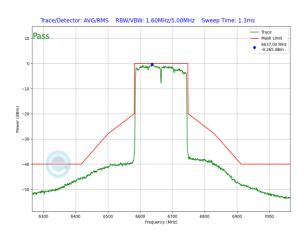
Plot 7-1044. SP In-Band Emission Plot CDD Primary Antenna 4a (40MHz 802.11ax (UNII Band 7) – Ch. 155, MCS2)

FCC ID: BCGA2926 IC: 579C-A2926	element	MEASUREMENT REPORT (CERTIFICATION)	Approved by: Technical Manager
Test Report S/N:	Test Dates:	EUT Type:	Page 307 of 511
1C2311270070-24-R1.BCG	11/30/2023 - 04/05/2024	Tablet Device	Page 307 01 511

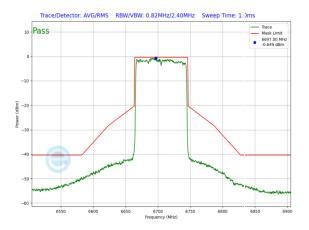




Plot 7-1045. SP In-Band Emission Plot CDD Primary Antenna WF5B (80MHz 802.11ax (UNII Band 7) – Ch. 151, MCS2)



Plot 7-1047. SP In-Band Emission Plot CDD Primary Antenna WF5B (160MHz 802.11ax (UNII Band 7) – Ch. 143, MCS2)



Plot 7-1046. SP In-Band Emission Plot CDD Primary Antenna 4a (80MHz 802.11ax (UNII Band 7) – Ch. 151, MCS2)

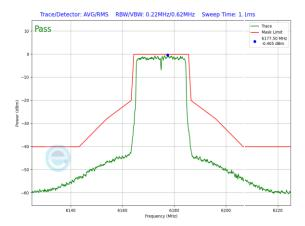


Plot 7-1048. SP In-Band Emission Plot CDD Primary Antenna 4a (160MHz 802.11ax (UNII Band 7) – Ch. 143, MCS2)

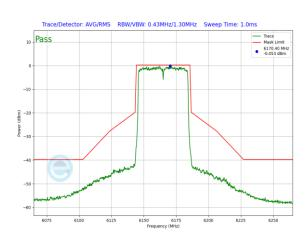
FCC ID: BCGA2926 IC: 579C-A2926	element	MEASUREMENT REPORT (CERTIFICATION)	Approved by: Technical Manager
Test Report S/N:	Test Dates:	EUT Type:	Page 308 of 511
1C2311270070-24-R1.BCG	11/30/2023 - 04/05/2024	Tablet Device	Page 306 01 511



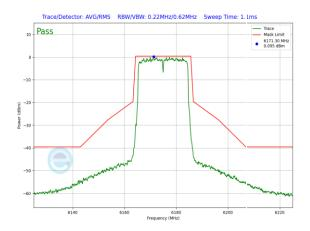
Mid Data Rate



Plot 7-1049. SP In-Band Emission Plot CDD Primary Antenna WF5B (20MHz 802.11ax (UNII Band 5) – Ch. 45, MCS4)



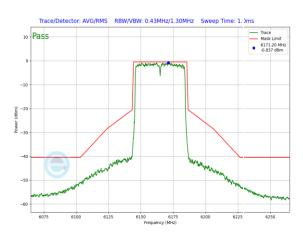
Plot 7-1052. SP In-Band Emission Plot CDD Primary Antenna 4a (40MHz 802.11ax (UNII Band 5) - Ch. 43, MCS4)



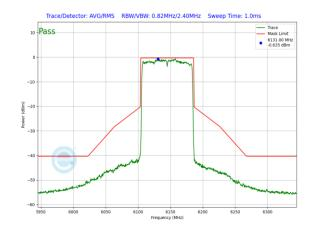
Plot 7-1050. SP In-Band Emission Plot CDD Primary Antenna 4a (20MHz 802.11ax (UNII Band 5) – Ch. 45, MCS4)



Plot 7-1053. SP In-Band Emission Plot CDD Primary Antenna WF5B (80MHz 802.11ax (UNII Band 5) – Ch. 39, MCS4)



Plot 7-1051. SP In-Band Emission Plot CDD Primary Antenna WF5B (40MHz 802.11ax (UNII Band 5) – Ch. 43, MCS4)



Plot 7-1054. SP In-Band Emission Plot CDD Primary Antenna 4a (80MHz 802.11ax (UNII Band 5) – Ch. 39, MCS4)

FCC ID: BCGA2926 IC: 579C-A2926	element	MEASUREMENT REPORT (CERTIFICATION)	Approved by: Technical Manager
Test Report S/N:	Test Dates:	EUT Type:	Page 309 of 511
1C2311270070-24-R1.BCG	11/30/2023 - 04/05/2024	Tablet Device	rage 309 01 511

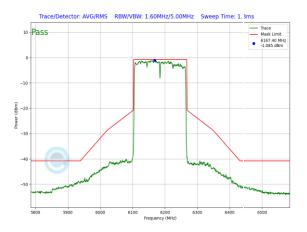




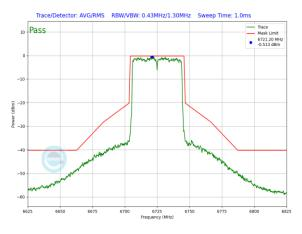
Plot 7-1055. SP In-Band Emission Plot CDD Primary Antenna WF5B (160MHz 802.11ax (UNII Band 5) – Ch. 47, MCS4)



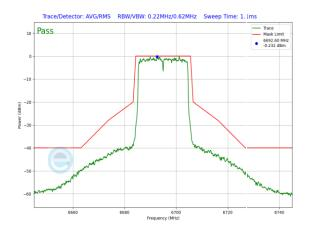
Plot 7-1058. SP In-Band Emission Plot CDD Primary Antenna 4a (20MHz 802.11ax (UNII Band 7) – Ch. 149, MCS4)



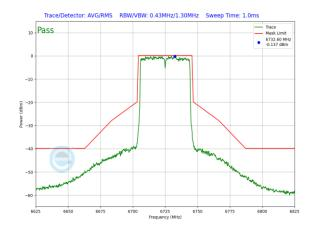
Plot 7-1056. SP In-Band Emission Plot CDD Primary Antenna 4a (160MHz 802.11ax (UNII Band 5) – Ch. 47, MCS4)



Plot 7-1059. SP In-Band Emission Plot CDD Primary Antenna WF5B (40MHz 802.11ax (UNII Band 7) – Ch. 155, MCS4)



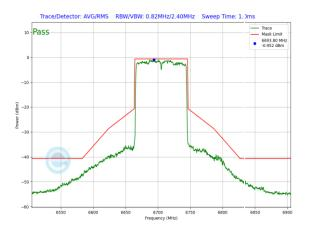
Plot 7-1057. SP In-Band Emission Plot CDD Primary Antenna WF5B (20MHz 802.11ax (UNII Band 7) – Ch. 149, MCS4)



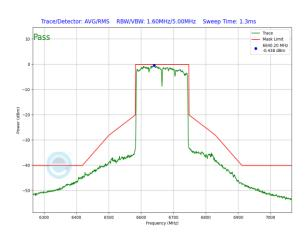
Plot 7-1060. SP In-Band Emission Plot CDD Primary Antenna 4a (40MHz 802.11ax (UNII Band 7) – Ch. 155, MCS4)

FCC ID: BCGA2926 IC: 579C-A2926	element	MEASUREMENT REPORT (CERTIFICATION)	Approved by: Technical Manager
Test Report S/N:	Test Dates:	EUT Type:	Page 310 of 511
1C2311270070-24-R1.BCG	11/30/2023 - 04/05/2024	Tablet Device	Page 310 01 311

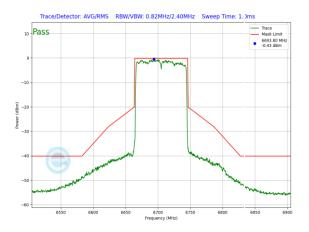




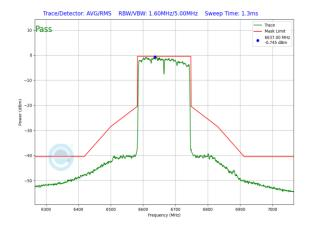
Plot 7-1061. SP In-Band Emission Plot CDD Primary Antenna WF5B (80MHz 802.11ax (UNII Band 7) – Ch. 151, MCS4)



Plot 7-1063. SP In-Band Emission Plot CDD Primary Antenna WF5B (160MHz 802.11ax (UNII Band 7) – Ch. 143, MCS4)



Plot 7-1062. SP In-Band Emission Plot CDD Primary Antenna 4a (80MHz 802.11ax (UNII Band 7) – Ch. 151, MCS4)

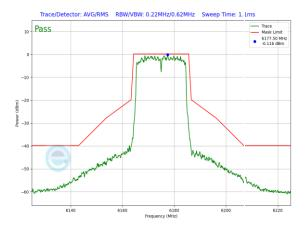


Plot 7-1064. SP In-Band Emission Plot CDD Primary Antenna 4a (160MHz 802.11ax (UNII Band 7) – Ch. 143, MCS4)

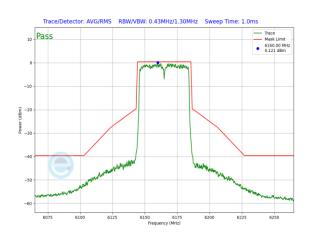
FCC ID: BCGA2926 IC: 579C-A2926	element MEASUREMENT REPORT (CERTIFICATION)		Approved by: Technical Manager
Test Report S/N:	Test Dates:	EUT Type:	Page 311 of 511
1C2311270070-24-R1.BCG	11/30/2023 - 04/05/2024	Tablet Device	Page 311 01511



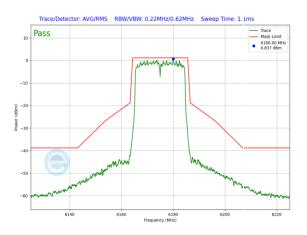
High Data Rate



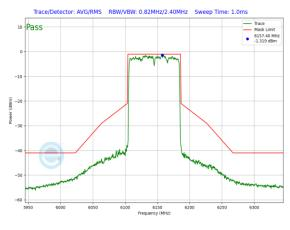
Plot 7-1065. SP In-Band Emission Plot CDD Primary Antenna WF5B (20MHz 802.11ax (UNII Band 5) – Ch. 45, MCS11)



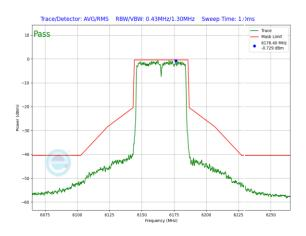
Plot 7-1068. SP In-Band Emission Plot CDD Primary Antenna 4a (40MHz 802.11ax (UNII Band 5) – Ch. 43, MCS11)



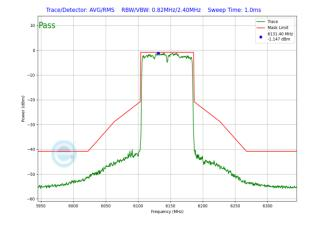
Plot 7-1066. SP In-Band Emission Plot CDD Primary Antenna 4a (20MHz 802.11ax (UNII Band 5) – Ch. 45, MCS11)



Plot 7-1069. SP In-Band Emission Plot CDD Primary Antenna WF5B (80MHz 802.11ax (UNII Band 5) - Ch. 39, MCS11)



Plot 7-1067. SP In-Band Emission Plot CDD Primary Antenna WF5B (40MHz 802.11ax (UNII Band 5) – Ch. 43, MCS11)



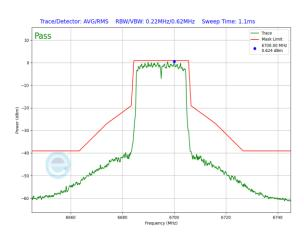
Plot 7-1070. SP In-Band Emission Plot CDD Primary Antenna 4a (80MHz 802.11ax (UNII Band 5) – Ch. 39, MCS11)

FCC ID: BCGA2926 IC: 579C-A2926	element	MEASUREMENT REPORT (CERTIFICATION)	Approved by: Technical Manager
Test Report S/N:	Test Dates:	EUT Type:	Page 312 of 511
1C2311270070-24-R1.BCG	11/30/2023 - 04/05/2024	Tablet Device	Fage 312 01 511





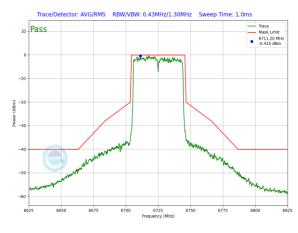
Plot 7-1071. SP In-Band Emission Plot CDD Primary Antenna WF5B (160MHz 802.11ax (UNII Band 5) – Ch. 47, MCS11)



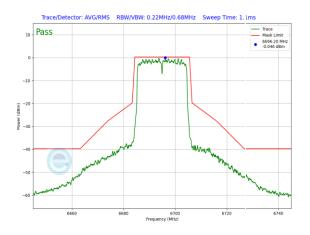
Plot 7-1074. SP In-Band Emission Plot CDD Primary Antenna 4a (20MHz 802.11ax (UNII Band 7) – Ch. 149, MCS11)



Plot 7-1072. SP In-Band Emission Plot CDD Primary Antenna 4a (160MHz 802.11ax (UNII Band 5) – Ch. 47, MCS11)



Plot 7-1075. SP In-Band Emission Plot CDD Primary Antenna WF5B (40MHz 802.11ax (UNII Band 7) - Ch. 155, MCS11)



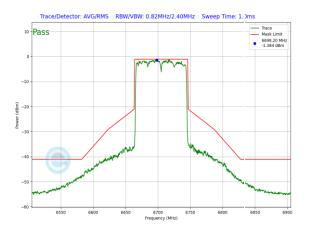
Plot 7-1073. SP In-Band Emission Plot CDD Primary Antenna WF5B (20MHz 802.11ax (UNII Band 7) – Ch. 149, MCS11)



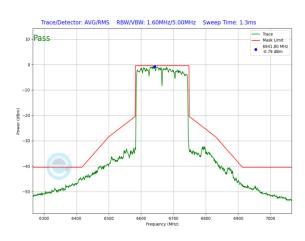
Plot 7-1076. SP In-Band Emission Plot CDD Primary Antenna 4a (40MHz 802.11ax (UNII Band 7) – Ch. 155, MCS11)

FCC ID: BCGA2926 IC: 579C-A2926	element	MEASUREMENT REPORT (CERTIFICATION)	Approved by: Technical Manager
Test Report S/N:	Test Dates:	EUT Type:	Page 313 of 511
1C2311270070-24-R1.BCG	11/30/2023 - 04/05/2024	Tablet Device	Page 313 01 511





Plot 7-1077. SP In-Band Emission Plot CDD Primary Antenna WF5B (80MHz 802.11ax (UNII Band 7) - Ch. 151, MCS11)



Plot 7-1079. SP In-Band Emission Plot CDD Primary Antenna WF5B (160MHz 802.11ax (UNII Band 7) – Ch. 143, MCS11)



Plot 7-1078. SP In-Band Emission Plot CDD Primary Antenna 4a (80MHz 802.11ax (UNII Band 7) – Ch. 151, MCS11)

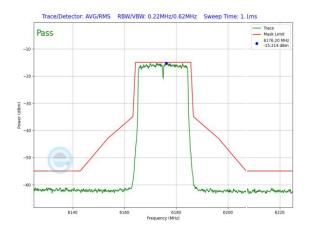


Plot 7-1080. SP In-Band Emission Plot CDD Primary Antenna 4a (160MHz 802.11ax (UNII Band 7) – Ch. 143, MCS11)

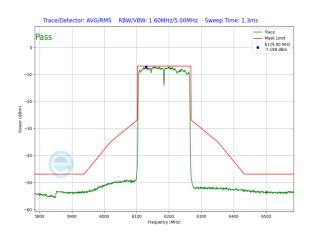
FCC ID: BCGA2926 IC: 579C-A2926	element	MEASUREMENT REPORT (CERTIFICATION)	Approved by: Technical Manager
Test Report S/N:	Test Dates:	EUT Type:	Page 314 of 511
1C2311270070-24-R1.BCG	11/30/2023 - 04/05/2024	Tablet Device	Fage 314 01 511



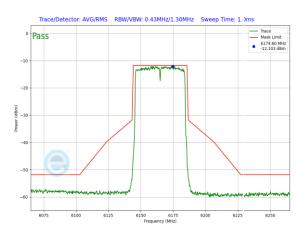
7.5.5 CDD/SDM Diversity In-Band Emission Measurements Low Data Rate



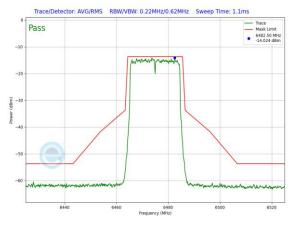
Plot 7-1081. LPI In-Band Emission Plot SDM Diversity Antenna 2a (20MHz 802.11ax (UNII Band 5) – Ch. 45, MCS2)



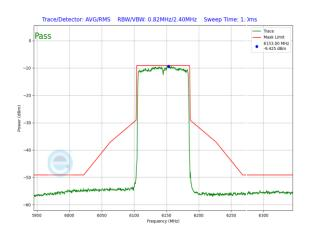
Plot 7-1084. LPI In-Band Emission Plot SDM Diversity Antenna 2a (160MHz 802.11ax (UNII Band 5) – Ch. 47, MCS2)



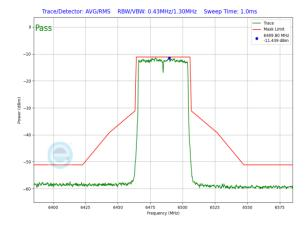
Plot 7-1082. LPI In-Band Emission Plot SDM Diversity Antenna 2a (40MHz 802.11ax (UNII Band 5) – Ch. 43, MCS2)



Plot 7-1085. LPI In-Band Emission Plot SDM Diversity Antenna 2a (20MHz 802.11ax (UNII Band 6) – Ch. 105, MCS2)



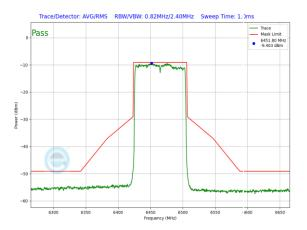
Plot 7-1083. LPI In-Band Emission Plot SDM Diversity Antenna 2a (80MHz 802.11ax (UNII Band 5) – Ch. 39, MCS2)



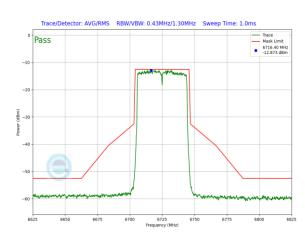
Plot 7-1086. LPI In-Band Emission Plot SDM Diversity Antenna 2a (40MHz 802.11ax (UNII Band 6) – Ch. 107, MCS2)

FCC ID: BCGA2926 IC: 579C-A2926	element	MEASUREMENT REPORT (CERTIFICATION)	Approved by: Technical Manager
Test Report S/N:	Test Dates:	EUT Type:	Page 315 of 511
1C2311270070-24-R1.BCG	11/30/2023 - 04/05/2024	Tablet Device	Page 313 01 311

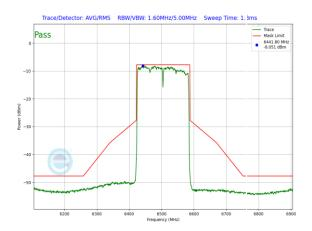




Plot 7-1087. LPI In-Band Emission Plot SDM Diversity Antenna 2a (80MHz 802.11ax (UNII Band 6) – Ch. 103, MCS2)



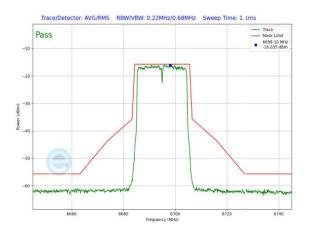
Plot 7-1090. LPI In-Band Emission Plot SDM Diversity Antenna 2a (40MHz 802.11ax (UNII Band 7) – Ch. 155, MCS2)



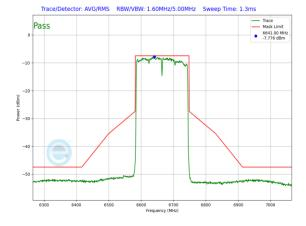
Plot 7-1088. LPI In-Band Emission Plot SDM Diversity Antenna 2a (160MHz 802.11ax (UNII Band 6) – Ch. 111, MCS2)



Plot 7-1091. LPI In-Band Emission Plot SDM Diversity Antenna 2a (80MHz 802.11ax (UNII Band 7) – Ch. 151, MCS2)



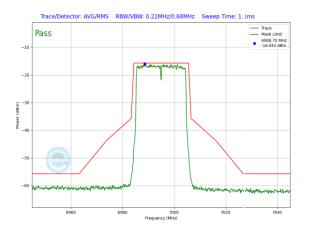
Plot 7-1089. LPI In-Band Emission Plot SDM Diversity Antenna 2a (20MHz 802.11ax (UNII Band 7) – Ch. 149, MCS2)



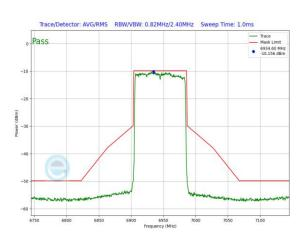
Plot 7-1092. LPI In-Band Emission Plot SDM Diversity Antenna 2a (160MHz 802.11ax (UNII Band 7) – Ch. 143, MCS2)

FCC ID: BCGA2926 IC: 579C-A2926	element	MEASUREMENT REPORT (CERTIFICATION)	Approved by: Technical Manager
Test Report S/N:	Test Dates:	EUT Type:	Page 316 of 511
1C2311270070-24-R1.BCG	11/30/2023 - 04/05/2024	Tablet Device	Page 316 01 311

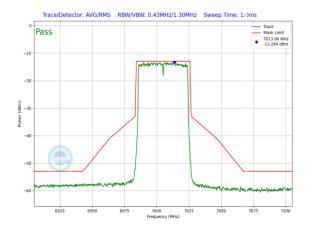




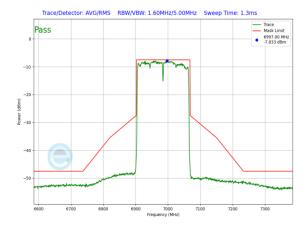
Plot 7-1093. LPI In-Band Emission Plot SDM Diversity Antenna 2a (20MHz 802.11ax (UNII Band 8) – Ch. 209, MCS2)



Plot 7-1095. LPI In-Band Emission Plot SDM Diversity Antenna 2a (80MHz 802.11ax (UNII Band 8) – Ch. 199, MCS2)



Plot 7-1094. LPI In-Band Emission Plot SDM Diversity Antenna 2a (40MHz 802.11ax (UNII Band 8) – Ch. 211, MCS2)

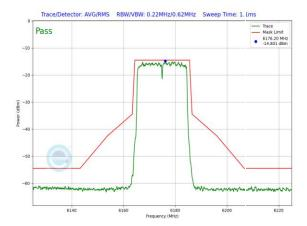


Plot 7-1096. LPI In-Band Emission Plot SDM Diversity Antenna 2a (160MHz 802.11ax (UNII Band 8) – Ch. 207, MCS2)

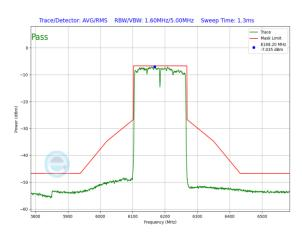
FCC ID: BCGA2926 IC: 579C-A2926	element	MEASUREMENT REPORT (CERTIFICATION)	Approved by: Technical Manager
Test Report S/N:	Test Dates:	EUT Type:	Page 317 of 511
1C2311270070-24-R1.BCG	11/30/2023 - 04/05/2024	Tablet Device	Page 317 01 311



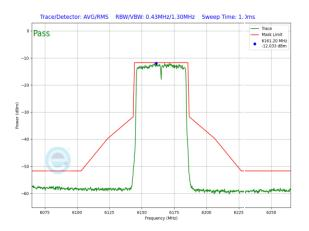
Mid Data Rate



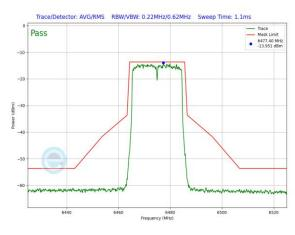
Plot 7-1097. LPI In-Band Emission Plot SDM Diversity Antenna 2a (20MHz 802.11ax (UNII Band 5) - Ch. 45, MCS4)



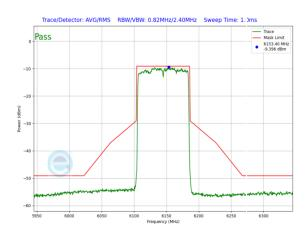
Plot 7-1100. LPI In-Band Emission Plot SDM Diversity Antenna 2a (160MHz 802.11ax (UNII Band 5) – Ch. 47, MCS4)



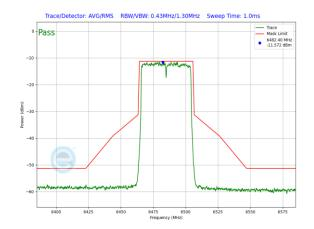
Plot 7-1098. LPI In-Band Emission Plot SDM Diversity Antenna 2a (40MHz 802.11ax (UNII Band 5) – Ch. 43, MCS4)



Plot 7-1101. LPI In-Band Emission Plot SDM Diversity Antenna 2a (20MHz 802.11ax (UNII Band 6) – Ch. 105, MCS4)



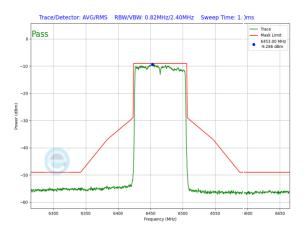
Plot 7-1099. LPI In-Band Emission Plot SDM Diversity Antenna 2a (80MHz 802.11ax (UNII Band 5) – Ch. 39, MCS4)



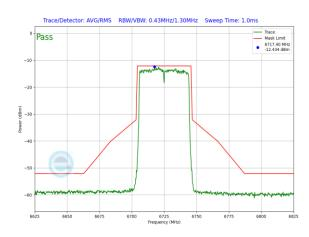
Plot 7-1102. LPI In-Band Emission Plot SDM Diversity Antenna 2a (40MHz 802.11ax (UNII Band 6) – Ch. 107, MCS4)

FCC ID: BCGA2926 IC: 579C-A2926	element	MEASUREMENT REPORT (CERTIFICATION)	Approved by: Technical Manager
Test Report S/N:	Test Dates:	EUT Type:	Page 318 of 511
1C2311270070-24-R1.BCG	11/30/2023 - 04/05/2024	Tablet Device	rage 310 01 511

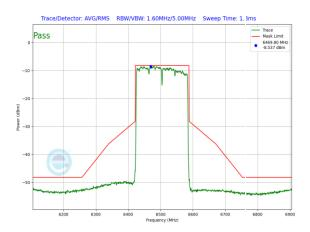




Plot 7-1103. LPI In-Band Emission Plot SDM Diversity Antenna 2a (80MHz 802.11ax (UNII Band 6) – Ch. 103, MCS4)



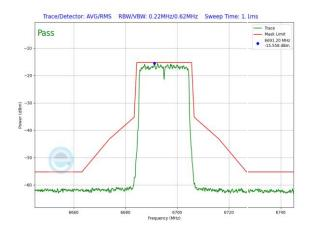
Plot 7-1106. LPI In-Band Emission Plot SDM Diversity Antenna 2a (40MHz 802.11ax (UNII Band 7) – Ch. 155, MCS4)



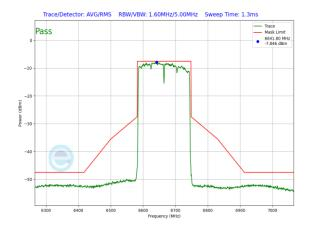
Plot 7-1104. LPI In-Band Emission Plot SDM Diversity Antenna 2a (160MHz 802.11ax (UNII Band 6) – Ch. 111, MCS4)



Plot 7-1107. LPI In-Band Emission Plot SDM Diversity Antenna 2a (80MHz 802.11ax (UNII Band 7) – Ch. 151, MCS4)



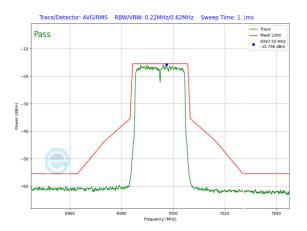
Plot 7-1105. LPI In-Band Emission Plot SDM Diversity Antenna 2a (20MHz 802.11ax (UNII Band 7) – Ch. 149, MCS4)



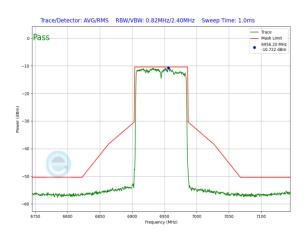
Plot 7-1108. LPI In-Band Emission Plot SDM Diversity Antenna 2a (160MHz 802.11ax (UNII Band 7) – Ch. 143, MCS4)

FCC ID: BCGA2926 IC: 579C-A2926	element	MEASUREMENT REPORT (CERTIFICATION)	Approved by: Technical Manager
Test Report S/N:	Test Dates:	EUT Type:	Page 319 of 511
1C2311270070-24-R1.BCG	11/30/2023 - 04/05/2024	Tablet Device	Fage 319 01 511

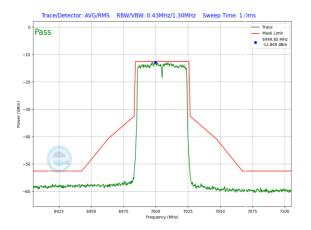




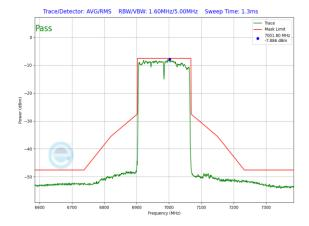
Plot 7-1109. LPI In-Band Emission Plot SDM Diversity Antenna 2a (20MHz 802.11ax (UNII Band 8) – Ch. 209, MCS4)



Plot 7-1111. LPI In-Band Emission Plot SDM Diversity Antenna 2a (80MHz 802.11ax (UNII Band 8) – Ch. 199, MCS4)



Plot 7-1110. LPI In-Band Emission Plot SDM Diversity Antenna 2a (40MHz 802.11ax (UNII Band 8) – Ch. 211, MCS4)

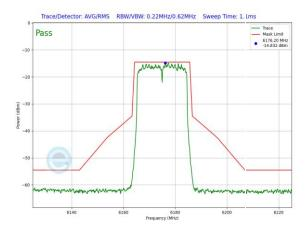


Plot 7-1112. LPI In-Band Emission Plot SDM Diversity Antenna 2a (160MHz 802.11ax (UNII Band 8) – Ch. 207, MCS4)

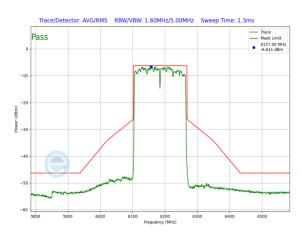
FCC ID: BCGA2926 IC: 579C-A2926	element	MEASUREMENT REPORT (CERTIFICATION)	Approved by: Technical Manager
Test Report S/N:	Test Dates:	EUT Type:	Page 320 of 511
1C2311270070-24-R1.BCG	11/30/2023 - 04/05/2024	Tablet Device	Fage 320 01 511



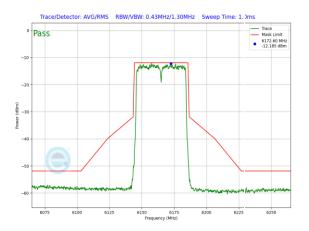
High Data Rate



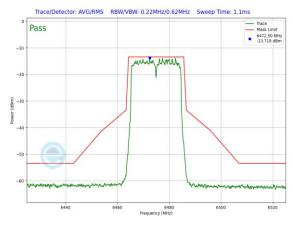
Plot 7-1113. LPI In-Band Emission Plot SDM Diversity Antenna 2a (20MHz 802.11ax (UNII Band 5) – Ch. 45, MCS11)



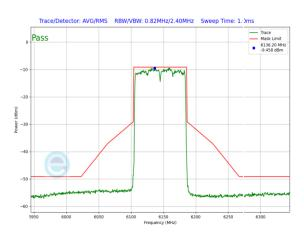
Plot 7-1116. LPI In-Band Emission Plot SDM Diversity Antenna 2a (160MHz 802.11ax (UNII Band 5) – Ch. 47, MCS11)



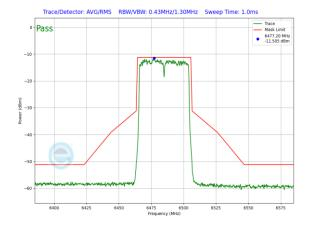
Plot 7-1114. LPI In-Band Emission Plot SDM Diversity Antenna 2a (40MHz 802.11ax (UNII Band 5) – Ch. 43, MCS11)



Plot 7-1117. LPI In-Band Emission Plot SDM Diversity Antenna 2a (20MHz 802.11ax (UNII Band 6) – Ch. 105, MCS11)



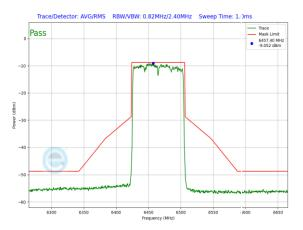
Plot 7-1115. LPI In-Band Emission Plot SDM Diversity Antenna 2a (80MHz 802.11ax (UNII Band 5) – Ch. 39, MCS11)



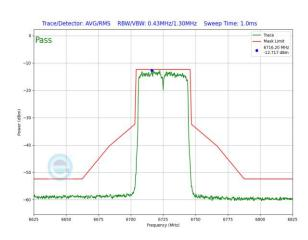
Plot 7-1118. LPI In-Band Emission Plot SDM Diversity Antenna 2a (40MHz 802.11ax (UNII Band 6) – Ch. 107, MCS11)

FCC ID: BCGA2926 IC: 579C-A2926	element	MEASUREMENT REPORT (CERTIFICATION)	Approved by: Technical Manager
Test Report S/N:	Test Dates:	EUT Type:	Page 321 of 511
1C2311270070-24-R1.BCG	11/30/2023 - 04/05/2024	Tablet Device	Fage 321 01 511

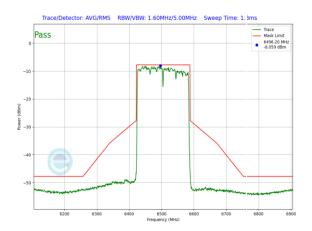




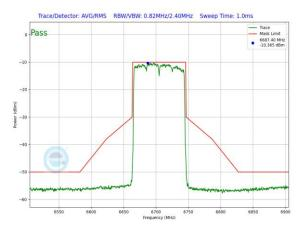
Plot 7-1119. LPI In-Band Emission Plot SDM Diversity Antenna 2a (80MHz 802.11ax (UNII Band 6) – Ch. 103, MCS11)



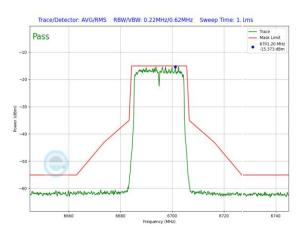
Plot 7-1122. LPI In-Band Emission Plot SDM Diversity Antenna 2a (40MHz 802.11ax (UNII Band 7) – Ch. 155, MCS11)



Plot 7-1120. LPI In-Band Emission Plot SDM Diversity Antenna 2a (160MHz 802.11ax (UNII Band 6) – Ch. 111, MCS11)



Plot 7-1123. LPI In-Band Emission Plot SDM Diversity Antenna 2a (80MHz 802.11ax (UNII Band 7) – Ch. 151, MCS11)



Plot 7-1121. LPI In-Band Emission Plot SDM Diversity Antenna 2a (20MHz 802.11ax (UNII Band 7) – Ch. 149, MCS11)



Plot 7-1124. LPI In-Band Emission Plot SDM Diversity Antenna 2a (160MHz 802.11ax (UNII Band 7) – Ch. 143, MCS11)

FCC ID: BCGA2926 IC: 579C-A2926	element	MEASUREMENT REPORT (CERTIFICATION)	Approved by: Technical Manager
Test Report S/N:	Test Dates:	EUT Type:	Page 322 of 511
1C2311270070-24-R1.BCG	11/30/2023 - 04/05/2024	Tablet Device	Page 322 01 511