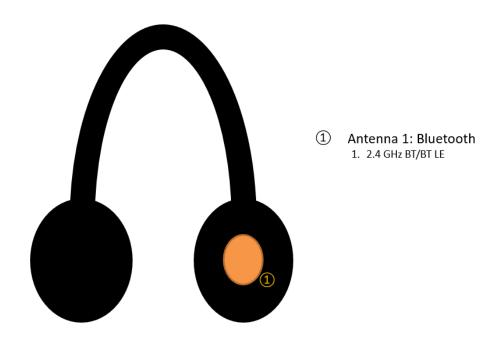


APPENDIX F: DUT ANTENNA DIAGRAM & SAR TEST SETUP PHOTOGRAPHS

FCC ID: BCGA2924	SAR EVALUATION REPORT	Approved by:
		Technical Manager
DUT Type:		APPENDIX: F
Wireless Headphones		Page 1 of 4






Note: Exact antenna dimensions and separation distances are shown in the Technical Descriptions in the FCC Filing.


Figure E-1
DUT Antenna Locations

FCC ID: BCGA2924	SAR EVALUATION REPORT	Approved by: Technical Manager
DUT Type:		APPENDIX: F Page 2 of 4
Wireless Headphones		Fage 2 01 4





SAR Test Setup Photo 1: Left Head SAR Cushion Side at 0.0 cm



FCC ID: BCGA2924	SAR EVALUATION REPORT	Approved by: Technical Manager
DUT Type: Wireless Headphones		APPENDIX: F Page 3 of 4





SAR Test Setup Photo 3: Bottom Edge Extremity SAR at 0.0 cm



SAR Test Setup Photo 4: Logo Extremity SAR at 0.0 cm

FCC ID: BCGA2924	SAR EVALUATION REPORT	Approved by: Technical Manager
DUT Type:		APPENDIX: F Page 4 of 4
Wireless Headphones		Faye 4 01 4