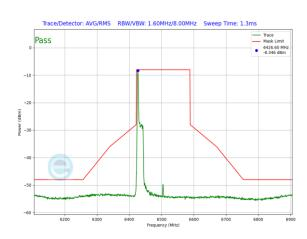
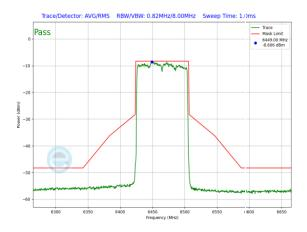


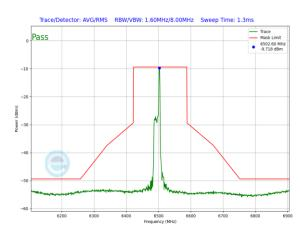
Plot 7-1335. LPI In-Band Emission Plot SDM Primary Antenna 3c (80MHz 802.11ax RU996 (UNII Band 6) – Ch. 103)



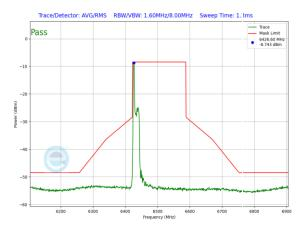
Plot 7-1338. LPI In-Band Emission Plot SDM Primary Antenna 3a (160MHz 802.11ax RU26 (UNII Band 6) – Ch. 111)



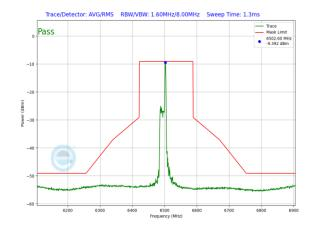
Plot 7-1336. LPI In-Band Emission Plot SDM Primary Antenna 3a (80MHz 802.11ax RU996 (UNII Band 6) – Ch. 103)



Plot 7-1339. LPI In-Band Emission Plot SDM Primary Antenna 3c (160MHz 802.11ax RU26 (UNII Band 6) - Ch. 111)



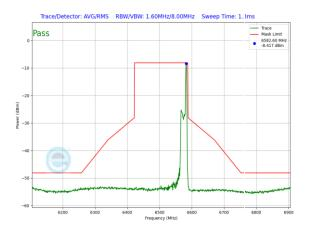
Plot 7-1337. LPI In-Band Emission Plot SDM Primary Antenna 3c (160MHz 802.11ax RU26 (UNII Band 6) – Ch. 111)



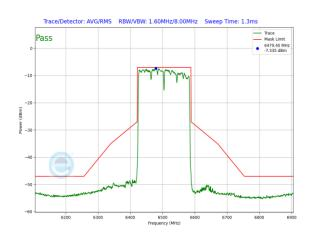
Plot 7-1340. LPI In-Band Emission Plot SDM Primary Antenna 3a (160MHz 802.11ax RU26 (UNII Band 6) – Ch. 111)

FCC ID: BCGA2903 IC: 579C-A2903	element	MEASUREMENT REPORT (CERTIFICATION)	Approved by: Technical Manager
Test Report S/N:	Test Dates:	EUT Type:	Page 337 of 613
1C2311270064-27-R1.BCG	11/28/2023 - 04/04/2024	Tablet Device	Page 337 01 013

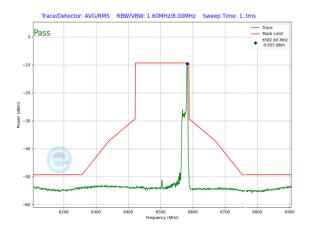




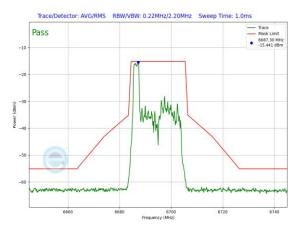
Plot 7-1341. LPI In-Band Emission Plot SDM Primary Antenna 3c (160MHz 802.11ax RU26 (UNII Band 6) – Ch. 111)



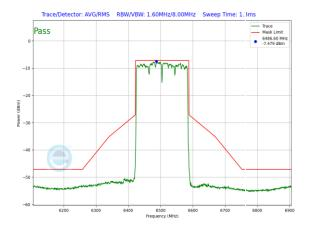
Plot 7-1344. LPI In-Band Emission Plot SDM Primary Antenna 3a (160MHz 802.11ax RU996x2 (UNII Band 6) – Ch. 111)



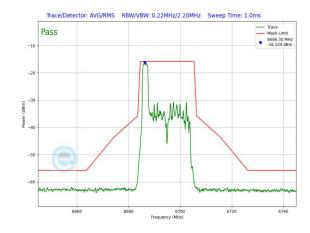
Plot 7-1342. LPI In-Band Emission Plot SDM Primary Antenna 3a (160MHz 802.11ax RU26 (UNII Band 6) – Ch. 111)



Plot 7-1345. LPI In-Band Emission Plot SDM Primary Antenna 3c (20MHz 802.11ax RU26 (UNII Band 7) - Ch. 149)



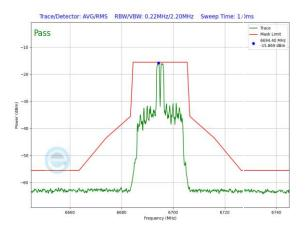
Plot 7-1343. LPI In-Band Emission Plot SDM Primary Antenna 3c (160MHz 802.11ax RU996x2 (UNII Band 6) – Ch. 111)



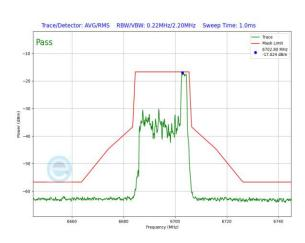
Plot 7-1346. LPI In-Band Emission Plot SDM Primary Antenna 3a (20MHz 802.11ax RU26 (UNII Band 7) – Ch. 149)

FCC ID: BCGA2903 IC: 579C-A2903	element	MEASUREMENT REPORT (CERTIFICATION)	Approved by: Technical Manager
Test Report S/N:	Test Dates:	EUT Type:	Dogo 229 of 612
1C2311270064-27-R1.BCG	11/28/2023 - 04/04/2024	Tablet Device	Page 338 of 613

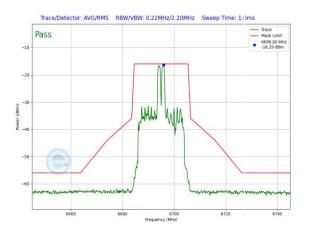




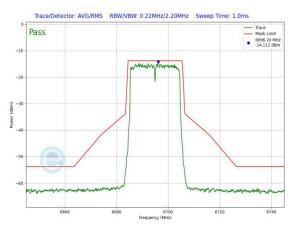
Plot 7-1347. LPI In-Band Emission Plot SDM Primary Antenna 3c (20MHz 802.11ax RU26 (UNII Band 7) – Ch. 149)



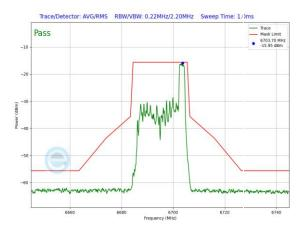
Plot 7-1350. LPI In-Band Emission Plot SDM Primary Antenna 3a (20MHz 802.11ax RU26 (UNII Band 7) – Ch. 149)



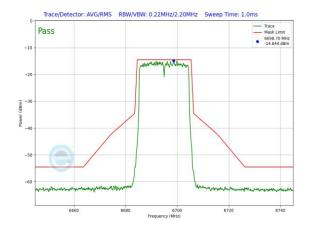
Plot 7-1348. LPI In-Band Emission Plot SDM Primary Antenna 3a (20MHz 802.11ax RU26 (UNII Band 7) – Ch. 149)



Plot 7-1351. LPI In-Band Emission Plot SDM Primary Antenna 3c (20MHz 802.11ax RU242 (UNII Band 7) – Ch. 149)



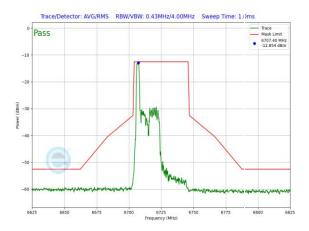
Plot 7-1349. LPI In-Band Emission Plot SDM Primary Antenna 3c (20MHz 802.11ax RU26 (UNII Band 7) - Ch. 149)



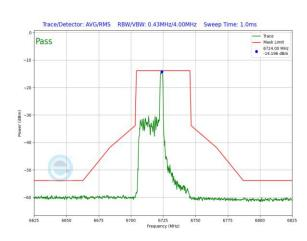
Plot 7-1352. LPI In-Band Emission Plot SDM Primary Antenna 3a (20MHz 802.11ax RU242 (UNII Band 7) – Ch. 149)

FCC ID: BCGA2903 IC: 579C-A2903	element	MEASUREMENT REPORT (CERTIFICATION)	Approved by: Technical Manager
Test Report S/N:	Test Dates:	EUT Type:	Dogo 220 of 612
1C2311270064-27-R1.BCG	11/28/2023 - 04/04/2024	Tablet Device	Page 339 of 613

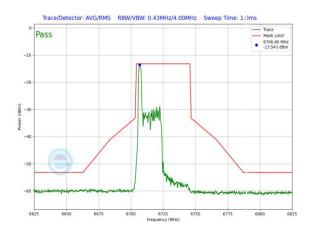




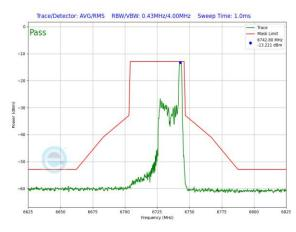
Plot 7-1353. LPI In-Band Emission Plot SDM Primary Antenna 3c (40MHz 802.11ax RU26 (UNII Band 7) – Ch. 155)



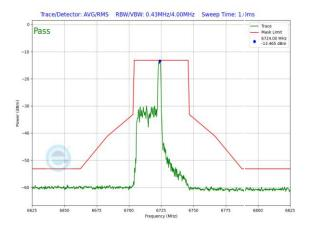
Plot 7-1356. LPI In-Band Emission Plot SDM Primary Antenna 3a (40MHz 802.11ax RU26 (UNII Band 7) - Ch. 155)



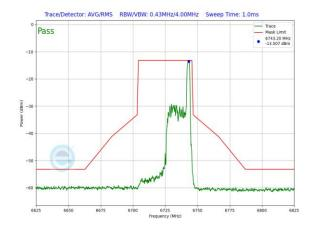
Plot 7-1354. LPI In-Band Emission Plot SDM Primary Antenna 3a (40MHz 802.11ax RU26 (UNII Band 7) – Ch. 155)



Plot 7-1357. LPI In-Band Emission Plot SDM Primary Antenna 3c (40MHz 802.11ax RU26 (UNII Band 7) - Ch. 155)



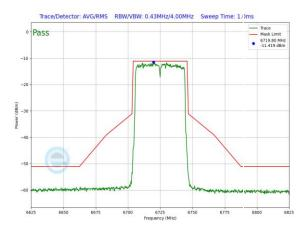
Plot 7-1355. LPI In-Band Emission Plot SDM Primary Antenna 3c (40MHz 802.11ax RU26 (UNII Band 7) – Ch. 155)



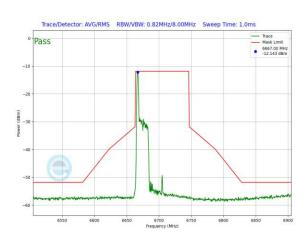
Plot 7-1358. LPI In-Band Emission Plot SDM Primary Antenna 3a (40MHz 802.11ax RU26 (UNII Band 7) – Ch. 155)

FCC ID: BCGA2903 IC: 579C-A2903	element	MEASUREMENT REPORT (CERTIFICATION)	Approved by: Technical Manager
Test Report S/N:	Test Dates:	EUT Type:	Dogo 240 of 612
1C2311270064-27-R1.BCG	11/28/2023 - 04/04/2024	Tablet Device	Page 340 of 613

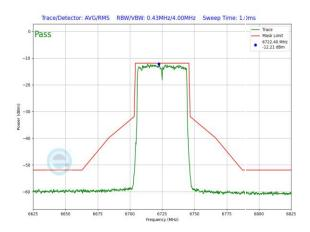




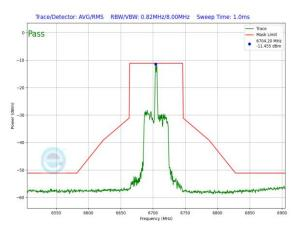
Plot 7-1359. LPI In-Band Emission Plot SDM Primary Antenna 3c (40MHz 802.11ax RU484 (UNII Band 7) – Ch. 155)



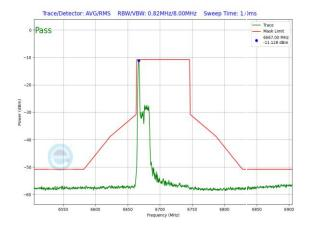
Plot 7-1362. LPI In-Band Emission Plot SDM Primary Antenna 3a (80MHz 802.11ax RU26 (UNII Band 7) – Ch. 151)



Plot 7-1360. LPI In-Band Emission Plot SDM Primary Antenna 3a (40MHz 802.11ax RU484 (UNII Band 7) - Ch. 155)



Plot 7-1363. LPI In-Band Emission Plot SDM Primary Antenna 3c (80MHz 802.11ax RU26 (UNII Band 7) - Ch. 151)



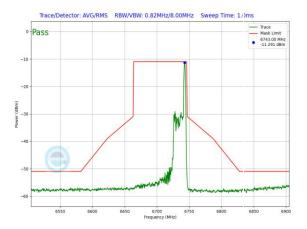
Plot 7-1361. LPI In-Band Emission Plot SDM Primary Antenna 3c (80MHz 802.11ax RU26 (UNII Band 7) – Ch. 151)



Plot 7-1364. LPI In-Band Emission Plot SDM Primary Antenna 3a (80MHz 802.11ax RU26 (UNII Band 7) – Ch. 151)

FCC ID: BCGA2903 IC: 579C-A2903	element	MEASUREMENT REPORT (CERTIFICATION)	Approved by: Technical Manager
Test Report S/N:	Test Dates:	EUT Type:	Dogo 241 of 612
1C2311270064-27-R1.BCG	11/28/2023 - 04/04/2024	Tablet Device	Page 341 of 613

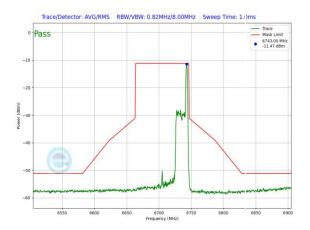




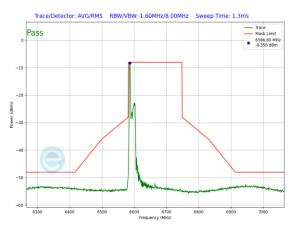
Plot 7-1365. LPI In-Band Emission Plot SDM Primary Antenna 3c (80MHz 802.11ax RU26 (UNII Band 7) – Ch. 151)



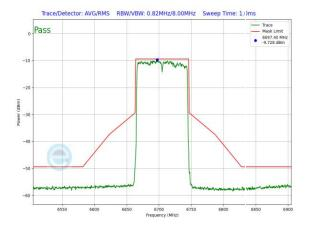
Plot 7-1368. LPI In-Band Emission Plot SDM Primary Antenna 3a (80MHz 802.11ax RU996 (UNII Band 7) – Ch. 151)



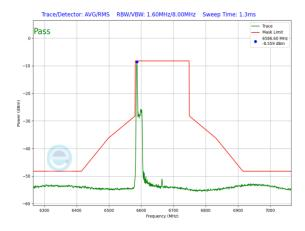
Plot 7-1366. LPI In-Band Emission Plot SDM Primary Antenna 3a (80MHz 802.11ax RU26 (UNII Band 7) – Ch. 151)



Plot 7-1369. LPI In-Band Emission Plot SDM Primary Antenna 3c (160MHz 802.11ax RU26 (UNII Band 7) - Ch. 143)



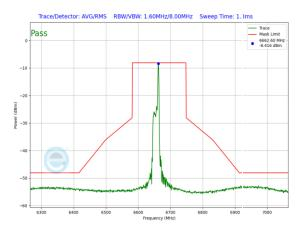
Plot 7-1367. LPI In-Band Emission Plot SDM Primary Antenna 3c (80MHz 802.11ax RU996 (UNII Band 7) – Ch. 151)



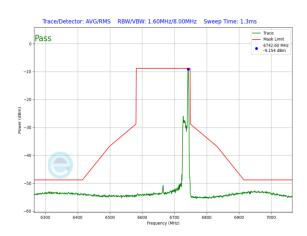
Plot 7-1370. LPI In-Band Emission Plot SDM Primary Antenna 3a (160MHz 802.11ax RU26 (UNII Band 7) – Ch. 143)

FCC ID: BCGA2903 IC: 579C-A2903	element	MEASUREMENT REPORT (CERTIFICATION)	Approved by: Technical Manager
Test Report S/N:	Test Dates:	EUT Type:	Page 342 of 613
1C2311270064-27-R1.BCG	11/28/2023 - 04/04/2024	Tablet Device	Page 342 of 613

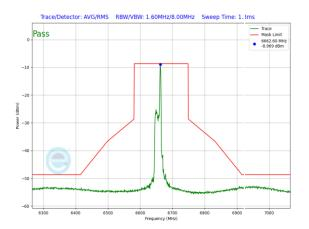




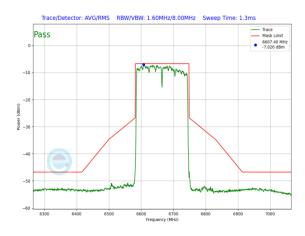
Plot 7-1371. LPI In-Band Emission Plot SDM Primary Antenna 3c (160MHz 802.11ax RU26 (UNII Band 7) – Ch. 143)



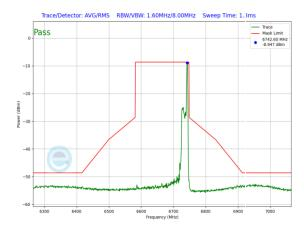
Plot 7-1374. LPI In-Band Emission Plot SDM Primary Antenna 3a (160MHz 802.11ax RU26 (UNII Band 7) – Ch. 143)



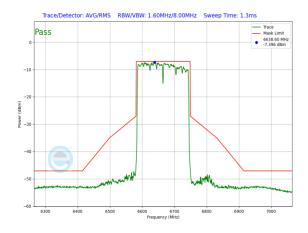
Plot 7-1372. LPI In-Band Emission Plot SDM Primary Antenna 3a (160MHz 802.11ax RU26 (UNII Band 7) – Ch. 143)



Plot 7-1375. LPI In-Band Emission Plot SDM Primary Antenna 3c (160MHz 802.11ax RU996x2 (UNII Band 7) – Ch. 143)



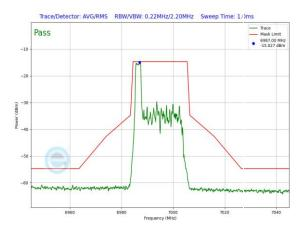
Plot 7-1373. LPI In-Band Emission Plot SDM Primary Antenna 3c (160MHz 802.11ax RU26 (UNII Band 7) – Ch. 143)



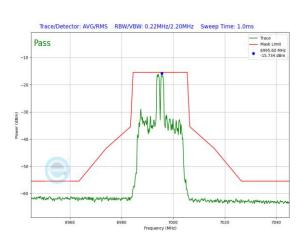
Plot 7-1376. LPI In-Band Emission Plot SDM Primary Antenna 3a (160MHz 802.11ax RU996x2 (UNII Band 7) – Ch. 143)

FCC ID: BCGA2903 IC: 579C-A2903	element	MEASUREMENT REPORT (CERTIFICATION)	Approved by: Technical Manager
Test Report S/N:	Test Dates:	EUT Type:	Domo 242 of 642
1C2311270064-27-R1.BCG	11/28/2023 - 04/04/2024	Tablet Device	Page 343 of 613

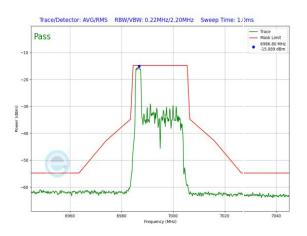




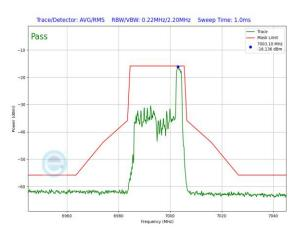
Plot 7-1377. LPI In-Band Emission Plot SDM Primary Antenna 3c (20MHz 802.11ax RU26 (UNII Band 8) - Ch. 209)



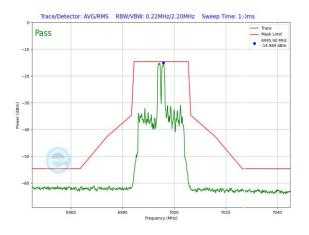
Plot 7-1380. LPI In-Band Emission Plot SDM Primary Antenna 3a (20MHz 802.11ax RU26 (UNII Band 8) - Ch. 209)



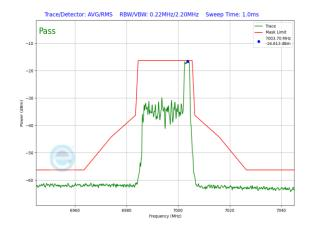
Plot 7-1378. LPI In-Band Emission Plot SDM Primary Antenna 3a (20MHz 802.11ax RU26 (UNII Band 8) - Ch. 209)



Plot 7-1381. LPI In-Band Emission Plot SDM Primary Antenna 3c (20MHz 802.11ax RU26 (UNII Band 8) - Ch. 209)



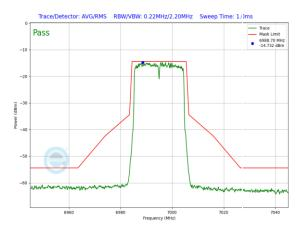
Plot 7-1379. LPI In-Band Emission Plot SDM Primary Antenna 3c (20MHz 802.11ax RU26 (UNII Band 8) - Ch. 209)



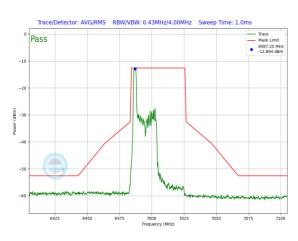
Plot 7-1382. LPI In-Band Emission Plot SDM Primary Antenna 3a (20MHz 802.11ax RU26 (UNII Band 8) – Ch. 209)

FCC ID: BCGA2903 IC: 579C-A2903	element	MEASUREMENT REPORT (CERTIFICATION)	Approved by: Technical Manager
Test Report S/N:	Test Dates:	EUT Type:	Dogo 244 of 642
1C2311270064-27-R1.BCG	11/28/2023 - 04/04/2024	Tablet Device	Page 344 of 613

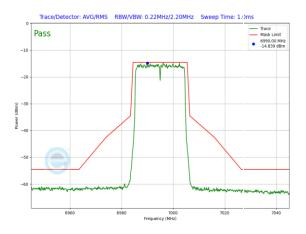




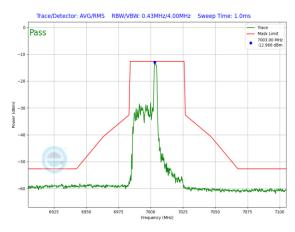
Plot 7-1383. LPI In-Band Emission Plot SDM Primary Antenna 3c (20MHz 802.11ax RU242 (UNII Band 8) – Ch. 209)



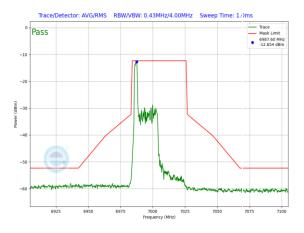
Plot 7-1386. LPI In-Band Emission Plot SDM Primary Antenna 3a (40MHz 802.11ax RU26 (UNII Band 8) – Ch. 211)



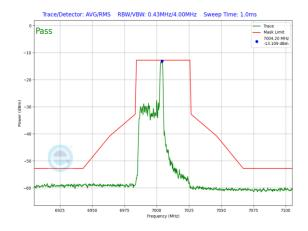
Plot 7-1384. LPI In-Band Emission Plot SDM Primary Antenna 3a (20MHz 802.11ax RU242 (UNII Band 8) – Ch. 209)



Plot 7-1387. LPI In-Band Emission Plot SDM Primary Antenna 3c (40MHz 802.11ax RU26 (UNII Band 8) – Ch. 211)



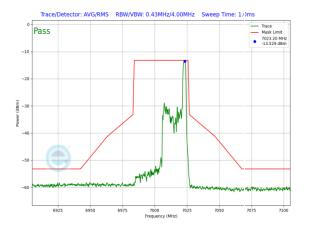
Plot 7-1385. LPI In-Band Emission Plot SDM Primary Antenna 3c (40MHz 802.11ax RU26 (UNII Band 8) – Ch. 211)



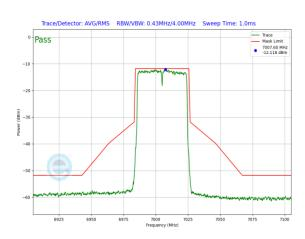
Plot 7-1388. LPI In-Band Emission Plot SDM Primary Antenna 3a (40MHz 802.11ax RU26 (UNII Band 8) – Ch. 211)

FCC ID: BCGA2903 IC: 579C-A2903	element	MEASUREMENT REPORT (CERTIFICATION)	Approved by: Technical Manager
Test Report S/N:	Test Dates:	EUT Type:	Dogg 245 of 642
1C2311270064-27-R1.BCG	11/28/2023 - 04/04/2024	Tablet Device	Page 345 of 613

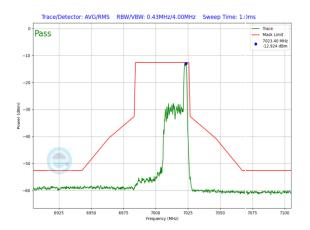




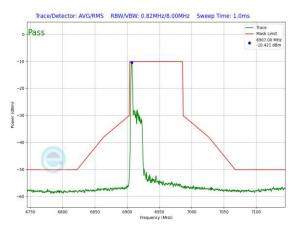
Plot 7-1389. LPI In-Band Emission Plot SDM Primary Antenna 3c (40MHz 802.11ax RU26 (UNII Band 8) - Ch. 211)



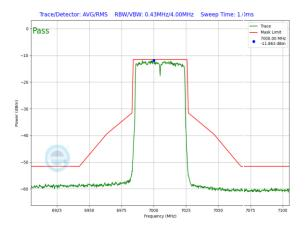
Plot 7-1392. LPI In-Band Emission Plot SDM Primary Antenna 3a (40MHz 802.11ax RU484 (UNII Band 8) – Ch. 211)



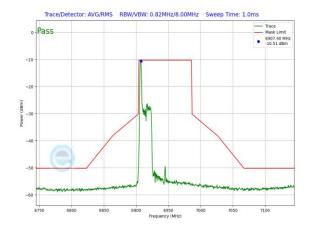
Plot 7-1390. LPI In-Band Emission Plot SDM Primary Antenna 3a (40MHz 802.11ax RU26 (UNII Band 8) - Ch. 211)



Plot 7-1393. LPI In-Band Emission Plot SDM Primary Antenna 3c (80MHz 802.11ax RU26 (UNII Band 8) - Ch. 199)



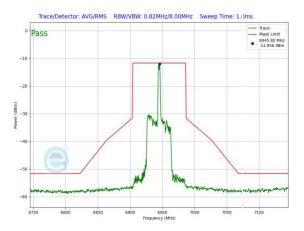
Plot 7-1391. LPI In-Band Emission Plot SDM Primary Antenna 3c (40MHz 802.11ax RU484 (UNII Band 8) – Ch. 211)



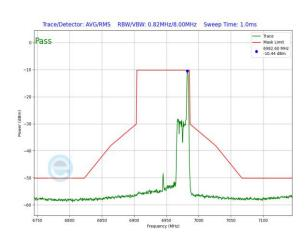
Plot 7-1394. LPI In-Band Emission Plot SDM Primary Antenna 3a (80MHz 802.11ax RU26 (UNII Band 8) – Ch. 199)

FCC ID: BCGA2903 IC: 579C-A2903	element	MEASUREMENT REPORT (CERTIFICATION)	Approved by: Technical Manager
Test Report S/N:	Test Dates:	EUT Type:	Page 346 of 613
1C2311270064-27-R1.BCG	11/28/2023 - 04/04/2024	Tablet Device	rage 346 01 613

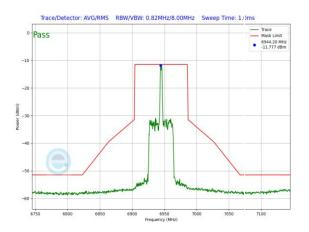




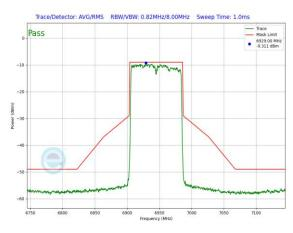
Plot 7-1395. LPI In-Band Emission Plot SDM Primary Antenna 3c (80MHz 802.11ax RU26 (UNII Band 8) - Ch. 199)



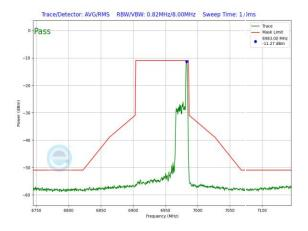
Plot 7-1398. LPI In-Band Emission Plot SDM Primary Antenna 3a (80MHz 802.11ax RU26 (UNII Band 8) – Ch. 199)



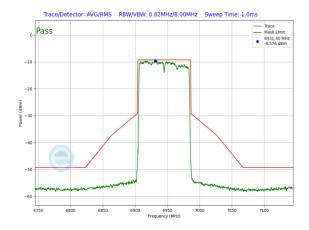
Plot 7-1396. LPI In-Band Emission Plot SDM Primary Antenna 3a (80MHz 802.11ax RU26 (UNII Band 8) - Ch. 199)



Plot 7-1399. LPI In-Band Emission Plot SDM Primary Antenna 3c (80MHz 802.11ax RU996 (UNII Band 8) – Ch. 199)



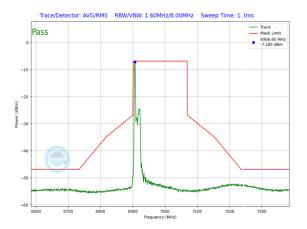
Plot 7-1397. LPI In-Band Emission Plot SDM Primary Antenna 3c (80MHz 802.11ax RU26 (UNII Band 8) - Ch. 199)



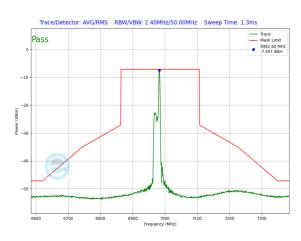
Plot 7-1400. LPI In-Band Emission Plot SDM Primary Antenna 3a (80MHz 802.11ax RU996 (UNII Band 8) – Ch. 199)

FCC ID: BCGA2903 IC: 579C-A2903	element	MEASUREMENT REPORT (CERTIFICATION)	Approved by: Technical Manager
Test Report S/N:	Test Dates:	EUT Type:	Dogo 247 of 612
1C2311270064-27-R1.BCG	11/28/2023 - 04/04/2024	Tablet Device	Page 347 of 613

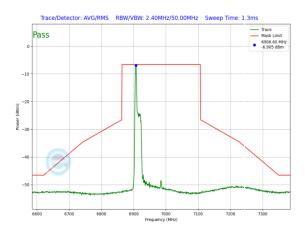




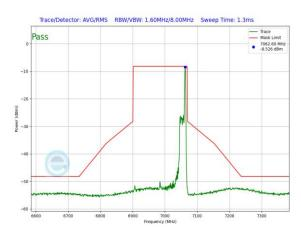
Plot 7-1401. LPI In-Band Emission Plot SDM Primary Antenna 3c (160MHz 802.11ax RU26 (UNII Band 8) – Ch. 207)



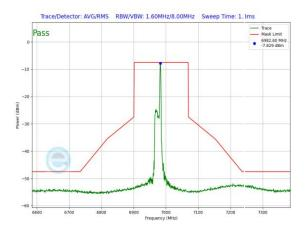
Plot 7-1404. LPI In-Band Emission Plot SDM Primary Antenna 3a (160MHz 802.11ax RU26 (UNII Band 8) – Ch. 207)



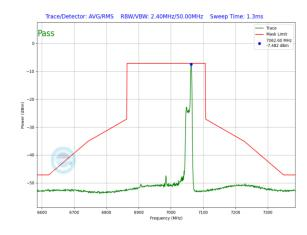
Plot 7-1402. LPI In-Band Emission Plot SDM Primary Antenna 3a (160MHz 802.11ax RU26 (UNII Band 8) – Ch. 207)



Plot 7-1405. LPI In-Band Emission Plot SDM Primary Antenna 3c (160MHz 802.11ax RU26 (UNII Band 8) – Ch. 207)



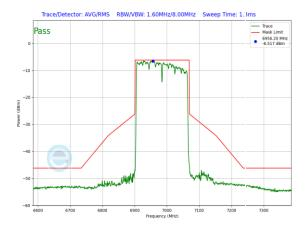
Plot 7-1403. LPI In-Band Emission Plot SDM Primary Antenna 3c (160MHz 802.11ax RU26 (UNII Band 8) – Ch. 207)

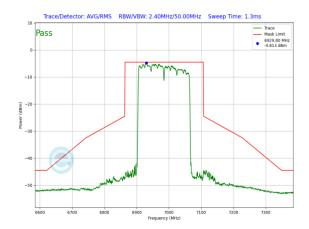


Plot 7-1406. LPI In-Band Emission Plot SDM Primary Antenna 3a (160MHz 802.11ax RU26 (UNII Band 8) – Ch. 207)

FCC ID: BCGA2903 IC: 579C-A2903	element	MEASUREMENT REPORT (CERTIFICATION)	Approved by: Technical Manager
Test Report S/N:	Test Dates:	EUT Type:	Dogo 249 of 612
1C2311270064-27-R1.BCG	11/28/2023 - 04/04/2024	Tablet Device	Page 348 of 613







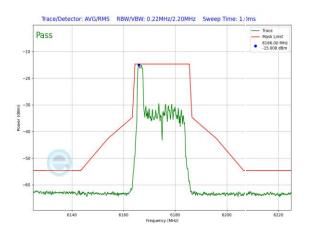
Plot 7-1407. LPI In-Band Emission Plot SDM Primary Antenna 3c (160MHz 802.11ax RU996x2 (UNII Band 8) – Ch. 207)

Plot 7-1408. LPI In-Band Emission Plot SDM Primary Antenna 3a (160MHz 802.11ax RU996x2 (UNII Band 8) – Ch. 207)

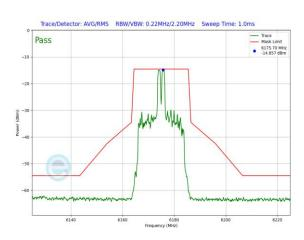
FCC ID: BCGA2903 IC: 579C-A2903	element	MEASUREMENT REPORT (CERTIFICATION)	Approved by: Technical Manager
Test Report S/N:	Test Dates:	EUT Type:	Dogo 240 of 612
1C2311270064-27-R1.BCG	11/28/2023 - 04/04/2024	Tablet Device	Page 349 of 613



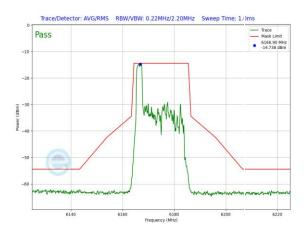
7.5.10 SDM Diversity LPI In-Band Emission Measurements



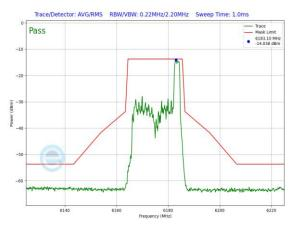
Plot 7-1409. LPI In-Band Emission Plot SDM Diversity Antenna 3c (20MHz 802.11ax RU26 (UNII Band 5) - Ch. 45)



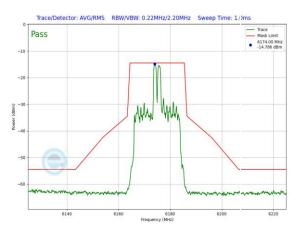
Plot 7-1412. LPI In-Band Emission Plot SDM Diversity Antenna 1b (20MHz 802.11ax RU26 (UNII Band 5) - Ch. 45)



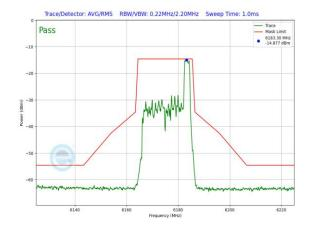
Plot 7-1410. LPI In-Band Emission Plot SDM Diversity Antenna 1b (20MHz 802.11ax RU26 (UNII Band 5) - Ch. 45)



Plot 7-1413. LPI In-Band Emission Plot SDM Diversity Antenna 3c (20MHz 802.11ax RU26 (UNII Band 5) - Ch. 45)



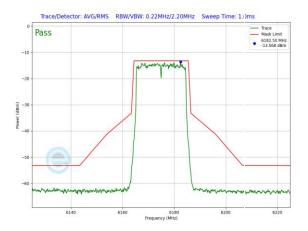
Plot 7-1411. LPI In-Band Emission Plot SDM Diversity Antenna 3c (20MHz 802.11ax RU26 (UNII Band 5) - Ch. 45)



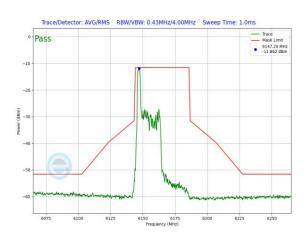
Plot 7-1414. LPI In-Band Emission Plot SDM Diversity Antenna 1b (20MHz 802.11ax RU26 (UNII Band 5) – Ch. 45)

FCC ID: BCGA2903 IC: 579C-A2903	element	MEASUREMENT REPORT (CERTIFICATION)	Approved by: Technical Manager
Test Report S/N:	Test Dates:	EUT Type:	Dogo 250 of 612
1C2311270064-27-R1.BCG	11/28/2023 - 04/04/2024	Tablet Device	Page 350 of 613

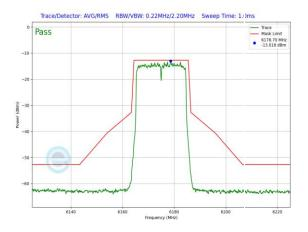




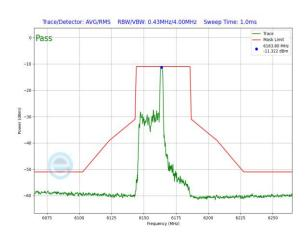
Plot 7-1415. LPI In-Band Emission Plot SDM Diversity Antenna 3c (20MHz 802.11ax RU242 (UNII Band 5) – Ch. 45)



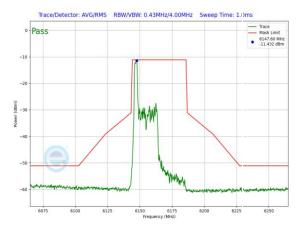
Plot 7-1418. LPI In-Band Emission Plot SDM Diversity Antenna 1b (40MHz 802.11ax RU26 (UNII Band 5) - Ch. 43)



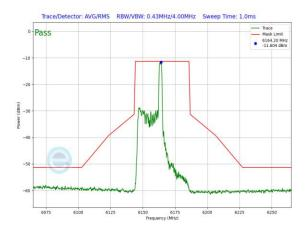
Plot 7-1416. LPI In-Band Emission Plot SDM Diversity Antenna 1b (20MHz 802.11ax RU242 (UNII Band 5) – Ch. 45)



Plot 7-1419. LPI In-Band Emission Plot SDM Diversity Antenna 3c (40MHz 802.11ax RU26 (UNII Band 5) - Ch. 43)



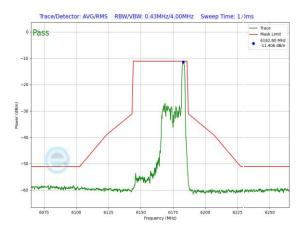
Plot 7-1417. LPI In-Band Emission Plot SDM Diversity Antenna 3c (40MHz 802.11ax RU26 (UNII Band 5) – Ch. 43)



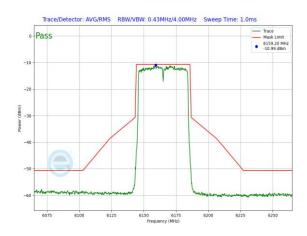
Plot 7-1420. LPI In-Band Emission Plot SDM Diversity Antenna 1b (40MHz 802.11ax RU26 (UNII Band 5) - Ch. 43)

FCC ID: BCGA2903 IC: 579C-A2903	element	MEASUREMENT REPORT (CERTIFICATION)	Approved by: Technical Manager
Test Report S/N:	Test Dates:	EUT Type:	Dogo 251 of 612
1C2311270064-27-R1.BCG	11/28/2023 - 04/04/2024	Tablet Device	Page 351 of 613

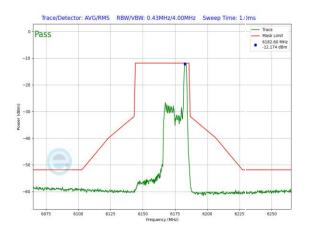




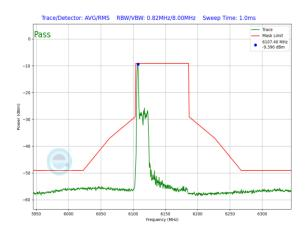
Plot 7-1421. LPI In-Band Emission Plot SDM Diversity Antenna 3c (40MHz 802.11ax RU26 (UNII Band 5) – Ch. 43)



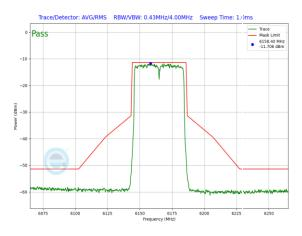
Plot 7-1424. LPI In-Band Emission Plot SDM Diversity Antenna 1b (40MHz 802.11ax RU484 (UNII Band 5) – Ch. 43)



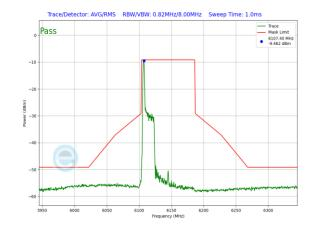
Plot 7-1422. LPI In-Band Emission Plot SDM Diversity Antenna 1b (40MHz 802.11ax RU26 (UNII Band 5) – Ch. 43)



Plot 7-1425. LPI In-Band Emission Plot SDM Diversity Antenna 3c (80MHz 802.11ax RU26 (UNII Band 5) - Ch. 39)



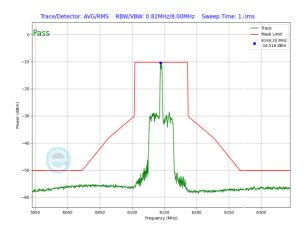
Plot 7-1423. LPI In-Band Emission Plot SDM Diversity Antenna 3c (40MHz 802.11ax RU484 (UNII Band 5) – Ch. 43)



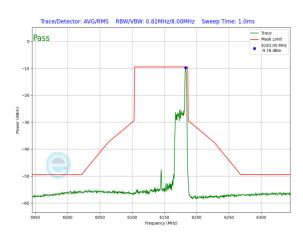
Plot 7-1426. LPI In-Band Emission Plot SDM Diversity Antenna 1b (80MHz 802.11ax RU26 (UNII Band 5) - Ch. 39)

FCC ID: BCGA2903 IC: 579C-A2903	element	MEASUREMENT REPORT (CERTIFICATION)	Approved by: Technical Manager
Test Report S/N:	Test Dates:	EUT Type:	Dog 252 of 642
1C2311270064-27-R1.BCG	11/28/2023 - 04/04/2024	Tablet Device	Page 352 of 613

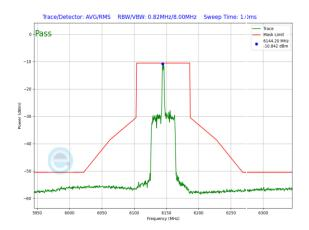




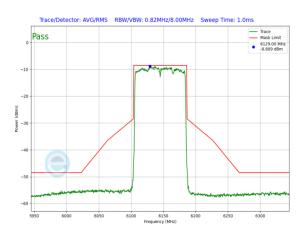
Plot 7-1427. LPI In-Band Emission Plot SDM Diversity Antenna 3c (80MHz 802.11ax RU26 (UNII Band 5) – Ch. 39)



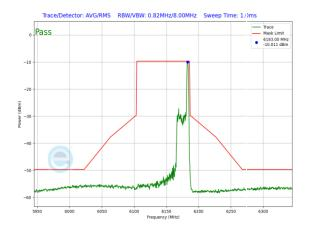
Plot 7-1430. LPI In-Band Emission Plot SDM Diversity Antenna 1b (80MHz 802.11ax RU26 (UNII Band 5) - Ch. 39)



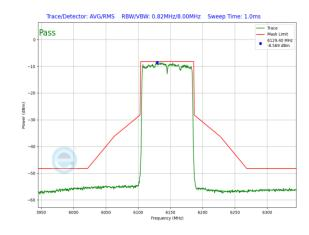
Plot 7-1428. LPI In-Band Emission Plot SDM Diversity Antenna 1b (80MHz 802.11ax RU26 (UNII Band 5) - Ch. 39)



Plot 7-1431. LPI In-Band Emission Plot SDM Diversity Antenna 3c (80MHz 802.11ax RU996 (UNII Band 5) – Ch. 39)



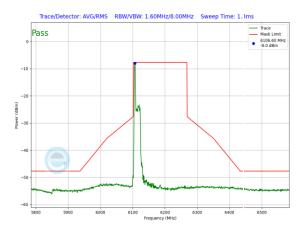
Plot 7-1429. LPI In-Band Emission Plot SDM Diversity Antenna 3c (80MHz 802.11ax RU26 (UNII Band 5) - Ch. 39)



Plot 7-1432. LPI In-Band Emission Plot SDM Diversity Antenna 1b (80MHz 802.11ax RU996 (UNII Band 5) – Ch. 39)

FCC ID: BCGA2903 IC: 579C-A2903	element	MEASUREMENT REPORT (CERTIFICATION)	Approved by: Technical Manager
Test Report S/N:	Test Dates:	EUT Type:	Page 353 of 613
1C2311270064-27-R1.BCG	11/28/2023 - 04/04/2024	Tablet Device	Page 333 01 013

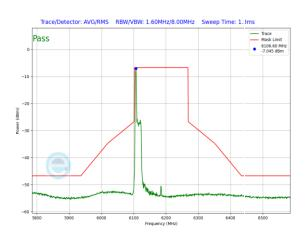


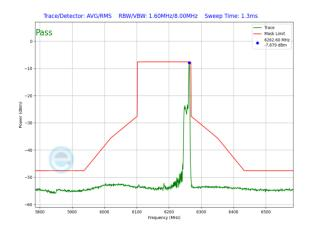


Pass

Plot 7-1433. LPI In-Band Emission Plot SDM Diversity Antenna 3c (160MHz 802.11ax RU26 (UNII Band 5) – Ch. 47)

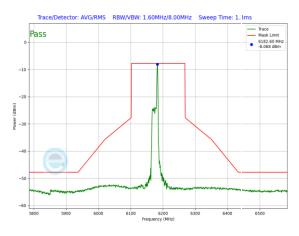
Plot 7-1436. LPI In-Band Emission Plot SDM Diversity Antenna 1b (160MHz 802.11ax RU26 (UNII Band 5) – Ch. 47)

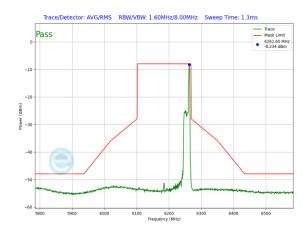




Plot 7-1434. LPI In-Band Emission Plot SDM Diversity Antenna 1b (160MHz 802.11ax RU26 (UNII Band 5) – Ch. 47)

Plot 7-1437. LPI In-Band Emission Plot SDM Diversity Antenna 3c (160MHz 802.11ax RU26 (UNII Band 5) – Ch. 47)

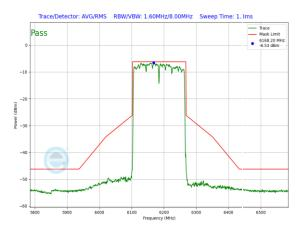




Plot 7-1435. LPI In-Band Emission Plot SDM Diversity Antenna 3c (160MHz Plot 7-1438. LPI In-Band Emission Plot SDM Diversity Antenna 1b (160MHz 802.11ax RU26 (UNII Band 5) - Ch. 47) 802.11ax RU26 (UNII Band 5) - Ch. 47)

FCC ID: BCGA2903 IC: 579C-A2903	element	MEASUREMENT REPORT (CERTIFICATION)	Approved by: Technical Manager
Test Report S/N:	Test Dates:	EUT Type:	Dogo 254 of 642
1C2311270064-27-R1.BCG	11/28/2023 - 04/04/2024	Tablet Device	Page 354 of 613



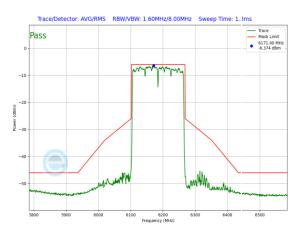


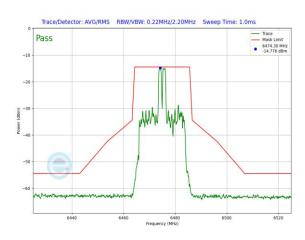
Pass

Trace/Detector: AVG/RMS RBW/VBW: 0.22MHz/2.20MHz Sweep Time: 1.0ms

Plot 7-1439. LPI In-Band Emission Plot SDM Diversity Antenna 3c (160MHz 802.11ax RU996x2 (UNII Band 5) – Ch. 47)

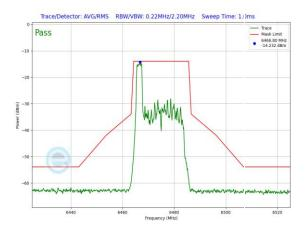
Plot 7-1442. LPI In-Band Emission Plot SDM Diversity Antenna 1b (20MHz 802.11ax RU26 (UNII Band 6) – Ch. 105)

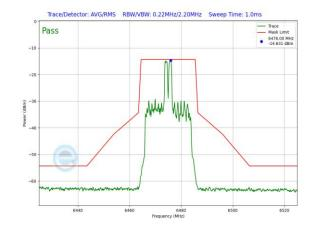




Plot 7-1440. LPI In-Band Emission Plot SDM Diversity Antenna 1b (160MHz 802.11ax RU996x2 (UNII Band 5) - Ch. 47)

Plot 7-1443. LPI In-Band Emission Plot SDM Diversity Antenna 3c (20MHz 802.11ax RU26 (UNII Band 6) - Ch. 105)



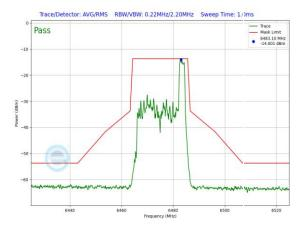


Plot 7-1441. LPI In-Band Emission Plot SDM Diversity Antenna 3c (20MHz 802.11ax RU26 (UNII Band 6) - Ch. 105)

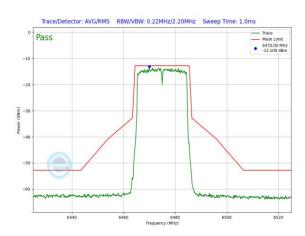
Plot 7-1444. LPI In-Band Emission Plot SDM Diversity Antenna 1b (20MHz 802.11ax RU26 (UNII Band 6) - Ch. 105)

FCC ID: BCGA2903 IC: 579C-A2903	element	MEASUREMENT REPORT (CERTIFICATION)	Approved by: Technical Manager
Test Report S/N:	Test Dates:	EUT Type:	Dogo 255 of 642
1C2311270064-27-R1.BCG	11/28/2023 - 04/04/2024	Tablet Device	Page 355 of 613

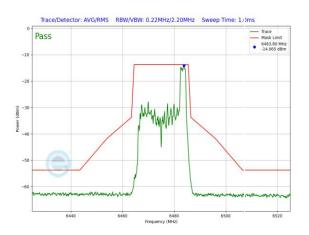




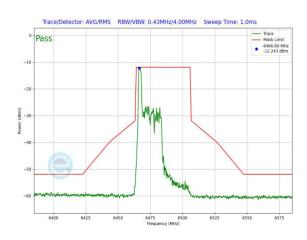
Plot 7-1445. LPI In-Band Emission Plot SDM Diversity Antenna 3c (20MHz 802.11ax RU26 (UNII Band 6) – Ch. 105)



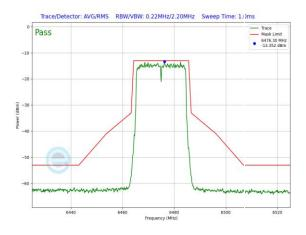
Plot 7-1448. LPI In-Band Emission Plot SDM Diversity Antenna 1b (20MHz 802.11ax RU242 (UNII Band 6) – Ch. 105)



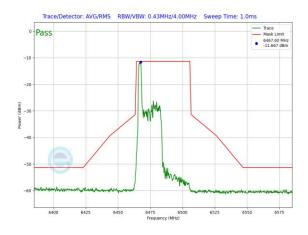
Plot 7-1446. LPI In-Band Emission Plot SDM Diversity Antenna 1b (20MHz 802.11ax RU26 (UNII Band 6) – Ch. 105)



Plot 7-1449. LPI In-Band Emission Plot SDM Diversity Antenna 3c (40MHz 802.11ax RU26 (UNII Band 6) – Ch. 107)



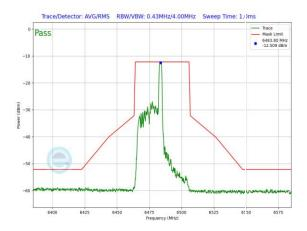
Plot 7-1447. LPI In-Band Emission Plot SDM Diversity Antenna 3c (20MHz 802.11ax RU242 (UNII Band 6) - Ch. 105)



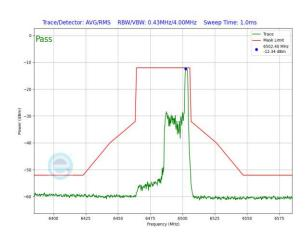
Plot 7-1450. LPI In-Band Emission Plot SDM Diversity Antenna 1b (40MHz 802.11ax RU26 (UNII Band 6) – Ch. 107)

FCC ID: BCGA2903 IC: 579C-A2903	element	MEASUREMENT REPORT (CERTIFICATION)	Approved by: Technical Manager
Test Report S/N:	Test Dates:	EUT Type:	Page 356 of 613
1C2311270064-27-R1.BCG	11/28/2023 - 04/04/2024	Tablet Device	rage 300 01 013

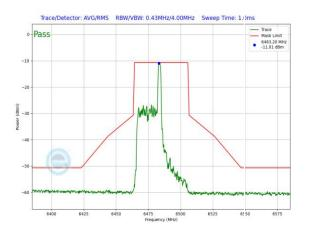




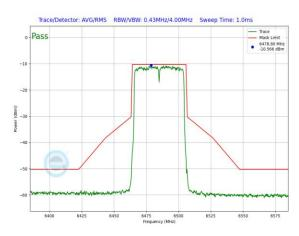
Plot 7-1451. LPI In-Band Emission Plot SDM Diversity Antenna 3c (40MHz 802.11ax RU26 (UNII Band 6) – Ch. 107)



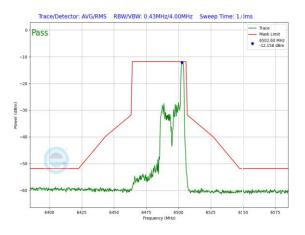
Plot 7-1454. LPI In-Band Emission Plot SDM Diversity Antenna 1b (40MHz 802.11ax RU26 (UNII Band 6) – Ch. 107)



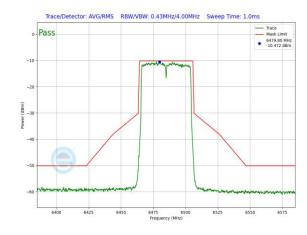
Plot 7-1452. LPI In-Band Emission Plot SDM Diversity Antenna 1b (40MHz 802.11ax RU26 (UNII Band 6) – Ch. 107)



Plot 7-1455. LPI In-Band Emission Plot SDM Diversity Antenna 3c (40MHz 802.11ax RU484 (UNII Band 6) - Ch. 107)



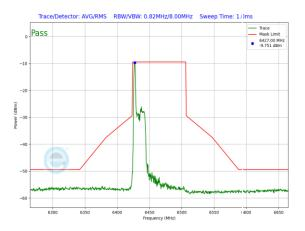
Plot 7-1453. LPI In-Band Emission Plot SDM Diversity Antenna 3c (40MHz 802.11ax RU26 (UNII Band 6) – Ch. 107)



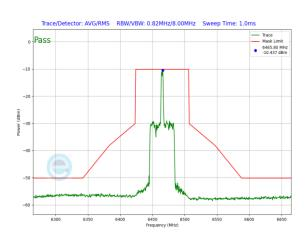
Plot 7-1456. LPI In-Band Emission Plot SDM Diversity Antenna 1b (40MHz 802.11ax RU484 (UNII Band 6) – Ch. 107)

FCC ID: BCGA2903 IC: 579C-A2903	element	MEASUREMENT REPORT (CERTIFICATION)	Approved by: Technical Manager
Test Report S/N:	Test Dates:	EUT Type:	Dogo 257 of 612
1C2311270064-27-R1.BCG	11/28/2023 - 04/04/2024	Tablet Device	Page 357 of 613

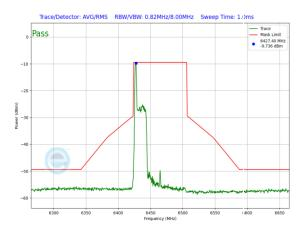




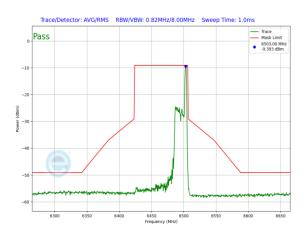
Plot 7-1457. LPI In-Band Emission Plot SDM Diversity Antenna 3c (80MHz 802.11ax RU26 (UNII Band 6) – Ch. 103)



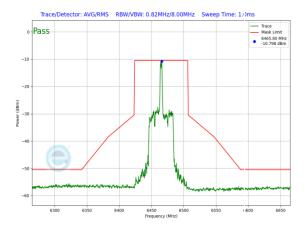
Plot 7-1460. LPI In-Band Emission Plot SDM Diversity Antenna 1b (80MHz 802.11ax RU26 (UNII Band 6) - Ch. 103)



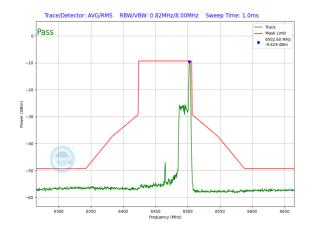
Plot 7-1458. LPI In-Band Emission Plot SDM Diversity Antenna 1b (80MHz 802.11ax RU26 (UNII Band 6) – Ch. 103)



Plot 7-1461. LPI In-Band Emission Plot SDM Diversity Antenna 3c (80MHz 802.11ax RU26 (UNII Band 6) – Ch. 103)



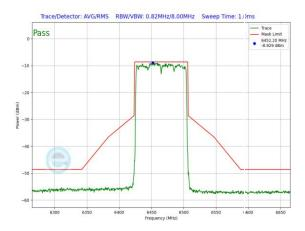
Plot 7-1459. LPI In-Band Emission Plot SDM Diversity Antenna 3c (80MHz 802.11ax RU26 (UNII Band 6) – Ch. 103)



Plot 7-1462. LPI In-Band Emission Plot SDM Diversity Antenna 1b (80MHz 802.11ax RU26 (UNII Band 6) – Ch. 103)

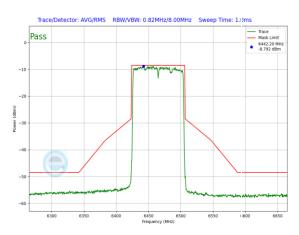
FCC ID: BCGA2903 IC: 579C-A2903	element	MEASUREMENT REPORT (CERTIFICATION)	Approved by: Technical Manager
Test Report S/N:	Test Dates:	EUT Type:	Dogo 259 of 612
1C2311270064-27-R1.BCG	11/28/2023 - 04/04/2024	Tablet Device	Page 358 of 613

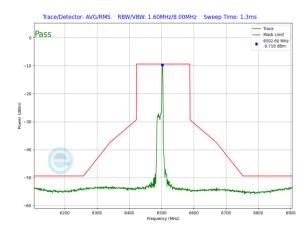




Plot 7-1463. LPI In-Band Emission Plot SDM Diversity Antenna 3c (80MHz 802.11ax RU996 (UNII Band 6) – Ch. 103)

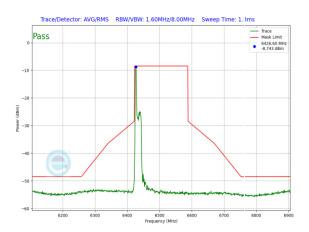
Plot 7-1466. LPI In-Band Emission Plot SDM Diversity Antenna 1b (160MHz 802.11ax RU26 (UNII Band 6) – Ch. 111)

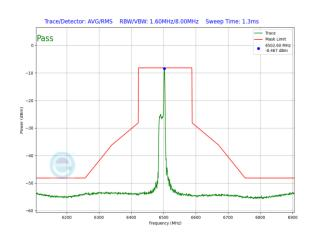




Plot 7-1464. LPI In-Band Emission Plot SDM Diversity Antenna 1b (80MHz 802.11ax RU996 (UNII Band 6) - Ch. 103)

Plot 7-1467. LPI In-Band Emission Plot SDM Diversity Antenna 3c (160MHz 802.11ax RU26 (UNII Band 6) - Ch. 111)

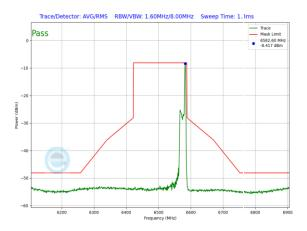




Plot 7-1465. LPI In-Band Emission Plot SDM Diversity Antenna 3c (160MHz Plot 7-1468. LPI In-Band Emission Plot SDM Diversity Antenna 1b (160MHz 802.11ax RU26 (UNII Band 6) - Ch. 111) 802.11ax RU26 (UNII Band 6) - Ch. 111)

FCC ID: BCGA2903 IC: 579C-A2903	element	MEASUREMENT REPORT (CERTIFICATION)	Approved by: Technical Manager
Test Report S/N:	Test Dates:	EUT Type:	Dogg 250 of 642
1C2311270064-27-R1.BCG	11/28/2023 - 04/04/2024	Tablet Device	Page 359 of 613

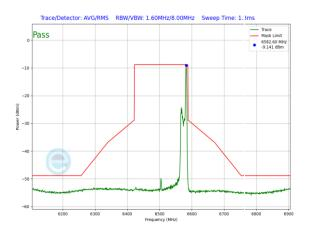


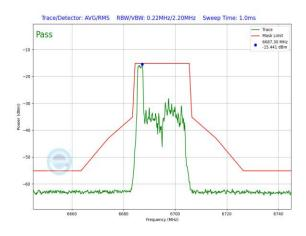


Pass

Plot 7-1469. LPI In-Band Emission Plot SDM Diversity Antenna 3c (160MHz 802.11ax RU26 (UNII Band 6) – Ch. 111)

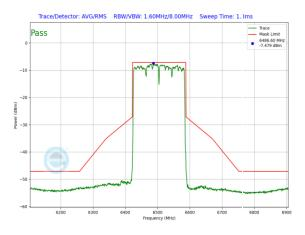
Plot 7-1472. LPI In-Band Emission Plot SDM Diversity Antenna 1b (160MHz 802.11ax RU996x2 (UNII Band 6) – Ch. 111)

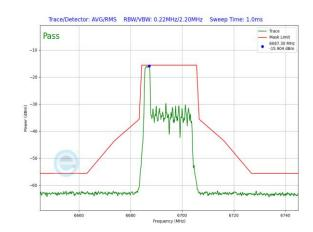




Plot 7-1470. LPI In-Band Emission Plot SDM Diversity Antenna 1b (160MHz 802.11ax RU26 (UNII Band 6) - Ch. 111)

Plot 7-1473. LPI In-Band Emission Plot SDM Diversity Antenna 3c (20MHz 802.11ax RU26 (UNII Band 7) - Ch. 149)



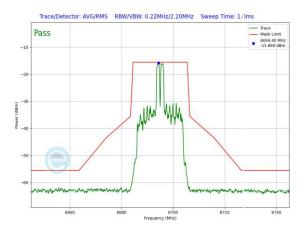


802.11ax RU996x2 (UNII Band 6) - Ch. 111)

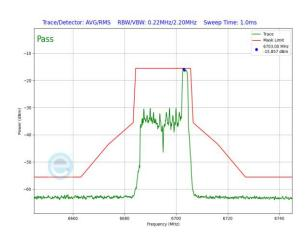
Plot 7-1471. LPI In-Band Emission Plot SDM Diversity Antenna 3c (160MHz Plot 7-1474. LPI In-Band Emission Plot SDM Diversity Antenna 1b (20MHz 802.11ax RU26 (UNII Band 7) - Ch. 149)

FCC ID: BCGA2903 IC: 579C-A2903	element	MEASUREMENT REPORT (CERTIFICATION)	Approved by: Technical Manager
Test Report S/N:	Test Dates:	EUT Type:	Dogo 260 of 612
1C2311270064-27-R1.BCG	11/28/2023 - 04/04/2024	Tablet Device	Page 360 of 613

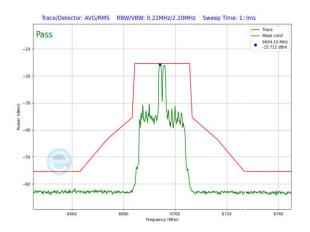




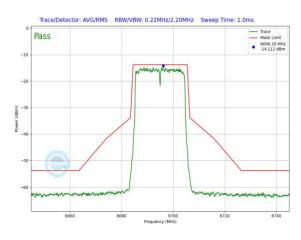
Plot 7-1475. LPI In-Band Emission Plot SDM Diversity Antenna 3c (20MHz 802.11ax RU26 (UNII Band 7) – Ch. 149)



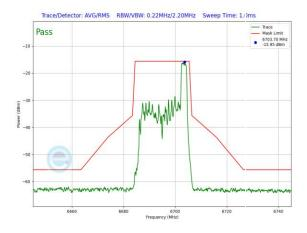
Plot 7-1478. LPI In-Band Emission Plot SDM Diversity Antenna 1b (20MHz 802.11ax RU26 (UNII Band 7) – Ch. 149)



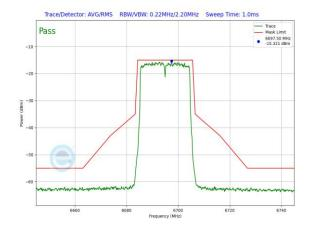
Plot 7-1476. LPI In-Band Emission Plot SDM Diversity Antenna 1b (20MHz 802.11ax RU26 (UNII Band 7) – Ch. 149)



Plot 7-1479. LPI In-Band Emission Plot SDM Diversity Antenna 3c (20MHz 802.11ax RU242 (UNII Band 7) – Ch. 149)



Plot 7-1477. LPI In-Band Emission Plot SDM Diversity Antenna 3c (20MHz 802.11ax RU26 (UNII Band 7) – Ch. 149)



Plot 7-1480. LPI In-Band Emission Plot SDM Diversity Antenna 1b (20MHz 802.11ax RU242 (UNII Band 7) – Ch. 149)

FCC ID: BCGA2903 IC: 579C-A2903	element	MEASUREMENT REPORT (CERTIFICATION)	Approved by: Technical Manager
Test Report S/N:	Test Dates:	EUT Type:	Dono 264 of 642
1C2311270064-27-R1.BCG	11/28/2023 - 04/04/2024	Tablet Device	Page 361 of 613