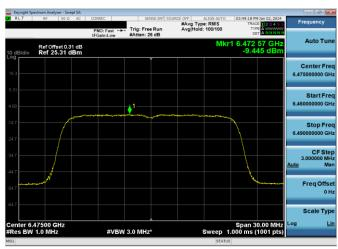
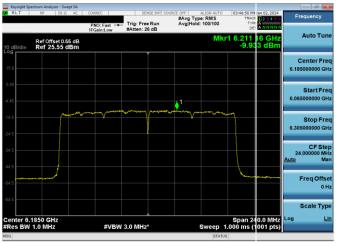


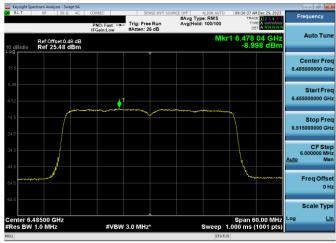
Plot 7-371. Power Spectral Density Plot SDM Antenna WF8 Low Power Indoor (160MHz 802.11ax (UNII Band 5) – Ch. 47, MCS11)



Plot 7-374. Power Spectral Density Plot SDM Antenna WF7a Low Power Indoor (20MHz 802.11ax (UNII Band 6) – Ch. 105, MCS11)



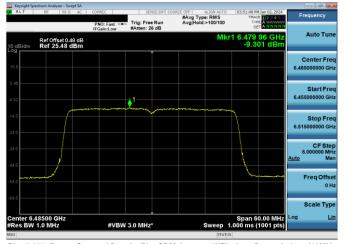
Plot 7-372. Power Spectral Density Plot SDM Antenna WF7a Low Power Indoor (160MHz 802.11ax (UNII Band 5) – Ch. 47, MCS11)



Plot 7-375. Power Spectral Density Plot SDM Antenna WF8 Low Power Indoor (40MHz 802.11ax (UNII Band 6) – Ch. 107, MCS11)



Plot 7-373. Power Spectral Density Plot SDM Antenna WF8 Low Power Indoor (20MHz 802.11ax (UNII Band 6) – Ch. 105, MCS11)



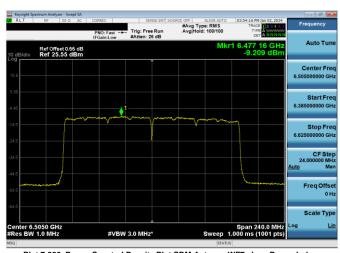
Plot 7-376. Power Spectral Density Plot SDM Antenna WF7a Low Power Indoor (40MHz 802.11ax (UNII Band 6) – Ch. 107, MCS11)

FCC ID: BCGA2902 IC: 579C-A2902	element	MEASUREMENT REPORT (Certification)	Approved by: Technical Manager
Test Report S/N:	Test Dates:	EUT Type:	Dogg 427 of 226
1C2311270063-13-R1.BCG	11/29/2023 - 04/04/2024	Tablet Device	Page 137 of 336





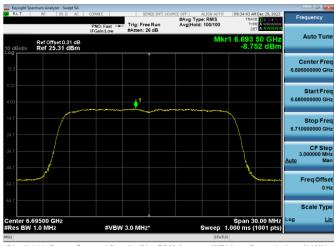
Plot 7-377. Power Spectral Density Plot SDM Antenna WF8 Low Power Indoor (80MHz 802.11ax (UNII Band 6) – Ch. 103, MCS11)



Plot 7-380. Power Spectral Density Plot SDM Antenna WF7a Low Power Indoor (160MHz 802.11ax (UNII Band 6) – Ch. 111, MCS11)



Plot 7-378. Power Spectral Density Plot SDM Antenna WF7a Low Power Indoor (80MHz 802.11ax (UNII Band 6) – Ch. 103, MCS11)



Plot 7-381. Power Spectral Density Plot SDM Antenna WF8 Low Power Indoor (20MHz 802.11ax (UNII Band 7) – Ch. 149, MCS11)



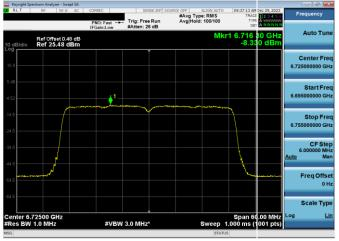
Plot 7-379. Power Spectral Density Plot SDM Antenna WF8 Low Power Indoor (160MHz 802.11ax (UNII Band 6) – Ch. 111, MCS11)



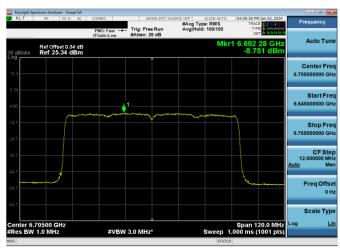
Plot 7-382. Power Spectral Density Plot SDM Antenna WF7a Low Power Indoor (20MHz 802.11ax (UNII Band 7) – Ch. 149, MCS11)

FCC ID: BCGA2902 IC: 579C-A2902	element	MEASUREMENT REPORT (Certification)	Approved by: Technical Manager
Test Report S/N:	Test Dates:	EUT Type:	Dogg 420 of 226
1C2311270063-13-R1.BCG	11/29/2023 - 04/04/2024	Tablet Device	Page 138 of 336

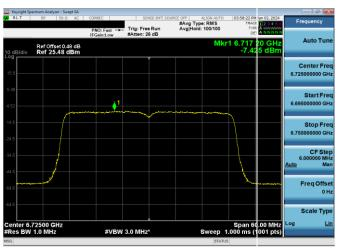




Plot 7-383. Power Spectral Density Plot SDM Antenna WF8 Low Power Indoor (40MHz 802.11ax (UNII Band 7) – Ch. 155, MCS11)



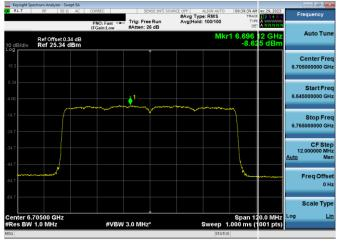
Plot 7-386. Power Spectral Density Plot SDM Antenna WF7a Low Power Indoor (80MHz 802.11ax (UNII Band 7) – Ch. 151, MCS11)



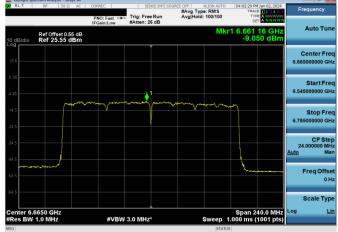
Plot 7-384. Power Spectral Density Plot SDM Antenna WF7a Low Power Indoor (40MHz 802.11ax (UNII Band 7) – Ch. 155, MCS11)



Plot 7-387. Power Spectral Density Plot SDM Antenna WF8 Low Power Indoor (160MHz 802.11ax (UNII Band 7) – Ch. 143, MCS11)



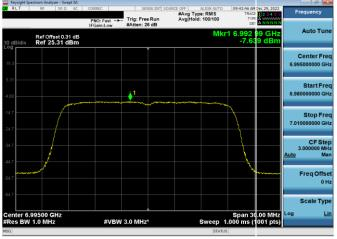
Plot 7-385. Power Spectral Density Plot SDM Antenna WF8 Low Power Indoor (80MHz 802.11ax (UNII Band 7) – Ch. 151, MCS11)



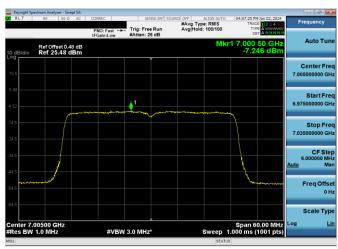
Plot 7-388. Power Spectral Density Plot SDM Antenna WF7a Low Power Indoor (160MHz 802.11ax (UNII Band 7) – Ch. 143, MCS11)

FCC ID: BCGA2902 IC: 579C-A2902	element	MEASUREMENT REPORT (Certification)	Approved by: Technical Manager
Test Report S/N:	Test Dates:	EUT Type:	Dogg 420 of 226
1C2311270063-13-R1.BCG	11/29/2023 - 04/04/2024	Tablet Device	Page 139 of 336





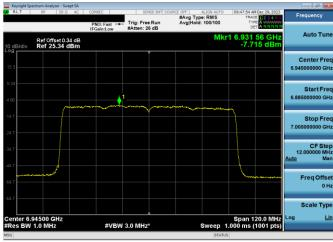
Plot 7-389. Power Spectral Density Plot SDM Antenna WF8 Low Power Indoor (20MHz 802.11ax (UNII Band 8) – Ch. 209, MCS11)



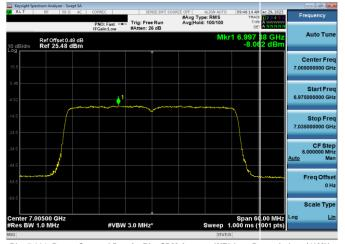
Plot 7-392. Power Spectral Density Plot SDM Antenna WF7a Low Power Indoor (40MHz 802.11ax (UNII Band 8) – Ch. 211, MCS11)



Plot 7-390. Power Spectral Density Plot SDM Antenna WF7a Low Power Indoor (20MHz 802.11ax (UNII Band 8) – Ch. 209, MCS11)



Plot 7-393. Power Spectral Density Plot SDM Antenna WF8 Low Power Indoor (80MHz 802.11ax (UNII Band 8) – Ch. 199, MCS11)



Plot 7-391. Power Spectral Density Plot SDM Antenna WF8 Low Power Indoor (40MHz 802.11ax (UNII Band 8) – Ch. 211, MCS11)

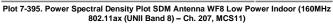


Plot 7-394. Power Spectral Density Plot SDM Antenna WF7a Low Power Indoor (80MHz 802.11ax (UNII Band 8) – Ch. 199, MCS11)

FCC ID: BCGA2902 IC: 579C-A2902	element	MEASUREMENT REPORT (Certification)	Approved by: Technical Manager
Test Report S/N:	Test Dates:	EUT Type:	Page 140 of 336
1C2311270063-13-R1.BCG	11/29/2023 - 04/04/2024	Tablet Device	Page 140 01 336









Plot 7-396. Power Spectral Density Plot SDM Antenna WF7a Low Power Indoor (160MHz 802.11ax (UNII Band 8) – Ch. 207, MCS11)

FCC ID: BCGA2902 IC: 579C-A2902	element	MEASUREMENT REPORT (Certification)	Approved by: Technical Manager
Test Report S/N:	Test Dates:	EUT Type:	Dono 4.44 of 226
1C2311270063-13-R1.BCG	11/29/2023 - 04/04/2024	Tablet Device	Page 141 of 336



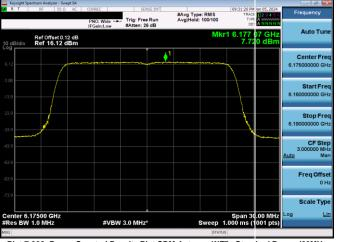




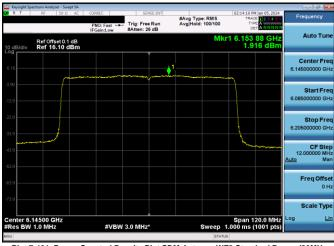
Plot 7-397. Power Spectral Density Plot SDM Antenna WF8 Standard Power (20MHz 802.11ax (UNII Band 5) – Ch. 45, MCS2)



Plot 7-400. Power Spectral Density Plot SDM Antenna WF7a Standard Power (40MHz 802.11ax (UNII Band 5) – Ch. 43, MCS2)



Plot 7-398. Power Spectral Density Plot SDM Antenna WF7a Standard Power (20MHz 802.11ax (UNII Band 5) – Ch. 45, MCS2)



Plot 7-401. Power Spectral Density Plot SDM Antenna WF8 Standard Power (80MHz 802.11ax (UNII Band 5) – Ch. 39, MCS2)



802.11ax (UNII Band 5) – Ch. 43, MCS2)



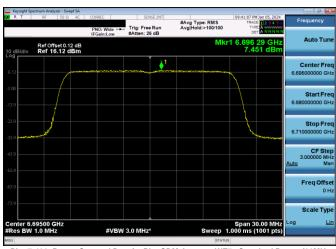
Plot 7-402. Power Spectral Density Plot SDM Antenna WF7a Standard Power (80MHz 802.11ax (UNII Band 5) – Ch. 39, MCS2)

FCC ID: BCGA2902 IC: 579C-A2902	element	MEASUREMENT REPORT (Certification)	Approved by: Technical Manager
Test Report S/N:	Test Dates:	EUT Type:	Dono 140 of 226
1C2311270063-13-R1.BCG	11/29/2023 - 04/04/2024	Tablet Device	Page 142 of 336

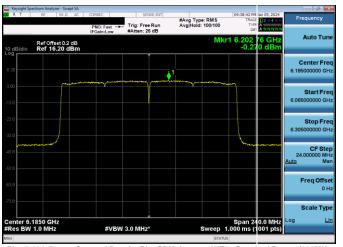




Plot 7-403. Power Spectral Density Plot SDM Antenna WF8 Standard Power (160MHz 802.11ax (UNII Band 5) - Ch. 47, MCS2)



Plot 7-406. Power Spectral Density Plot SDM Antenna WF7a Standard Power (20MHz 802.11ax (UNII Band 7) – Ch. 149, MCS2)



Plot 7-404. Power Spectral Density Plot SDM Antenna WF7a Standard Power (160MHz 802.11ax (UNII Band 5) – Ch. 47, MCS2)



Plot 7-407. Power Spectral Density Plot SDM Antenna WF8 Standard Power (40MHz 802.11ax (UNII Band 7) – Ch. 155, MCS2)



Plot 7-405. Power Spectral Density Plot SDM Antenna WF8 Standard Power (20MHz 802.11ax (UNII Band 7) - Ch. 149, MCS2)



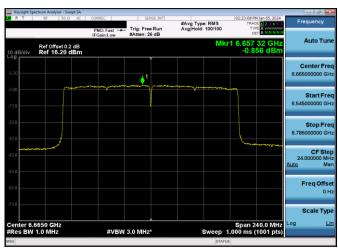
Plot 7-408. Power Spectral Density Plot SDM Antenna WF7a Standard Power (40MHz 802.11ax (UNII Band 7) – Ch. 155, MCS2)

FCC ID: BCGA2902 IC: 579C-A2902	element	MEASUREMENT REPORT (Certification)	Approved by: Technical Manager
Test Report S/N:	Test Dates:	EUT Type:	Page 143 of 336
1C2311270063-13-R1.BCG	11/29/2023 - 04/04/2024	Tablet Device	Page 143 01 336





Plot 7-409. Power Spectral Density Plot SDM Antenna WF8 Standard Power (80MHz 802.11ax (UNII Band 7) - Ch. 151, MCS2)



Plot 7-411. Power Spectral Density Plot SDM Antenna WF8 Standard Power (160MHz 802.11ax (UNII Band 7) – Ch. 143, MCS2)



Plot 7-410. Power Spectral Density Plot SDM Antenna WF7a Standard Power (80MHz 802.11ax (UNII Band 7) – Ch. 151, MCS2)



Plot 7-412. Power Spectral Density Plot SDM Antenna WF7a Standard Power (160MHz 802.11ax (UNII Band 7) – Ch. 143, MCS2)

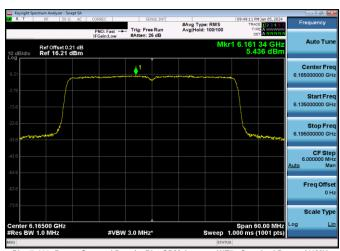
FCC ID: BCGA2902 IC: 579C-A2902	element	MEASUREMENT REPORT (Certification)	Approved by: Technical Manager
Test Report S/N:	Test Dates:	EUT Type:	Dogo 444 of 226
1C2311270063-13-R1.BCG	11/29/2023 - 04/04/2024	Tablet Device	Page 144 of 336



Mid Data Rate



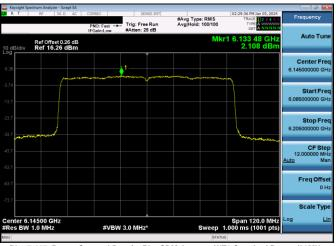
Plot 7-413. Power Spectral Density Plot SDM Antenna WF8 Standard Power (20MHz 802.11ax (UNII Band 5) – Ch. 45, MCS4)



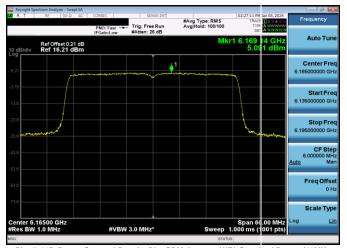
Plot 7-416. Power Spectral Density Plot SDM Antenna WF7a Standard Power (40MHz 802.11ax (UNII Band 5) – Ch. 43, MCS4)



Plot 7-414. Power Spectral Density Plot SDM Antenna WF7a Standard Power (20MHz 802.11ax (UNII Band 5) – Ch. 45, MCS4)



Plot 7-417. Power Spectral Density Plot SDM Antenna WF8 Standard Power (80MHz 802.11ax (UNII Band 5) – Ch. 39, MCS4)



Plot 7-415. Power Spectral Density Plot SDM Antenna WF8 Standard Power (40MHz 802.11ax (UNII Band 5) – Ch. 43, MCS4)



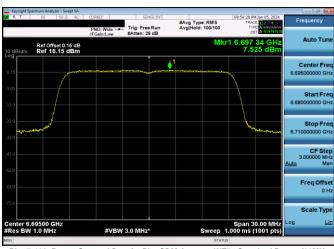
Plot 7-418. Power Spectral Density Plot SDM Antenna WF7a Standard Power (80MHz 802.11ax (UNII Band 5) – Ch. 39, MCS4)

FCC ID: BCGA2902 IC: 579C-A2902	element	MEASUREMENT REPORT (Certification)	Approved by: Technical Manager
Test Report S/N:	Test Dates:	EUT Type:	Page 145 of 336
1C2311270063-13-R1.BCG	11/29/2023 - 04/04/2024	Tablet Device	Page 145 01 336





Plot 7-419. Power Spectral Density Plot SDM Antenna WF8 Standard Power (160MHz 802.11ax (UNII Band 5) - Ch. 47, MCS4)



Plot 7-422. Power Spectral Density Plot SDM Antenna WF7a Standard Power (20MHz 802.11ax (UNII Band 7) – Ch. 149, MCS4)



Plot 7-420. Power Spectral Density Plot SDM Antenna WF7a Standard Power (160MHz 802.11ax (UNII Band 5) – Ch. 47, MCS4)



Plot 7-423. Power Spectral Density Plot SDM Antenna WF8 Standard Power (40MHz 802.11ax (UNII Band 7) – Ch. 155, MCS4)



Plot 7-421. Power Spectral Density Plot SDM Antenna WF8 Standard Power (20MHz 802.11ax (UNII Band 7) - Ch. 149, MCS4)



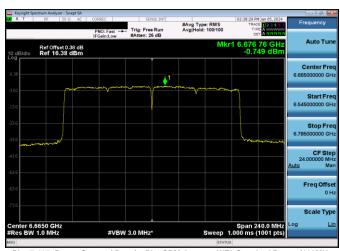
Plot 7-424. Power Spectral Density Plot SDM Antenna WF7a Standard Power (40MHz 802.11ax (UNII Band 7) – Ch. 155, MCS4)

FCC ID: BCGA2902 IC: 579C-A2902	element	MEASUREMENT REPORT (Certification)	Approved by: Technical Manager
Test Report S/N:	Test Dates:	EUT Type:	Page 146 of 336
1C2311270063-13-R1.BCG	11/29/2023 - 04/04/2024	Tablet Device	Page 146 01 336





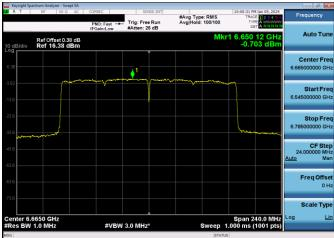
Plot 7-425. Power Spectral Density Plot SDM Antenna WF8 Standard Power (80MHz 802.11ax (UNII Band 7) - Ch. 151, MCS4)



Plot 7-427. Power Spectral Density Plot SDM Antenna WF8 Standard Power (160MHz 802.11ax (UNII Band 7) – Ch. 143, MCS4)



Plot 7-426. Power Spectral Density Plot SDM Antenna WF7a Standard Power (80MHz 802.11ax (UNII Band 7) – Ch. 151, MCS4)



Plot 7-428. Power Spectral Density Plot SDM Antenna WF7a Standard Power (160MHz 802.11ax (UNII Band 7) – Ch. 143, MCS4)

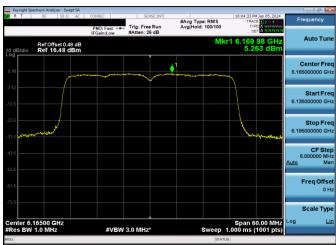
FCC ID: BCGA2902 IC: 579C-A2902	element	MEASUREMENT REPORT (Certification)	Approved by: Technical Manager
Test Report S/N:	Test Dates:	EUT Type:	Page 147 of 336
1C2311270063-13-R1.BCG	11/29/2023 - 04/04/2024	Tablet Device	Page 147 01 336



High Data Rate



Plot 7-429. Power Spectral Density Plot SDM Antenna WF8 Standard Power (20MHz 802.11ax (UNII Band 5) – Ch. 45, MCS11)



Plot 7-432. Power Spectral Density Plot SDM Antenna WF7a Standard Power (40MHz 802.11ax (UNII Band 5) – Ch. 43, MCS11)



Plot 7-430. Power Spectral Density Plot SDM Antenna WF7a Standard Power (20MHz 802.11ax (UNII Band 5) – Ch. 45, MCS11)



Plot 7-433. Power Spectral Density Plot SDM Antenna WF8 Standard Power (80MHz 802.11ax (UNII Band 5) - Ch. 39, MCS11)



Plot 7-431. Power Spectral Density Plot SDM Antenna WF8 Standard Power (40MHz 802.11ax (UNII Band 5) – Ch. 43, MCS11)



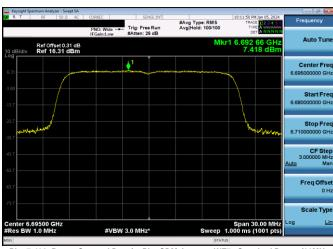
Plot 7-434. Power Spectral Density Plot SDM Antenna WF7a Standard Power (80MHz 802.11ax (UNII Band 5) – Ch. 39, MCS11)

FCC ID: BCGA2902 IC: 579C-A2902	element	MEASUREMENT REPORT (Certification)	Approved by: Technical Manager
Test Report S/N:	Test Dates:	EUT Type:	Dogg 440 of 226
1C2311270063-13-R1.BCG	11/29/2023 - 04/04/2024	Tablet Device	Page 148 of 336

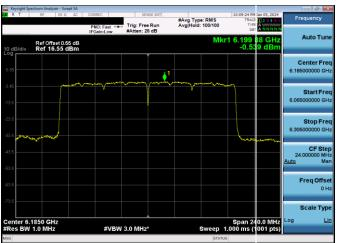




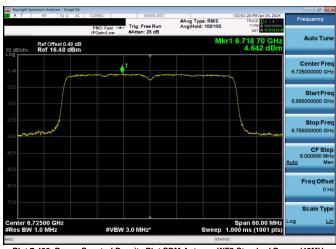
Plot 7-435. Power Spectral Density Plot SDM Antenna WF8 Standard Power (160MHz 802.11ax (UNII Band 5) – Ch. 47, MCS11)



Plot 7-438. Power Spectral Density Plot SDM Antenna WF7a Standard Power (20MHz 802.11ax (UNII Band 7) – Ch. 149, MCS11)



Plot 7-436. Power Spectral Density Plot SDM Antenna WF7a Standard Power (160MHz 802.11ax (UNII Band 5) – Ch. 47, MCS11)



Plot 7-439. Power Spectral Density Plot SDM Antenna WF8 Standard Power (40MHz 802.11ax (UNII Band 7) - Ch. 155, MCS11)



Plot 7-437. Power Spectral Density Plot SDM Antenna WF8 Standard Power (20MHz 802.11ax (UNII Band 7) - Ch. 149, MCS11)



Plot 7-440. Power Spectral Density Plot SDM Antenna WF7a Standard Power (40MHz 802.11ax (UNII Band 7) – Ch. 155, MCS11)

FCC ID: BCGA2902 IC: 579C-A2902	element	MEASUREMENT REPORT (Certification)	Approved by: Technical Manager
Test Report S/N:	Test Dates:	EUT Type:	Dogg 440 of 226
1C2311270063-13-R1.BCG	11/29/2023 - 04/04/2024	Tablet Device	Page 149 of 336