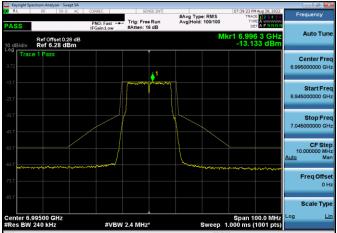


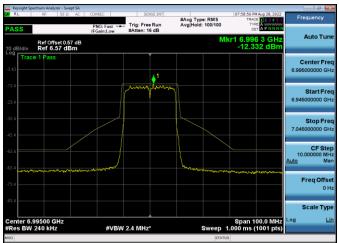
Plot 7-386. In-Band Emission Plot Antenna 5b (80MHz 802.11ax (UNII Band 7) – Ch. 151, MCS11)



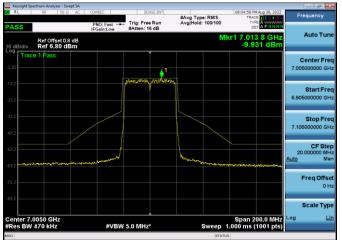
Plot 7-387. In-Band Emission Plot Antenna 5b (160MHz 802.11ax (UNII Band 7) – Ch. 143, MCS11)



Plot 7-388. In-Band Emission Plot Antenna 5b (20MHz 802.11a (UNII Band 8) – Ch. 209, 54Mbps)



Plot 7-389. In-Band Emission Plot Antenna 5b (20MHz 802.11ax (UNII Band 8) – Ch. 209, MCS11)

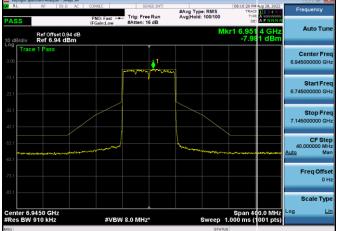


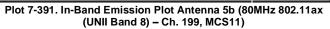
Plot 7-390. In-Band Emission Plot Antenna 5b (40MHz 802.11ax (UNII Band 8) – Ch. 211, MCS11)

FCC ID: BCGA2435 IC: 579C-A2435	element	MEASUREMENT REPORT (CERTIFICATION)	Approved by: Technical Manager
Test Report S/N:	Test Dates:	EUT Type:	Dage 100 of 202
1C2205090025-21-R3.BCG	05/27/2022 - 9/12/2022	Tablet Device	Page 128 of 282

V 10.5 12/15/2021

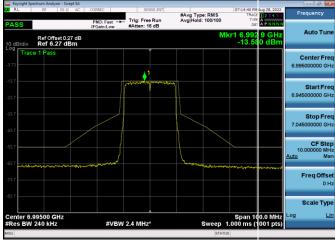




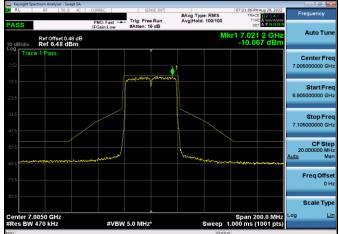




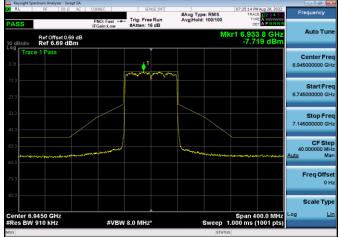
Plot 7-392. In-Band Emission Plot Antenna 5b (160MHz 802.11ax (UNII Band 8) – Ch. 207, MCS11)



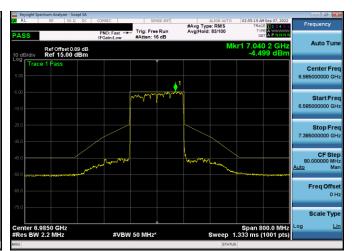
Plot 7-393. In-Band Emission Plot Antenna 5b (20MHz 802.11ax (UNII Band 8) – Ch. 209, MCS11)



Plot 7-394. In-Band Emission Plot Antenna 5b (40MHz 802.11ax (UNII Band 8) – Ch. 211, MCS11)



Plot 7-395. In-Band Emission Plot Antenna 5b (80MHz 802.11ax (UNII Band 8) – Ch. 199, MCS11)



Plot 7-396. In-Band Emission Plot Antenna 5b (160MHz 802.11ax (UNII Band 8) – Ch. 207, MCS11)

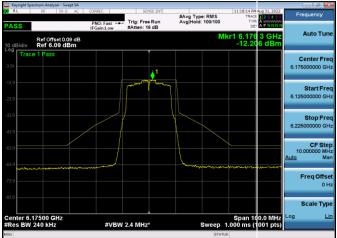
FCC ID: BCGA2435 IC: 579C-A2435	element	MEASUREMENT REPORT (CERTIFICATION)	Approved by: Technical Manager
Test Report S/N:	Test Dates:	EUT Type:	Dage 100 of 000
1C2205090025-21-R3.BCG	05/27/2022 - 9/12/2022	Tablet Device	Page 129 of 282

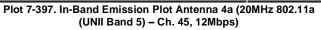
V 10.5 12/15/2021

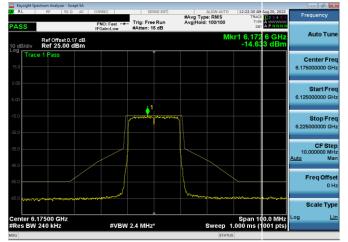


7.5.2 Antenna 4a In-Band Emission Measurements

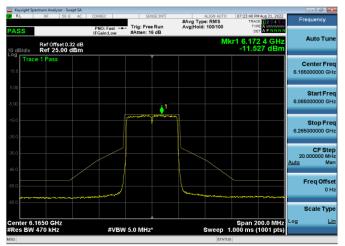
Low Data Rate



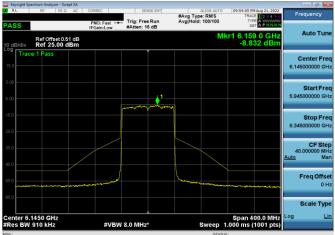




Plot 7-398. In-Band Emission Plot Antenna 4a (20MHz 802.11ax (UNII Band 5) – Ch. 45, MCS2)



Plot 7-399. In-Band Emission Plot Antenna 4a (40MHz 802.11ax (UNII Band 5) – Ch. 43, MCS2)

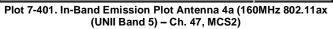


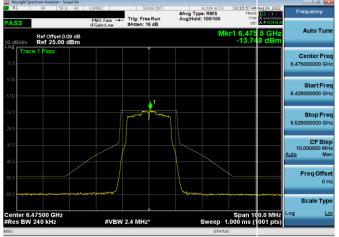
Plot 7-400. In-Band Emission Plot Antenna 4a (80MHz 802.11ax (UNII Band 5) – Ch. 39, MCS2)

FCC ID: BCGA2435 IC: 579C-A2435	element	MEASUREMENT REPORT (CERTIFICATION)	Approved by: Technical Manager
Test Report S/N:	Test Dates:	EUT Type:	Dama 400 af 000
1C2205090025-21-R3.BCG	05/27/2022 - 9/12/2022	Tablet Device	Page 130 of 282
			V 10 5 12/15/2021

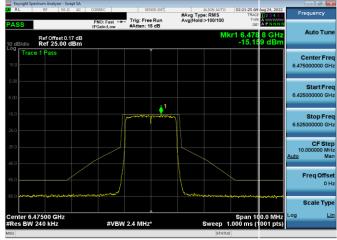




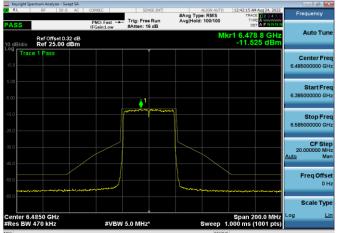




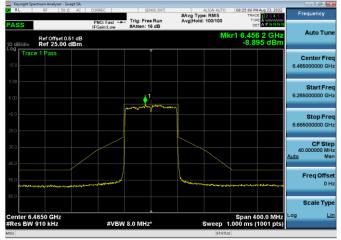
Plot 7-402. In-Band Emission Plot Antenna 4a (20MHz 802.11a (UNII Band 6) – Ch. 105, 12Mbps)



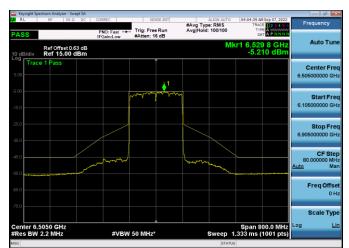
Plot 7-403. In-Band Emission Plot Antenna 4a (20MHz 802.11ax (UNII Band 6) – Ch. 105, MCS2)



Plot 7-404. In-Band Emission Plot Antenna 4a (40MHz 802.11ax (UNII Band 6) – Ch. 107, MCS2)



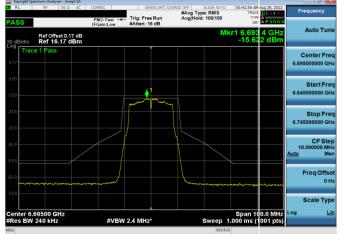
Plot 7-405. In-Band Emission Plot Antenna 4a (80MHz 802.11ax (UNII Band 6) – Ch. 103, MCS2)

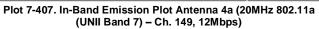


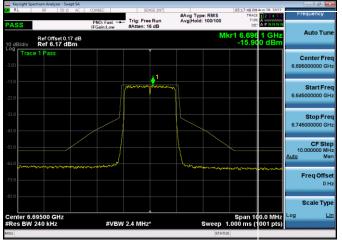
Plot 7-406. In-Band Emission Plot Antenna 4a (160MHz 802.11ax (UNII Band 6) – Ch. 111, MCS2)

FCC ID: BCGA2435 IC: 579C-A2435	element	MEASUREMENT REPORT (CERTIFICATION)	Approved by: Technical Manager
Test Report S/N:	Test Dates:	EUT Type:	Dage 121 of 202
1C2205090025-21-R3.BCG	05/27/2022 - 9/12/2022	Tablet Device	Page 131 of 282
			V 10.5 12/15/2021

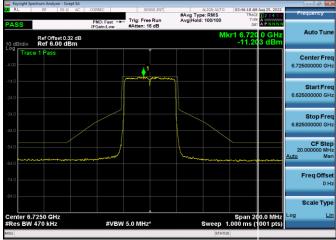


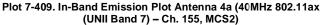


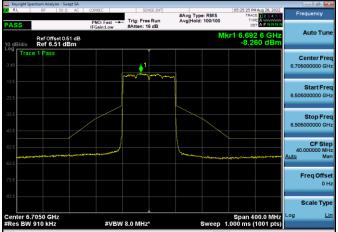




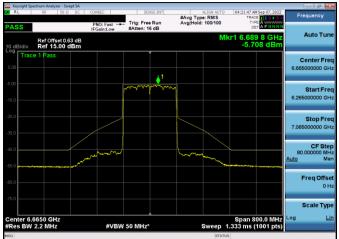
Plot 7-408. In-Band Emission Plot Antenna 4a (20MHz 802.11ax (UNII Band 7) – Ch. 149, MCS2)



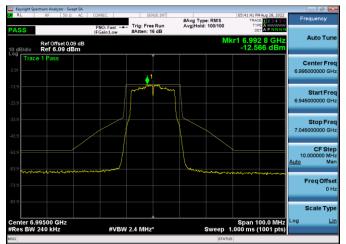




Plot 7-410. In-Band Emission Plot Antenna 4a (80MHz 802.11ax (UNII Band 7) – Ch. 151, MCS2)



Plot 7-411. In-Band Emission Plot Antenna 4a (160MHz 802.11ax (UNII Band 7) – Ch. 143, MCS2)

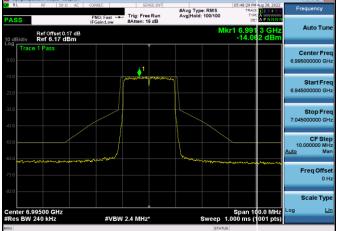


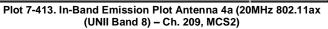
Plot 7-412. In-Band Emission Plot Antenna 4a (20MHz 802.11a (UNII Band 8) – Ch. 209, 12Mbps)

FCC ID: BCGA2435 IC: 579C-A2435	element	MEASUREMENT REPORT (CERTIFICATION)	Approved by: Technical Manager
Test Report S/N:	Test Dates:	EUT Type:	Dega 122 of 282
1C2205090025-21-R3.BCG	05/27/2022 - 9/12/2022	Tablet Device	Page 132 of 282

V 10.5 12/15/2021

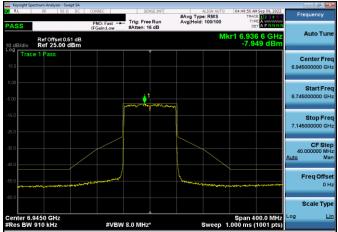




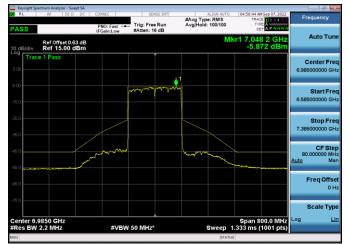




Plot 7-414. In-Band Emission Plot Antenna 4a (40MHz 802.11ax (UNII Band 8) – Ch. 211, MCS2)



Plot 7-415. In-Band Emission Plot Antenna 4a (80MHz 802.11ax (UNII Band 8) – Ch. 199, MCS2)

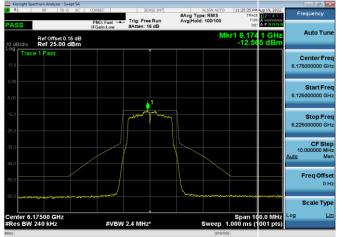


Plot 7-416. In-Band Emission Plot Antenna 4a (160MHz 802.11ax (UNII Band 8) – Ch. 207, MCS2)

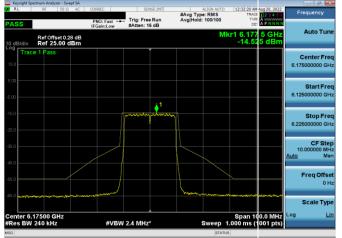
FCC ID: BCGA2435 IC: 579C-A2435	element	MEASUREMENT REPORT (CERTIFICATION)	Approved by: Technical Manager
Test Report S/N:	Test Dates:	EUT Type:	Dega 122 of 202
1C2205090025-21-R3.BCG	05/27/2022 - 9/12/2022	Tablet Device	Page 133 of 282
	•	·	V 10.5 12/15/2021



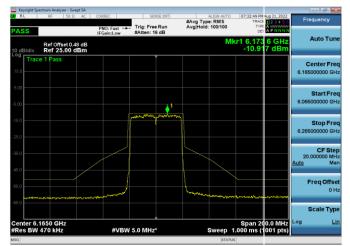
Mid Data Rate



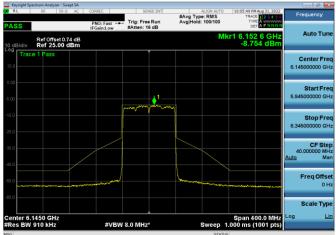
Plot 7-417. In-Band Emission Plot Antenna 4a (20MHz 802.11a (UNII Band 5) – Ch. 45, 24Mbps)



Plot 7-418. In-Band Emission Plot Antenna 4a (20MHz 802.11ax (UNII Band 5) – Ch. 45, MCS4)



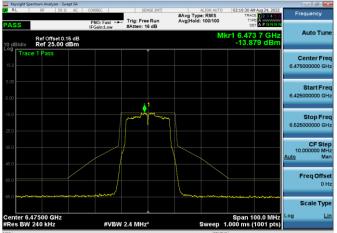
Plot 7-419. In-Band Emission Plot Antenna 4a (40MHz 802.11ax (UNII Band 5) – Ch. 43, MCS4)



Plot 7-420. In-Band Emission Plot Antenna 4a (80MHz 802.11ax (UNII Band 5) – Ch. 39, MCS4)



Plot 7-421. In-Band Emission Plot Antenna 4a (160MHz 802.11ax (UNII Band 5) – Ch. 47, MCS4)

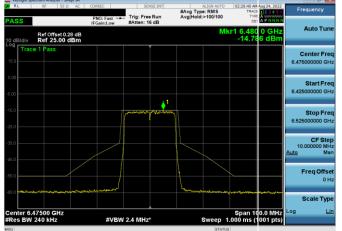


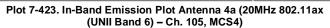
Plot 7-422. In-Band Emission Plot Antenna 4a (20MHz 802.11a (UNII Band 6) – Ch. 105, 24Mbps)

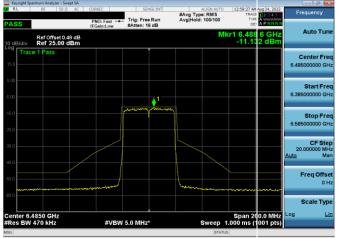
FCC ID: BCGA2435 IC: 579C-A2435	element	MEASUREMENT REPORT (CERTIFICATION)	Approved by: Technical Manager
Test Report S/N:	Test Dates:	EUT Type:	Dama 404 of 000
1C2205090025-21-R3.BCG	05/27/2022 - 9/12/2022	Tablet Device	Page 134 of 282

V 10.5 12/15/2021

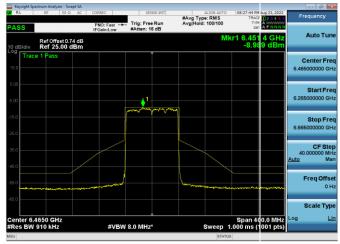




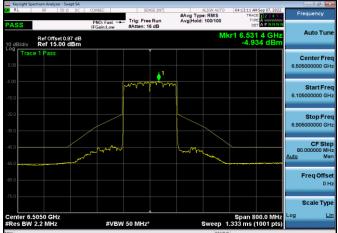




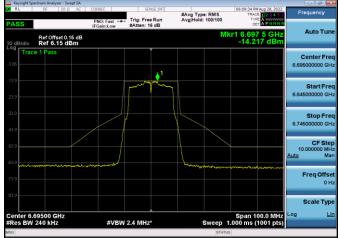
Plot 7-424. In-Band Emission Plot Antenna 4a (40MHz 802.11ax (UNII Band 6) – Ch. 107, MCS4)



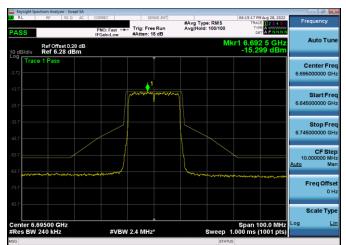
Plot 7-425. In-Band Emission Plot Antenna 4a (80MHz 802.11ax (UNII Band 6) – Ch. 103, MCS4)



Plot 7-426. In-Band Emission Plot Antenna 4a (160MHz 802.11ax (UNII Band 6) – Ch. 111, MCS4)



Plot 7-427. In-Band Emission Plot Antenna 4a (20MHz 802.11a (UNII Band 7) – Ch. 149, 24Mbps)

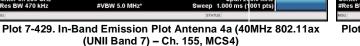


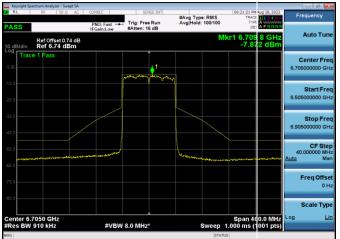
Plot 7-428. In-Band Emission Plot Antenna 4a (20MHz 802.11ax (UNII Band 7) – Ch. 149, MCS4)

FCC ID: BCGA2435 IC: 579C-A2435	element	MEASUREMENT REPORT (CERTIFICATION)	Approved by: Technical Manager
Test Report S/N:	Test Dates:	EUT Type:	Dage 125 of 202
1C2205090025-21-R3.BCG	05/27/2022 - 9/12/2022	Tablet Device	Page 135 of 282
			V 10.5 12/15/2021

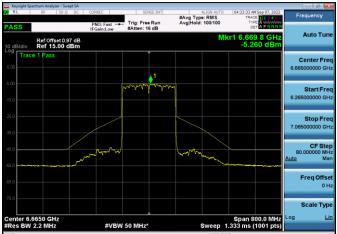




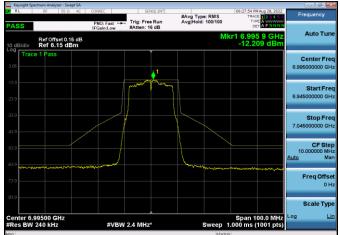




Plot 7-430. In-Band Emission Plot Antenna 4a (80MHz 802.11ax (UNII Band 7) – Ch. 151, MCS4)



Plot 7-431. In-Band Emission Plot Antenna 4a (160MHz 802.11ax (UNII Band 7) – Ch. 143, MCS4)

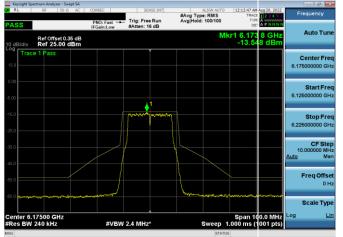


Plot 7-432. In-Band Emission Plot Antenna 4a (20MHz 802.11a (UNII Band 8) – Ch. 209, 24Mbps)

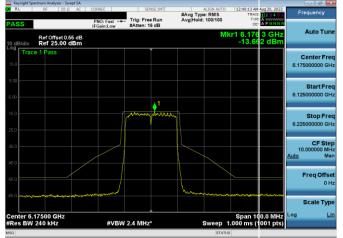
FCC ID: BCGA2435 IC: 579C-A2435	element	MEASUREMENT REPORT (CERTIFICATION)	Approved by: Technical Manager
Test Report S/N:	Test Dates:	EUT Type:	Dega 126 of 282
1C2205090025-21-R3.BCG	05/27/2022 - 9/12/2022	Tablet Device	Page 136 of 282
	•	·	V 10.5 12/15/2021



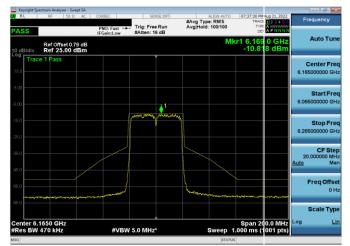
High Data Rate



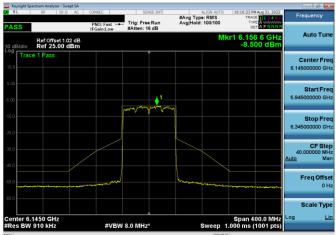
Plot 7-433. In-Band Emission Plot Antenna 4a (20MHz 802.11a (UNII Band 5) – Ch. 45, 54Mbps)



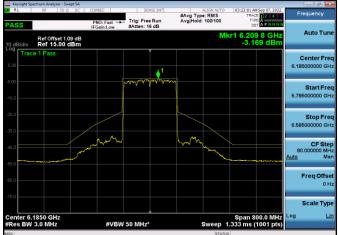
Plot 7-434. In-Band Emission Plot Antenna 4a (20MHz 802.11ax (UNII Band 5) – Ch. 45, MCS11)



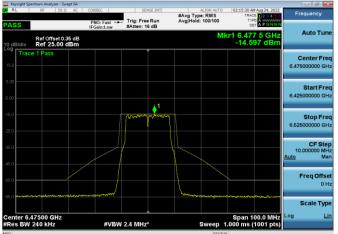
Plot 7-435. In-Band Emission Plot Antenna 4a (40MHz 802.11ax (UNII Band 5) – Ch. 43, MCS11)



Plot 7-436. In-Band Emission Plot Antenna 4a (80MHz 802.11ax (UNII Band 5) – Ch. 39, MCS11)



Plot 7-437. In-Band Emission Plot Antenna 4a (160MHz 802.11ax (UNII Band 5) – Ch. 47, MCS11)

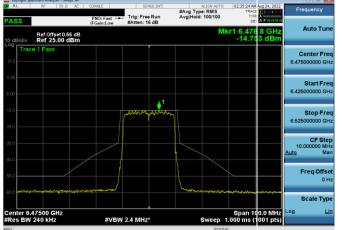


Plot 7-438. In-Band Emission Plot Antenna 4a (20MHz 802.11a (UNII Band 6) – Ch. 105, 54Mbps)

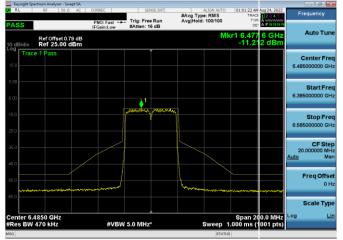
FCC ID: BCGA2435 IC: 579C-A2435	element	MEASUREMENT REPORT (CERTIFICATION)	Approved by: Technical Manager
Test Report S/N:	Test Dates:	EUT Type:	D 407 f 000
1C2205090025-21-R3.BCG	05/27/2022 - 9/12/2022	Tablet Device	Page 137 of 282

V 10.5 12/15/2021

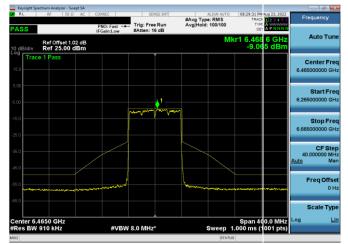




Plot 7-439. In-Band Emission Plot Antenna 4a (20MHz 802.11ax (UNII Band 6) – Ch. 105, MCS11)



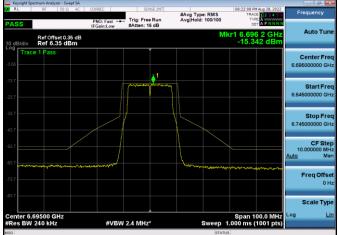
Plot 7-440. In-Band Emission Plot Antenna 4a (40MHz 802.11ax (UNII Band 6) – Ch. 107, MCS11)



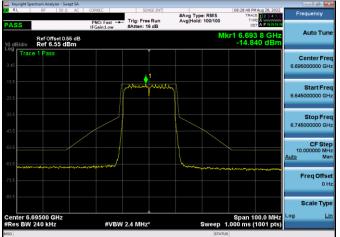
Plot 7-441. In-Band Emission Plot Antenna 4a (80MHz 802.11ax (UNII Band 6) – Ch. 103, MCS11)



Plot 7-442. In-Band Emission Plot Antenna 4a (160MHz 802.11ax (UNII Band 6) – Ch. 111, MCS11)



Plot 7-443. In-Band Emission Plot Antenna 4a (20MHz 802.11a (UNII Band 7) – Ch. 149, 54Mbps)

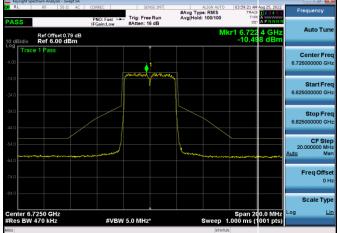


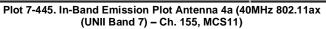
Plot 7-444. In-Band Emission Plot Antenna 4a (20MHz 802.11ax (UNII Band 7) – Ch. 149, MCS11)

FCC ID: BCGA2435 IC: 579C-A2435	element	MEASUREMENT REPORT (CERTIFICATION)	Approved by: Technical Manager
Test Report S/N:	Test Dates:	EUT Type:	Dama 400 of 000
1C2205090025-21-R3.BCG	05/27/2022 - 9/12/2022	Tablet Device	Page 138 of 282

V 10.5 12/15/2021

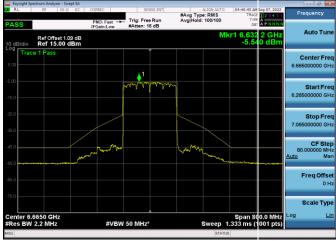




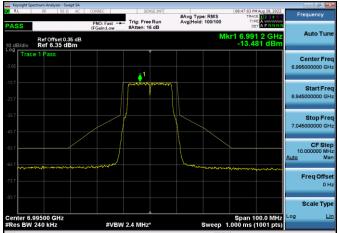




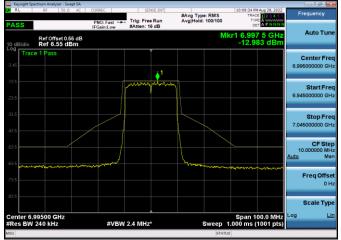
Plot 7-446. In-Band Emission Plot Antenna 4a (80MHz 802.11ax (UNII Band 7) – Ch. 151, MCS11)



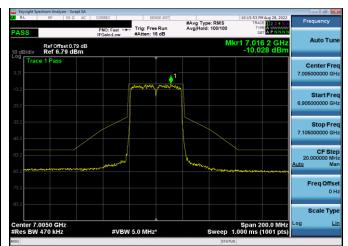
Plot 7-447. In-Band Emission Plot Antenna 4a (160MHz 802.11ax (UNII Band 7) – Ch. 143, MCS11)



Plot 7-448. In-Band Emission Plot Antenna 4a (20MHz 802.11a (UNII Band 8) – Ch. 209, 54Mbps)



Plot 7-449. In-Band Emission Plot Antenna 4a (20MHz 802.11ax (UNII Band 8) – Ch. 209, MCS11)



Plot 7-450. In-Band Emission Plot Antenna 4a (40MHz 802.11ax (UNII Band 8) – Ch. 211, MCS11)

FCC ID: BCGA2435 IC: 579C-A2435	element	MEASUREMENT REPORT (CERTIFICATION)	Approved by: Technical Manager
Test Report S/N:	Test Dates:	EUT Type:	Dage 120 of 202
1C2205090025-21-R3.BCG	05/27/2022 - 9/12/2022	Tablet Device	Page 139 of 282

V 10.5 12/15/2021