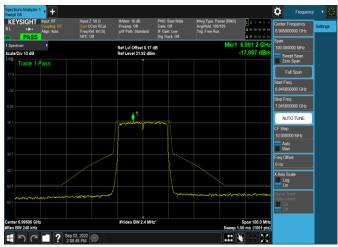
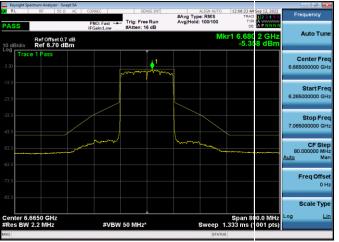




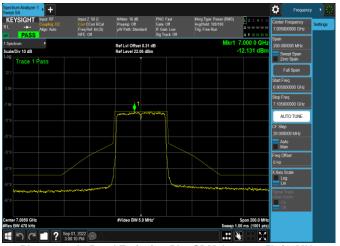
Plot 7-479. In-Band Emission Plot SDM Antenna 5b (160MHz 802.11ax (UNII Band 7) – Ch. 143, MCS2)



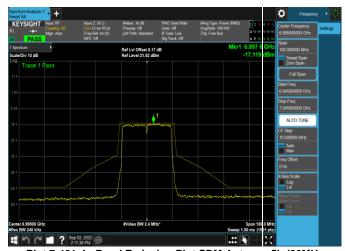
Plot 7-482. In-Band Emission Plot SDM Antenna 4a (20MHz 802.11ax (UNII Band 8) - Ch. 209, MCS2)



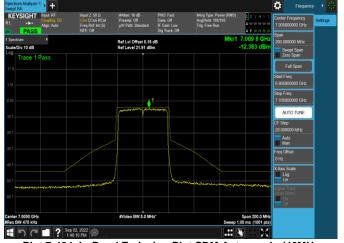
Plot 7-480. In-Band Emission Plot SDM Antenna 4a (160MHz 802.11ax (UNII Band 7) – Ch. 143, MCS2)



Plot 7-483. In-Band Emission Plot SDM Antenna 5b (40MHz 802.11ax (UNII Band 8) - Ch. 211, MCS2)



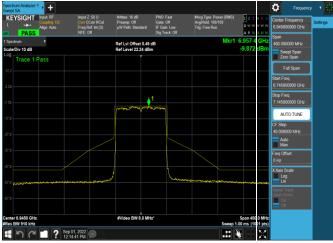
Plot 7-481. In-Band Emission Plot SDM Antenna 5b (20MHz 802.11ax (UNII Band 8) - Ch. 209, MCS2)



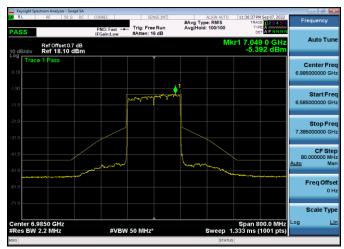
Plot 7-484. In-Band Emission Plot SDM Antenna 4a (40MHz 802.11ax (UNII Band 8) – Ch. 211, MCS2)

FCC ID: BCGA2435 IC: 579C-A2435	element	MEASUREMENT REPORT (CERTIFICATION)	Approved by: Technical Manager
Test Report S/N:	Test Dates:	EUT Type:	Page 145 of 282
1C2205090025-21-R2.BCG	05/27/2022 - 9/12/2022	Tablet Device	Fage 145 01 282

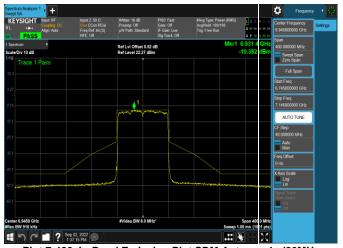




Plot 7-485. In-Band Emission Plot SDM Antenna 5b (80MHz 802.11ax (UNII Band 8) - Ch. 199, MCS2)



Plot 7-487. In-Band Emission Plot SDM Antenna 5b (160MHz 802.11ax (UNII Band 8) - Ch. 207, MCS2)



Plot 7-486. In-Band Emission Plot SDM Antenna 4a (80MHz 802.11ax (UNII Band 8) – Ch. 199, MCS2)

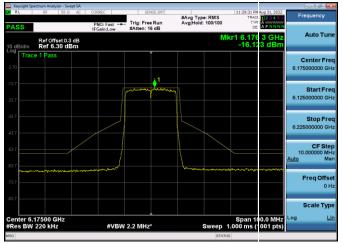


Plot 7-488. In-Band Emission Plot SDM Antenna 4a (160MHz 802.11ax (UNII Band 8) – Ch. 207, MCS2)

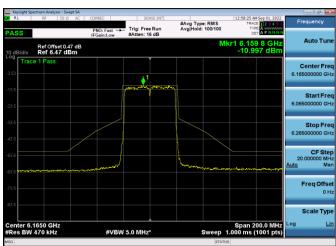
FCC ID: BCGA2435 IC: 579C-A2435	element	MEASUREMENT REPORT (CERTIFICATION)	Approved by: Technical Manager
Test Report S/N:	Test Dates:	EUT Type:	Page 146 of 282
1C2205090025-21-R2.BCG	05/27/2022 - 9/12/2022	Tablet Device	Fage 140 01 282



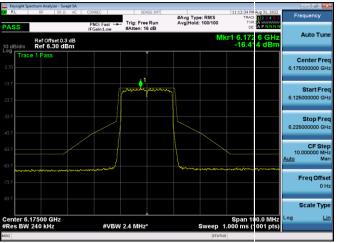
Mid Data Rate



Plot 7-489. In-Band Emission Plot SDM Antenna 5b (20MHz 802.11ax (UNII Band 5) - Ch. 45, MCS4)



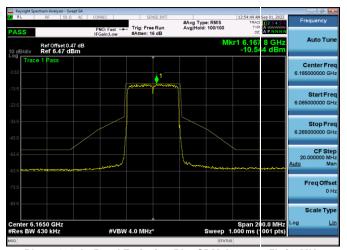
Plot 7-492. In-Band Emission Plot SDM Antenna 4a (40MHz 802.11ax (UNII Band 5) – Ch. 43, MCS4)



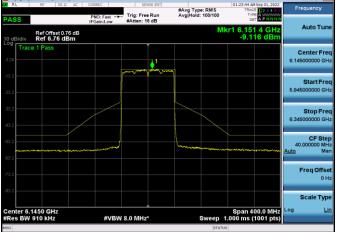
Plot 7-490. In-Band Emission Plot SDM Antenna 4a (20MHz 802.11ax (UNII Band 5) – Ch. 45, MCS4)



Plot 7-493. In-Band Emission Plot SDM Antenna 5b (80MHz 802.11ax (UNII Band 5) – Ch. 39, MCS4)



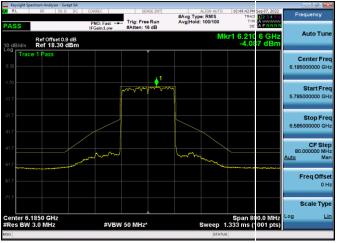
Plot 7-491. In-Band Emission Plot SDM Antenna 5b (40MHz 802.11ax (UNII Band 5) – Ch. 43, MCS4)



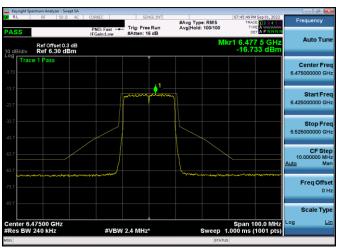
Plot 7-494. In-Band Emission Plot SDM Antenna 4a (80MHz 802.11ax (UNII Band 5) – Ch. 39, MCS4)

FCC ID: BCGA2435 IC: 579C-A2435	element	MEASUREMENT REPORT (CERTIFICATION)	Approved by: Technical Manager
Test Report S/N:	Test Dates:	EUT Type:	Page 147 of 282
1C2205090025-21-R2.BCG	05/27/2022 - 9/12/2022	Tablet Device	Fage 147 01 282





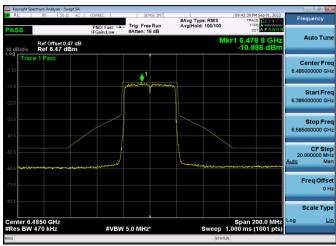
Plot 7-495. In-Band Emission Plot SDM Antenna 5b (160MHz 802.11ax (UNII Band 5) – Ch. 47, MCS4)



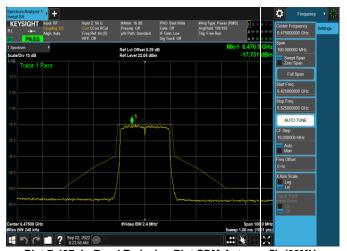
Plot 7-498. In-Band Emission Plot SDM Antenna 4a (20MHz 802.11ax (UNII Band 6) – Ch. 105, MCS4)



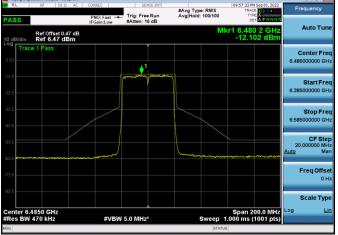
Plot 7-496. In-Band Emission Plot SDM Antenna 4a (160MHz 802.11ax (UNII Band 5) – Ch. 47, MCS4)



Plot 7-499. In-Band Emission Plot SDM Antenna 5b (40MHz 802.11ax (UNII Band 6) - Ch. 107, MCS4)



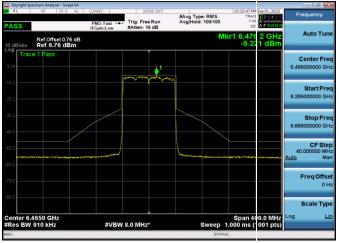
Plot 7-497. In-Band Emission Plot SDM Antenna 5b (20MHz 802.11ax (UNII Band 6) - Ch. 105, MCS4)



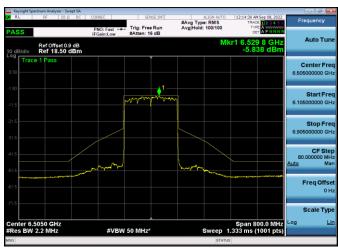
Plot 7-500. In-Band Emission Plot SDM Antenna 4a (40MHz 802.11ax (UNII Band 6) – Ch. 107, MCS4)

FCC ID: BCGA2435 IC: 579C-A2435	element	MEASUREMENT REPORT (CERTIFICATION)	Approved by: Technical Manager
Test Report S/N:	Test Dates:	EUT Type:	Page 148 of 282
1C2205090025-21-R2.BCG	05/27/2022 - 9/12/2022	Tablet Device	Fage 146 01 282





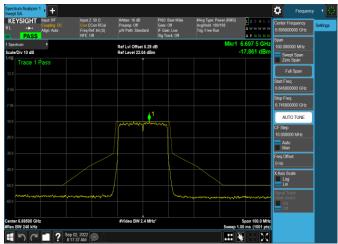
Plot 7-501. In-Band Emission Plot SDM Antenna 5b (80MHz 802.11ax (UNII Band 6) - Ch. 103, MCS4)



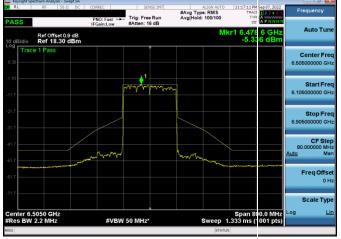
Plot 7-504. In-Band Emission Plot SDM Antenna 4a (160MHz 802.11ax (UNII Band 6) – Ch. 111, MCS4)



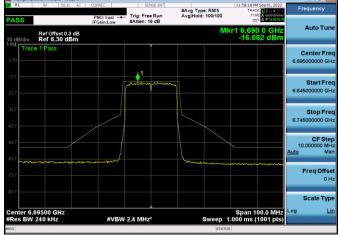
Plot 7-502. In-Band Emission Plot SDM Antenna 4a (80MHz 802.11ax (UNII Band 6) - Ch. 103, MCS4)



Plot 7-505. In-Band Emission Plot SDM Antenna 5b (20MHz 802.11ax (UNII Band 7) – Ch. 149, MCS4)



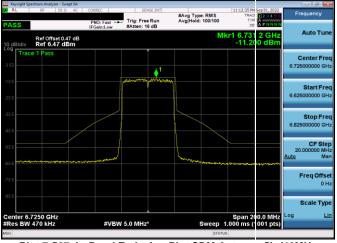
Plot 7-503. In-Band Emission Plot SDM Antenna 5b (160MHz 802.11ax (UNII Band 6) - Ch. 111, MCS4)



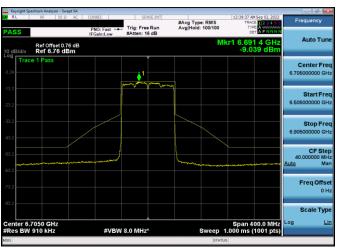
Plot 7-506. In-Band Emission Plot SDM Antenna 4a (20MHz 802.11ax (UNII Band 7) – Ch. 149, MCS4)

FCC ID: BCGA2435 IC: 579C-A2435	element	MEASUREMENT REPORT (CERTIFICATION)	Approved by: Technical Manager
Test Report S/N:	Test Dates:	EUT Type:	Page 149 of 282
1C2205090025-21-R2.BCG	05/27/2022 - 9/12/2022	Tablet Device	Fage 149 01 282

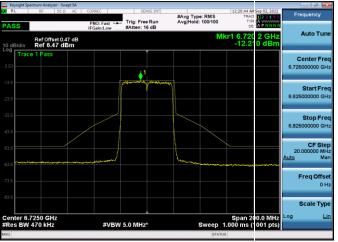




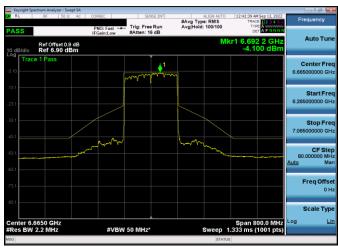
Plot 7-507. In-Band Emission Plot SDM Antenna 5b (40MHz 802.11ax (UNII Band 7) - Ch. 155, MCS4)



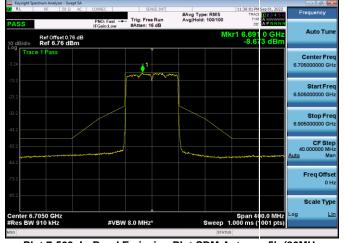
Plot 7-510. In-Band Emission Plot SDM Antenna 4a (80MHz 802.11ax (UNII Band 7) – Ch. 151, MCS4)



Plot 7-508. In-Band Emission Plot SDM Antenna 4a (40MHz 802.11ax (UNII Band 7) – Ch. 155, MCS4)



Plot 7-511. In-Band Emission Plot SDM Antenna 5b (160MHz 802.11ax (UNII Band 7) – Ch. 143, MCS4)



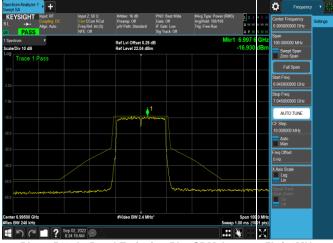
Plot 7-509. In-Band Emission Plot SDM Antenna 5b (80MHz 802.11ax (UNII Band 7) – Ch. 151, MCS4)



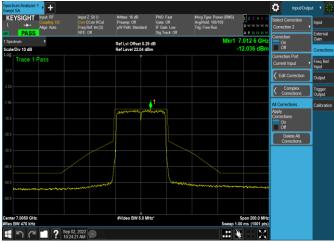
Plot 7-512. In-Band Emission Plot SDM Antenna 4a (160MHz 802.11ax (UNII Band 7) – Ch. 143, MCS4)

FCC ID: BCGA2435 IC: 579C-A2435	element	MEASUREMENT REPORT (CERTIFICATION)	Approved by: Technical Manager
Test Report S/N:	Test Dates:	EUT Type:	Page 150 of 282
1C2205090025-21-R2.BCG	05/27/2022 - 9/12/2022	Tablet Device	Fage 150 01 282

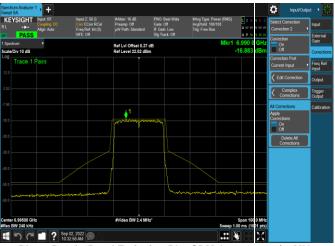




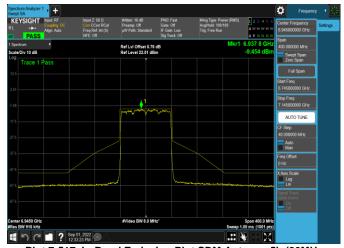
Plot 7-513. In-Band Emission Plot SDM Antenna 5b (20MHz 802.11ax (UNII Band 8) - Ch. 209, MCS4)



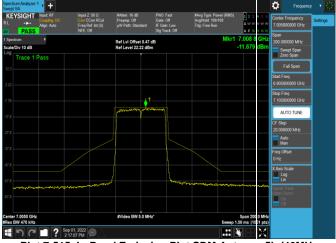
Plot 7-516. In-Band Emission Plot SDM Antenna 4a (40MHz 802.11ax (UNII Band 8) – Ch. 211, MCS4)



Plot 7-514. In-Band Emission Plot SDM Antenna 4a (20MHz 802.11ax (UNII Band 8) – Ch. 209, MCS4)



Plot 7-517. In-Band Emission Plot SDM Antenna 5b (80MHz 802.11ax (UNII Band 8) – Ch. 199, MCS4)



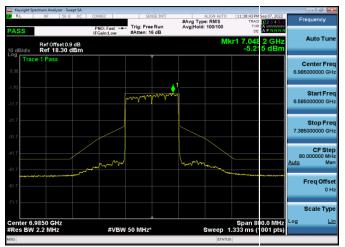
Plot 7-515. In-Band Emission Plot SDM Antenna 5b (40MHz 802.11ax (UNII Band 8) – Ch. 211, MCS4)



Plot 7-518. In-Band Emission Plot SDM Antenna 4a (80MHz 802.11ax (UNII Band 8) – Ch. 199, MCS4)

FCC ID: BCGA2435 IC: 579C-A2435	element	MEASUREMENT REPORT (CERTIFICATION)	Approved by: Technical Manager
Test Report S/N:	Test Dates:	EUT Type:	Page 151 of 282
1C2205090025-21-R2.BCG	05/27/2022 - 9/12/2022	Tablet Device	Fage 131 01 282





Plot 7-519. In-Band Emission Plot SDM Antenna 5b (160MHz 802.11ax (UNII Band 8) – Ch. 207, MCS4)

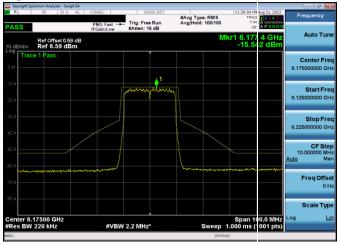


Plot 7-520. In-Band Emission Plot SDM Antenna 4a (160MHz 802.11ax (UNII Band 8) – Ch. 207, MCS4)

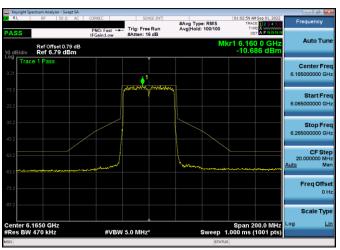
FCC ID: BCGA2435 IC: 579C-A2435	element	MEASUREMENT REPORT (CERTIFICATION)	Approved by: Technical Manager
Test Report S/N:	Test Dates:	EUT Type:	Page 152 of 282
1C2205090025-21-R2.BCG	05/27/2022 - 9/12/2022	Tablet Device	Fage 152 01 282



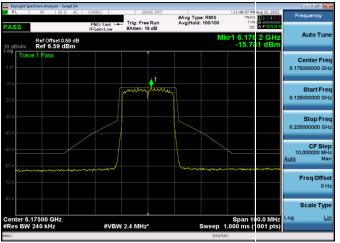
High Data Rate



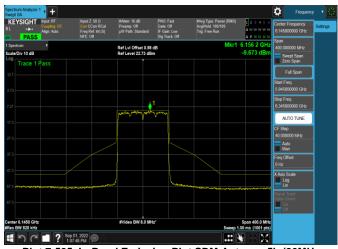
Plot 7-521. In-Band Emission Plot SDM Antenna 5b (20MHz 802.11ax (UNII Band 5) - Ch. 45, MCS11)



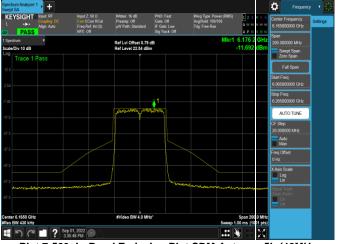
Plot 7-524. In-Band Emission Plot SDM Antenna 4a (40MHz 802.11ax (UNII Band 5) – Ch. 43, MCS11)



Plot 7-522. In-Band Emission Plot SDM Antenna 4a (20MHz 802.11ax (UNII Band 5) – Ch. 45, MCS11)



Plot 7-525. In-Band Emission Plot SDM Antenna 5b (80MHz 802.11ax (UNII Band 5) – Ch. 39, MCS11)



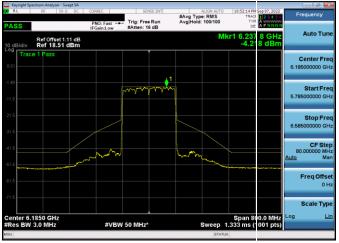
Plot 7-523. In-Band Emission Plot SDM Antenna 5b (40MHz 802.11ax (UNII Band 5) – Ch. 43, MCS11)



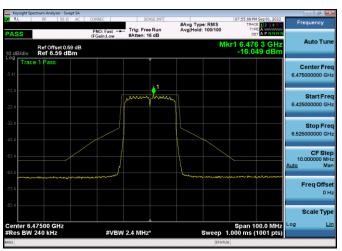
Plot 7-526. In-Band Emission Plot SDM Antenna 4a (80MHz 802.11ax (UNII Band 5) – Ch. 39, MCS11)

FCC ID: BCGA2435 IC: 579C-A2435	element	MEASUREMENT REPORT (CERTIFICATION)	Approved by: Technical Manager
Test Report S/N:	Test Dates:	EUT Type:	Page 153 of 282
1C2205090025-21-R2.BCG	05/27/2022 - 9/12/2022	Tablet Device	Fage 155 01 282





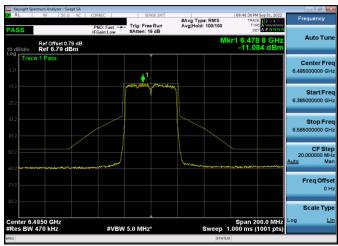
Plot 7-527. In-Band Emission Plot SDM Antenna 5b (160MHz 802.11ax (UNII Band 5) – Ch. 47, MCS11)



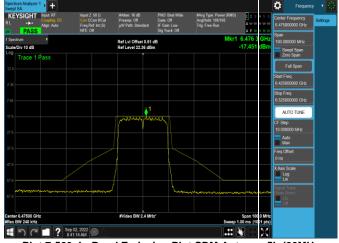
Plot 7-530. In-Band Emission Plot SDM Antenna 4a (20MHz 802.11ax (UNII Band 6) – Ch. 105, MCS11)



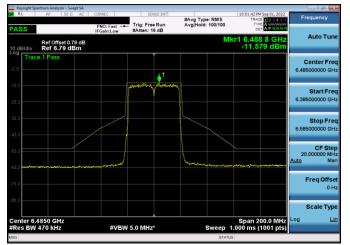
Plot 7-528. In-Band Emission Plot SDM Antenna 4a (160MHz 802.11ax (UNII Band 5) – Ch. 47, MCS11)



Plot 7-531. In-Band Emission Plot SDM Antenna 5b (40MHz 802.11ax (UNII Band 6) - Ch. 107, MCS11)



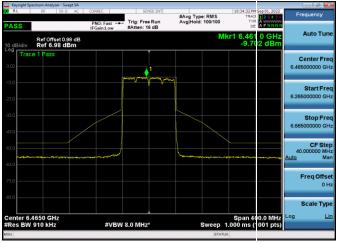
Plot 7-529. In-Band Emission Plot SDM Antenna 5b (20MHz 802.11ax (UNII Band 6) – Ch. 105, MCS11)



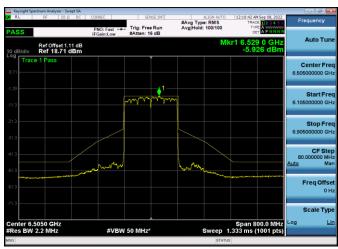
Plot 7-532. In-Band Emission Plot SDM Antenna 4a (40MHz 802.11ax (UNII Band 6) – Ch. 107, MCS11)

FCC ID: BCGA2435 IC: 579C-A2435	element	MEASUREMENT REPORT (CERTIFICATION)	Approved by: Technical Manager
Test Report S/N:	Test Dates:	EUT Type:	Page 154 of 282
1C2205090025-21-R2.BCG	05/27/2022 - 9/12/2022	Tablet Device	Fage 154 01 282

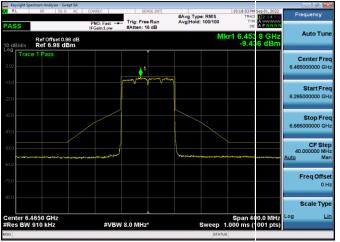




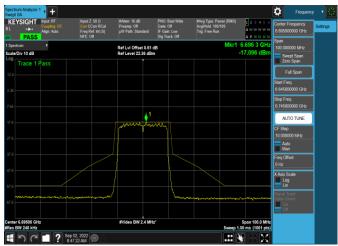
Plot 7-533. In-Band Emission Plot SDM Antenna 5b (80MHz 802.11ax (UNII Band 6) – Ch. 103, MCS11)



Plot 7-536. In-Band Emission Plot SDM Antenna 4a (160MHz 802.11ax (UNII Band 6) – Ch. 111, MCS11)



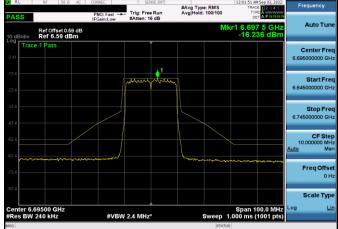
Plot 7-534. In-Band Emission Plot SDM Antenna 4a (80MHz 802.11ax (UNII Band 6) – Ch. 103, MCS11)



Plot 7-537. In-Band Emission Plot SDM Antenna 5b (20MHz 802.11ax (UNII Band 7) – Ch. 149, MCS11)



Plot 7-535. In-Band Emission Plot SDM Antenna 5b (160MHz 802.11ax (UNII Band 6) – Ch. 111, MCS11)



Plot 7-538. In-Band Emission Plot SDM Antenna 4a (20MHz 802.11ax (UNII Band 7) – Ch. 149, MCS11)

FCC ID: BCGA2435 IC: 579C-A2435	element	MEASUREMENT REPORT (CERTIFICATION)	Approved by: Technical Manager
Test Report S/N:	Test Dates:	EUT Type:	Page 155 of 282
1C2205090025-21-R2.BCG	05/27/2022 - 9/12/2022	Tablet Device	Fage 155 01 282