
REPORT NO: UL-SAR-RP11150469JD17A V3.0 Issue Date: 06 October 2016

12. Appendixes


12.1. Photos and Ports Location

Photo Reference Number	Title
PHT/001	Test configuration for the measurement of Specific Absorption Rate (SAR)
PHT/002	Back View of EUT Facing Phantom
PHT/003	Display Side of EUT Facing Phantom
PHT/004	Front View of EUT
PHT/005	Back View of EUT
PHT/006	Open View of EUT
PHT/007	Front View of Conducted Sample
PHT/008	Back View of Conducted Sample
PHT/009	Antenna Schematics


PHT/001: Test configuration for the measurement of Specific Absorption Rate (SAR)



PHT/002: Back View of EUT Facing Phantom



PHT/003: Display Side of EUT Facing Phantom



PHT/004: Front View of EUT



PHT/005: Back View of EUT



PHT/006: Open View of EUT



PHT/007: Front View of Conducted Sample



PHT/008: Back View of Conducted Sample



Issue Date: 06 October 2016

PHT/009: Antenna Schematics

