

10. SETUP PHOTOS

ANTENNA PORT CONDUCTED RF MEASUREMENT SETUP



Page 120 of 127


RADIATED RF MEASUREMENT SETUP (BELOW 1 GHz)





Page 121 of 127

RADIATED RF MEASUREMENT SETUP (ABOVE 1 GHz)






Page 122 of 127


RADIATED RF MEASUREMENT SETUP FOR PORTABLE CONFIGURATION






Page 123 of 127





Page 124 of 127





Page 125 of 127


POWERLINE CONDUCTED EMISSIONS MEASUREMENT SETUP WITH AC/DC POWER SUPPLY






Page 126 of 127

POWERLINE CONDUCTED EMISSIONS MEASUREMENT SETUP WITH LAPTOP





END OF REPORT

Page 127 of 127

UL VERIFICATION SERVICES INC. 47173 BENICIA STREET, FREMONT, CA 94538, USA This report shall not be reproduced except in full, without the written approval of UL Verification Services Inc.