


12. SETUP PHOTOS

ANTENNA PORT CONDUCTED RF MEASUREMENT SETUP




RADIATED RF MEASUREMENT SETUP (BELOW 1 GHz)







RADIATED RF MEASUREMENT SETUP (ABOVE 1 GHz)






RADIATED RF MEASUREMENT SETUP






REPORT NO: 14U17895-E5B DATE: SEPTEMBER 3, 2014 FCC ID: BCGA1599 IC: 579C-A1599




POWERLINE CONDUCTED EMISSIONS MEASUREMENT SETUP



Page 91 of 92

REPORT NO: 14U17895-E5B DATE: SEPTEMBER 3, 2014 FCC ID: BCGA1599 IC: 579C-A1599



END OF REPORT