

# 10. SETUP PHOTOS

## ANTENNA PORT CONDUCTED RF MEASUREMENT SETUP




### RADIATED RF MEASUREMENT SETUP (BELOW 1 GHz)






### RADIATED RF MEASUREMENT SETUP (ABOVE 1 GHz)







#### RADIATED RF MEASUREMENT SETUP FOR PORTABLE CONFIGURATION







REPORT NO: 15U20058-E2E DATE: MAY 27, 2015 FCC ID: BCGA1574 IC: 579C-A1574






REPORT NO: 15U20058-E2E DATE: MAY 27, 2015 FCC ID: BCGA1574 IC: 579C-A1574






REPORT NO: 15U20058-E2E DATE: MAY 27, 2015 FCC ID: BCGA1574 IC: 579C-A1574

#### POWERLINE CONDUCTED EMISSIONS MEASUREMENT SETUP





# **END OF REPORT**

Page 56 of 56