
10. SETUP PHOTOS

ANTENNA PORT CONDUCTED RF MEASUREMENT SETUP




RADIATED RF MEASUREMENT SETUP (BELOW 1 GHz)




Page 78 of 84


UL VERIFICATION SERVICES INC. 47173 BENICIA STREET, FREMONT, CA 94538, USA This report shall not be reproduced except in full, without the written approval of UL Verification Services Inc.




RADIATED RF MEASUREMENT SETUP (ABOVE 1 GHz)




Page 79 of 84




RADIATED RF MEASUREMENT SETUP FOR PORTABLE CONFIGURATION




Page 80 of 84







UL VERIFICATION SERVICES INC. 47173 BENICIA STREET, FREMONT, CA 94538, USA This report shall not be reproduced except in full, without the written approval of UL Verification Services Inc.

Page 81 of 84







Page 82 of 84



POWERLINE CONDUCTED EMISSIONS MEASUREMENT SETUP



Page 83 of 84



END OF REPORT

UL VERIFICATION SERVICES INC. 47173 BENICIA STREET, FREMONT, CA 94538, USA This report shall not be reproduced except in full, without the written approval of UL Verification Services Inc.

Page 84 of 84