

#### **SETUP PHOTOS** 10.


## ANTENNA PORT CONDUCTED RF MEASUREMENT SETUP




## **RADIATED RF MEASUREMENT SETUP (BELOW 1 GHz)**




REPORT NO: 14U19186-E2C DATE: JUNE 17, 2015 IC: 579C-A1538 FCC ID: BCGA1538




# RADIATED RF MEASUREMENT SETUP (ABOVE 1 GHz)





REPORT NO: 14U19186-E2C DATE: JUNE 17, 2015 FCC ID: BCGA1538 IC: 579C-A1538





#### RADIATED RF MEASUREMENT SETUP FOR PORTABLE CONFIGURATION














REPORT NO: 14U19186-E2C DATE: JUNE 17, 2015 FCC ID: BCGA1538 IC: 579C-A1538



# POWERLINE CONDUCTED EMISSIONS MEASUREMENT SETUP



REPORT NO: 14U19186-E2C DATE: JUNE 17, 2015 FCC ID: BCGA1538 IC: 579C-A1538



**END OF REPORT**