

12. SETUP PHOTOS

ANTENNA PORT CONDUCTED RF MEASUREMENT SETUP




RADIATED RF MEASUREMENT SETUP (BELOW 1 GHz)




Page 335 of 341


UL VERIFICATION SERVICES INC. 47173 BENICIA STREET, FREMONT, CA 94538, USA This report shall not be reproduced except in full, without the written approval of UL Verification Services Inc. .




RADIATED RF MEASUREMENT SETUP FOR PORTABLE CONFIGURATION



Page 336 of 341






Page 337 of 341

POWERLINE CONDUCTED EMISSIONS MEASUREMENT SETUP





Page 338 of 341

DYNAMIC FREQUENCY SELECTION MEASUREMENT SETUP

SLAVE CONFIGURATION:



Page 339 of 341

CLIENT TO CLIENT IN SLAVE CONFIGURATION:



Page 340 of 341



END OF REPORT

UL VERIFICATION SERVICES INC. 47173 BENICIA STREET, FREMONT, CA 94538, USA This report shall not be reproduced except in full, without the written approval of UL Verification Services Inc. .

Page 341 of 341