

## 12. SETUP PHOTOS

### ANTENNA PORT CONDUCTED RF MEASUREMENT SETUP



Page 344 of 351


#### RADIATED RF MEASUREMENT SETUP (BELOW 1 GHz)






Page 345 of 351


#### RADIATED RF MEASUREMENT SETUP (ABOVE 1 GHz)







Page 346 of 351

#### RADIATED RF MEASUREMENT SETUP FOR PORTABLE CONFIGURATION







Page 347 of 351



Page 348 of 351


#### POWERLINE CONDUCTED EMISSIONS MEASUREMENT SETUP






Page 349 of 351

#### **DYNAMIC FREQUENCY SELECTION MEASUREMENT SETUP**



Page 350 of 351



# **END OF REPORT**

UL VERIFICATION SERVICES INC. 47173 BENICIA STREET, FREMONT, CA 94538, USA This report shall not be reproduced except in full, without the written approval of UL Verification Services Inc. .

Page 351 of 351