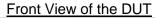
17. External Photos

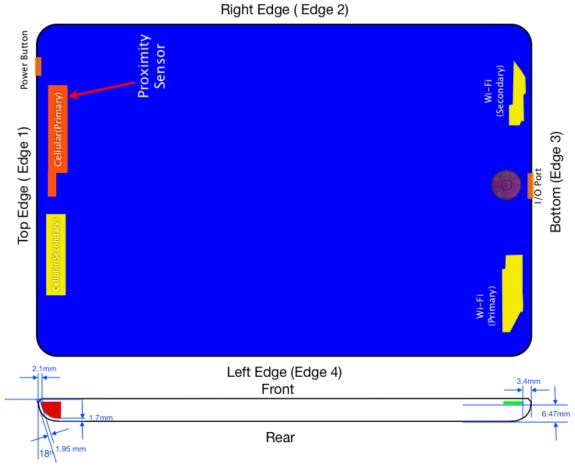




Rear View of the DUT



18. Antenna Locations & Separation Distances



Separation Distances (mm)	Cellular (Primary)	Cellular (Secondary)	Wi-Fi (Primary)	Wi-Fi (Secondary)
Cellular (Primary)		5.2	181.2	176.1
Cellular (Secondary)			173.3	185.9
Wi-Fi (Primary)				52.3
Wi-Fi (Secondary)				
Top-Edge (Edge 1)	2.1	2.1	181.3	191.1
Right-Edge (Edge 2)	24.8	75.9	93.5	14.4
Bottom-Edge (Edge 3)	185.1	185.1	3.4	3.4
Left-Edge (Edge 4)	64.1	24.8	9.8	93.5
Rear Surface	1.7	1.7	6.47	6.47

Page 176 of 181

19. Setup Photos






Page 177 of 181

Report No.: 12U14526-8A Issue Date: 10/19/2012 FCC ID: BCGA1454






Edge 1 with 14mm distance



47173 BENICIA STREET, FREMONT, CA 94538, USA TEL: (510) 771-1000 FAX: (510) 661-0888 This report shall not be reproduced except in full, without the written approval of UL CCS.

Report No.: 12U14526-8A Issue Date: 10/19/2012 FCC ID: BCGA1454






47173 BENICIA STREET, FREMONT, CA 94538, USA TEL: (510) 771-1000 FAX: (510) 661-0888 This report shall not be reproduced except in full, without the written approval of UL CCS.

Report No.: 12U14526-8A Issue Date: 10/19/2012 FCC ID: BCGA1454





FORM NO: CCSUP4031G



END OF REPORT