

# 11. SETUP PHOTOS

### ANTENNA PORT CONDUCTED RF MEASUREMENT SETUP



Page 67 of 70


### RADIATED RF MEASUREMENT SETUP (X ORIENTATION)






Page 68 of 70

### RADIATED RF MEASUREMENT SETUP (Y ORIENTATION)





Page 69 of 70

#### RADIATED RF MEASUREMENT SETUP (Z ORIENTATION)





# **END OF REPORT**

Page 70 of 70

COMPLIANCE CERTIFICATION SERVICESFORM NO: CCSUP4031B47173 BENICIA STREET, FREMONT, CA 94538, USATEL: (510) 771-1000FAX: (510) 661-0888This report shall not be reproduced except in full, without the written approval of CCS.