System Performance Check Report for D2450V2 - SN706

Exposure Conditions

Frequency [MHz] Channel Number	2450.000 0	TSL Permittivity	41.4
Group UID	CW 0	TSL Conductivity [S/m]	1.85
Conversion Factor	7.49	Phantom Section TSL	Flat HSL

Hardware Setup

Probe Calibration Date	EX3DV4 - SN7587 2024-04-15	Phantom	Twin-SAM V8.0 (30deg probe tilt)
--------------------------	------------------------------	---------	----------------------------------

DAE | Calibration Date DAE4 Sn1797 | 2024-05-02 **TSL Type** HBBL-600-10000

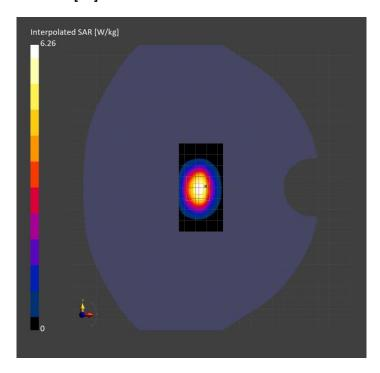
Software Version 16.2.4.2524

Scans Setup

	Area Scan	Zoom Scan
Grid Extents [mm]	40.0 x 80.0	30.0 x 30.0 x 30.0
Grid Steps [mm]	10.0 x 10.0	5.0 x 5.0 x 1.5
Sensor Surface [mm]	3.0	1.4
Graded Grid	N/A	Yes
M2/M1 [%]		79.5
Dist 3dB Peak [mm]		9.0

Measurement Results

	Area Scan	Zoom Scan
psSAR1g [W/Kg]	4.79	4.87
psSAR10g [W/Kg]	2.24	2.27
Power Drift [dB]	N/A	-0.01



Date/Time: 2024-07-15, 12:48

System Performance Check Report for D5GHzV2 - SN1003

Exposure Conditions

Frequency [MHz] Channel Number	5750.000 0	TSL Permittivity	33.7
Group UID	CW 0	TSL Conductivity [S/m]	5.04
Conversion Factor	5.23	Phantom Section TSL	Flat HSL

Hardware Setup

Probe Calibration Date	EX3DV4 - SN7501 2024-03-14	Phantom	Twin-SAM V8.0 (30deg probe tilt)
--------------------------	------------------------------	---------	----------------------------------

DAE | Calibration Date DAE4 Sn1357 | 2024-01-09 **TSL Type** HBBL-600-10000


Software Version 16.2.4.2524

Scans Setup

	Area Scan	Zoom Scan
Grid Extents [mm]	40.0 x 80.0	22.0 x 22.0 x 22.0
Grid Steps [mm]	10.0 x 10.0	4.0 x 4.0 x 1.4
Sensor Surface [mm]	3.0	1.4
Graded Grid	N/A	Yes
M2/M1 [%]		61.1
Dist 3dB Peak [mm]		7.6

Measurement Results

	Area Scan	Zoom Scan
psSAR1g [W/Kg]	6.49	7.22
psSAR10g [W/Kg]	1.93	2.12
Power Drift [dB]	N/A	0.05



Date/Time: 2024-07-15, 15:29

System Performance Check Report for D835V2 - SN4d117

Exposure Conditions

Frequency [MHz] Channel Number	835.000 0	TSL Permittivity	39.5
Group UID	CW 0	TSL Conductivity [S/m]	0.912
Conversion Factor	9.5	Phantom Section TSL	Flat HSL

Hardware Setup

Probe Calibration Date	EX3DV4 - SN7589 2024-04-15	Phantom	Twin-SAM V8.0 (30deg probe tilt)
--------------------------	------------------------------	---------	----------------------------------

DAE | Calibration Date DAE4 Sn1798 | 2024-05-22 **TSL Type** HBBL-600-10000

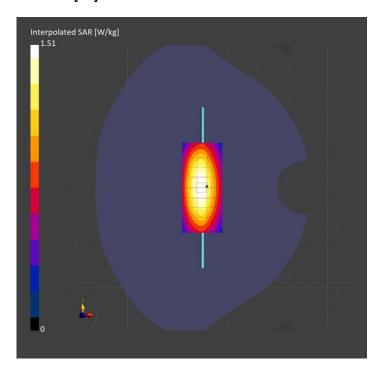
Software Version 16.2.4.2524

Scans Setup

Area Scan	Zoom Scan
40.0 x 90.0	30.0 x 30.0 x 30.0
10.0 x 15.0	6.0 x 6.0 x 1.5
3.0	1.4
N/A	Yes
	86.8
	19.0
	40.0 x 90.0 10.0 x 15.0 3.0

Measurement Results

	Area Scan	Zoom Scan
psSAR1g [W/Kg]	1.00	1.00
psSAR10g [W/Kg]	0.660	0.658
Power Drift [dB]	N/A	0.00



Date/Time: 2024-07-14, 09:20

System Performance Check Report for D2300V2 - SN1058

Exposure Conditions

Frequency [MHz] Channel Number	2300.000 0	TSL Permittivity	41.7
Group UID	CW 0	TSL Conductivity [S/m]	1.70
Conversion Factor	7.29	Phantom Section TSL	Flat HSL

Hardware Setup

Probe Calibration Date	EX3DV4 - SN7482 2024-04-15	Phantom	Twin-SAM V5.0 (30deg probe tilt)
--------------------------	------------------------------	---------	----------------------------------

DAE | Calibration Date DAE4 Sn1239 | 2024-03-06 **TSL Type** HBBL-600-10000

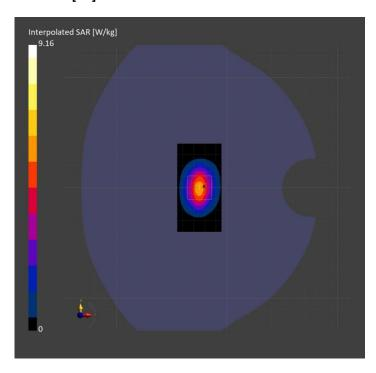
Software Version 16.2.4.2524

Scans Setup

	Area Scan	Zoom Scan
Grid Extents [mm]	40.0 x 80.0	30.0 x 30.0 x 30.0
Grid Steps [mm]	10.0 x 10.0	5.0 x 5.0 x 1.5
Sensor Surface [mm]	3.0	1.4
Graded Grid	N/A	Yes
M2/M1 [%]		81.9
Dist 3dB Peak [mm]		9.0

Measurement Results

	Area Scan	Zoom Scan
psSAR1g [W/Kg]	4.68	4.62
psSAR10g [W/Kg]	2.20	2.22
Power Drift [dB]	N/A	-0.15



Date/Time: 2024-07-16, 19:44

System Performance Check Report for D1900V2 - SN5d140

Exposure Conditions

Frequency [MHz] Channel Number	1900.000 0	TSL Permittivity	40.1
Group UID	CW 0	TSL Conductivity [S/m]	1.45
Conversion Factor	7.55	Phantom Section TSL	Flat HSL

Hardware Setup

Probe Calibration Date	EX3DV4 - SN7448 2024-02-07	Phantom	Twin-SAM V8.0 (30deg probe tilt)
--------------------------	------------------------------	---------	----------------------------------

DAE | Calibration Date DAE4 Sn1784 | 2024-05-02 **TSL Type** HBBL-600-10000

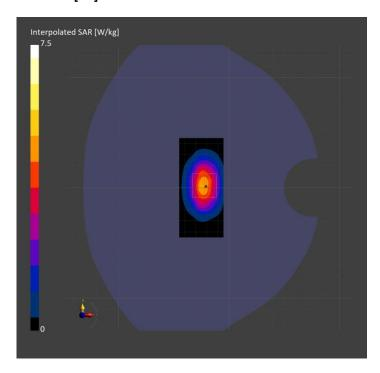
Software Version 16.2.4.2524

Scans Setup

Area Scan	Zoom Scan
40.0 x 90.0	30.0 x 30.0 x 30.0
10.0 x 15.0	6.0 x 6.0 x 1.5
3.0	1.4
N/A	Yes
	83.1
	9.9
	40.0 x 90.0 10.0 x 15.0 3.0

Measurement Results

	Area Scan	Zoom Scan
psSAR1g [W/Kg]	4.01	4.08
psSAR10g [W/Kg]	2.11	2.12
Power Drift [dB]	N/A	-0.02



Date/Time: 2024-07-14, 08:18

System Performance Check Report for D6.5GHzV2 - SN1033

Exposure Conditions

Frequency [MHz] Channel Number	6500.000 0	TSL Permittivity	32.5
Group UID	CW 0	TSL Conductivity [S/m]	5.87
Conversion Factor	5.35	Phantom Section TSL	Flat HSL

Hardware Setup

Probe Calibration Date	EX3DV4 - SN7501 2024-03-14	Phantom	Twin-SAM V8.0 (30deg probe tilt)
--------------------------	------------------------------	---------	----------------------------------

DAE | Calibration Date DAE4 Sn1357 | 2024-01-09 **TSL Type** HBBL-600-10000

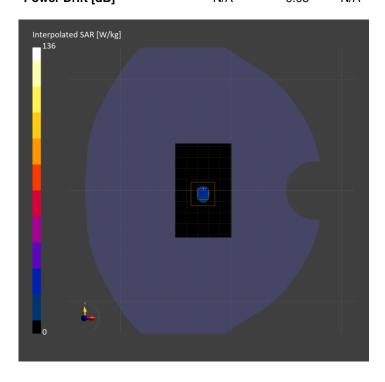
Software Version 16.2.4.2524

Scans Setup

	Area Scan	Zoom Scan
Grid Extents [mm]	51.0 x 85.0	22.0 x 22.0 x 22.0
Grid Steps [mm]	8.5 x 8.5	3.4 x 3.4 x 1.4
Sensor Surface [mm]	3.0	1.4
Graded Grid	N/A	Yes
M2/M1 [%]		53.4
Dist 3dB Peak [mm]		4.8

Measurement Results

	Area Scan	Zoom Scan	APD
psSAR1g [W/Kg]	18.1	22.1	N/A
psSAR8g [W/Kg]	4.52	5.00	N/A
psSAR10g [W/Kg]	3.75	4.09	N/A
psAPD (4.0cm ² , sq.) [W/m ²]	N/A	N/A	99.9
Power Drift [dB]	N/A	-0.05	N/A



Date/Time: 2024-07-15, 15:52

Validation band: CW, FRONT

Exposure Conditions

Band	Validation band	Phantom Section	5G
Frequency [MHz] Channel Number	30000.0 30000	Conversion Factor	1.0

Group | UID CW, 0-- Position | Test Distance [mm] FRONT | 5.55

Hardware Setup

Probe | Calibration DateEUmmWV4 - SN9589_F1-55GHz | 2023-09-05PhantommmWave | xxxxDAE | Calibration DateDAE4ip Sn1621 | 2024-04-12MediumAir | -

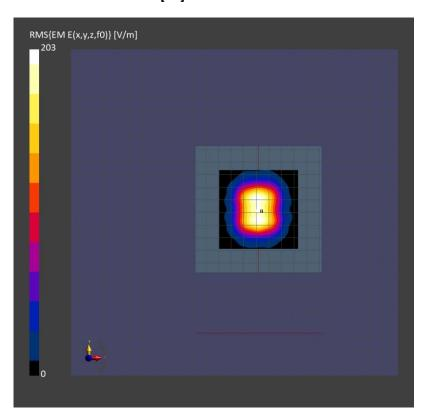
Software Version 3.2.0.1840

Scan Setup

Scan Type	5G Scan	Grid Extents [mm]	60.0 x 60.0
Grid Steps [lambda]	0.25 x 0.25	Sensor Surface [mm]	5.55

Measurement Results

Avg. Area [cm ²]	4.00
psPDn+ [W/m²]	76.4
psPDtot+ [W/m²]	77.9
psPDmod+ [W/m²]	78.1
E _{max} [V/m]	198
H _{max} [A/m]	0.520
Power Drift [dB]	-0.17



Validation band: CW, FRONT

Exposure Conditions

BandValidation bandPhantom Section5GFrequency [MHz] | Channel Number10000.0 | 10000Conversion Factor1.0

Group | UID CW, 0-- Position | Test Distance [mm] FRONT | 10.00

Hardware Setup

Probe | Calibration DateEUmmWV4 - SN9619_F1-55GHz | 2024-03-08PhantommmWave | xxxxDAE | Calibration DateDAE4 Sn1472 | 2024-01-16MediumAir | -

Software Version 3.2.0.1840

Scan Setup

Scan Type	5G Scan	Grid Extents [mm]	120.0 x 120.0
Grid Steps [lambda]	0.25 x 0.25	Sensor Surface [mm]	10.0

Measurement Results

Avg. Area [cm ²]	4.00
psPDn+ [W/m²]	29.2
psPDtot+ [W/m²]	29.3
psPDmod+ [W/m ²]	29.5
E _{max} [V/m]	111
H _{max} [A/m]	0.305
Power Drift [dB]	0.01

