## C Test Setup Photos




Figure C-1 CMW Conducted power test measurement setup single port




Figure C-2 CMW Conducted power test measurement setup dual port to single Port to call processor, Antenna Switch case

Page 2 of 5




Figure C-3 UXM Conducted power test measurement setup single port




Figure C-4 UXM Conducted power test measurement setup dual port




Figure C-6 Conducted Radiated power mmW test measurement setup

Page 5 of 5