## **C** Test Setup Photos




Figure C-1 CMW Conducted power test measurement setup single port




Figure C-2 CMW Conducted power test measurement setup dual port




Figure C-3 UXM Conducted power test measurement setup single port




Figure C-4 UXM Conducted power test measurement setup dual port




Figure C-7 EUT Dual-Port to Call Processor Single Port, Antenna Switch case