CERTIFICATE OF CALIBRATION

ISSUED BY UL INTERNATIONAL (UK) LTD

DATE OF ISSUE: 27/Nov/2020

CERTIFICATE NUMBER : 13252589JD01A

UL INTERNATIONAL (UK) LTD UNIT 1-3 HORIZON KINGSLAND PARK, WADE ROAD BASINGSTOKE, HAMPSHIRE RG24 8AH, UK TEL: +44 (0) 1256 312000 FAX: +44 (0) 1256 312001 Email: LST.UK.Calibration@ul.com





Page 1 of 10

APPROVED SIGNATORY

M. Masec

Naseer Mirza

26/Nov/2020

Customer :

UL VS Inc 47173 Benicia Street Fremont, CA 94538, USA

Equipment Details:

Description:	Dipole Validation Kit	Date of Receipt:
Manufacturer:	Speag	
Type/Model Number:	D750V3	
Serial Number:	1071	
Calibration Date:	26/Nov/2020	
Calibrated By:	Masood Khan Laboratory Engineer	
Signature:	MADread	

Monal

All Calibration have been conducted in the closed laboratory facility: Lab Temperature (22±3) ⁰C and humidity < 70%

This certificate is issued in accordance with the laboratory accreditation requirements of the United Kingdom Accreditation Service. It provides traceability of measurement to the SI system of units and/or to units of measurement realised at the National Physical Laboratory or other recognised national metrology institutes. This certificate may not be reproduced other than in full, except with the prior written approval of the issuing laboratory.

issuing laboratory. Use of the UKAS mark demonstrates that compliance with the requirements of BS/EN/ISO/IEC 17025:2017 has been independently assessed.

UKAS Accredited Calibration Laboratory No. 5772

The calibration methods and procedures used were as detailed in:

- 1. **IEC 62209-1:2016**: Procedure to determine the specific absorption rate (SAR) for hand-held devices used in close proximity to the ear (frequency range of 300 MHz to 3 GHz)
- 2. **IEC 62209-2:2010:** Procedure to determine the specific absorption rate (SAR) for wireless communication devices used in close proximity to the human body (frequency range of 30 MHz to 6 GHz)
- 3. **IEEE 1528: 2013:** IEEE Recommended Practice for Determining the Peak Spatial-Average Specific Absorption Rate (SAR) in the Human Head from Wireless Communication Devices: Measurement Techniques
- 4. FCC KDB Publication Number: "KDB865664 D01 SAR Measurement 100 MHz to 6 GHz"
- 5. DASY 6 System Handbook
- 6. Dipole Calibration Procedure V1.2: Calibration performed as per internal procedure

The measuring equipment used to perform the calibration, documented in this certificate has been calibrated in accordance with the manufacturers' recommendations, and is traceable to recognized national standards.

UL No.	Instrument	Manufacturer	Туре No.	Serial No.	Date Last Calibrated	Cal. Interval (Months)
PRE0135115	Data Acquisition Electronics	SPEAG	DAE4	1438	14 Apr 2020	12
PRE0178314	Probe	SPEAG	EX3DV4	7496	24 Mar 2020	12
PRE0133692	Dipole	SPEAG	D750V3	1011	11 Feb 2020	12
PRE0151451	Power Monitoring Kit	Art-Fi	ART 100850-01	0001	Cal as part of System	-
PRE0151441	Power Sensor	Rhode & Schwarz	NRP8S	102481	27 Mar 2020	12
PRE0151154	Vector Network Analyser	Rhode & Schwarz	ZNB 8	100151	15 Jun 2020	12
PRE0158684	Calibration Kit	Rhode & Schwarz	ZV-Z135	102144	27 May 2020	12
PRE0178154	Signal Generator	HP	8648C	3537A01598	22 Jan 2020	12

UKAS Accredited Calibration Laboratory No. 5772

Page 3 of 10

SAR System Specification

Robot System Positioner:	Stäubli Unimation Corp. Robot Model: TX60L		
Robot Serial Number:	F17/5ENYG1/A/01		
DASY Version:	cDASY6.14.0.959		
Phantom:	Flat section of SAM Twin Phantom		
Distance Dipole Centre:	15 mm (with spacer)		
Frequency:	750 MHz		

Dielectric Property Measurements – Head Simulating Liquid (HSL)

Simulant Liquid	Frequency	Room	Temp	Liquid Temp Parameters	Target	Measured	Uncertainty				
	(MHz)	Start	End	Start	End	Falameters	Value	Value	(%)		
Hood	750	20.9 °C	20.5 °C 20.5°C	C 20.5 ℃ 20.5℃	20.5 °C 20.5°C	20.5 °C 20.5°C 20.1°C	20.5% 20.1%	٤r	41.96	42.87	± 5%
Head	750 20.9 °C	20.9 C 20.5 C 2	20.5 C 20.1 C	σ	0.89	0.87	± 5%				

SAR Results – Head Simulating Liquid (HSL)

Simulant Liquid	SAR Measured	250 mW input Power	Normalised to 1.00 W	Uncertainty (%)
Head	SAR averaged over 1g	2.12 W/Kg	8.44 W/Kg	± 17.57%
neau	SAR averaged over 10g	1.40 W/Kg	5.57 W/Kg	± 17.32%

Antenna Parameters – Head Simulating Liquid (HSL)

Simulant Liquid	Parameter	Measured Level	Uncertainty (%)
Head	Impedance	46.925 Ω + 1.53 jΩ	± 0.28 Ω ± 0.044 jΩ
	Return Loss	26.47	± 2.03 dB

UKAS Accredited Calibration Laboratory No. 5772

Page 4 of 10

Dielectric Property Measurements – Body Simulating Liquid (MSL)

Simulant Liquid	Frequency	Room Temp Liquid Temp Parameters		Parameters	Target	Measured	Uncertainty		
	(MHz)	Start	End	Start	End	Falameters	Value	Value	(%)
Body	750	20.0.%	20.0 °C	19.3°C	20.0°C -	٤r	55.53	55.82	± 5%
Бойу	750	20.0 °C 20	20.0 °C	19.3 C		σ	0.96	0.94	± 5%

SAR Results – Body Simulating Liquid (MSL)

Simulant Liquid	SAR Measured	250 mW input Power	Normalised to 1.00 W	Uncertainty (%)
Body	SAR averaged over 1g	2.22 W/Kg	8.88 W/Kg	± 18.06%
Бойу	SAR averaged over 10g	1.48 W/Kg	5.89 W/Kg	± 17.44%

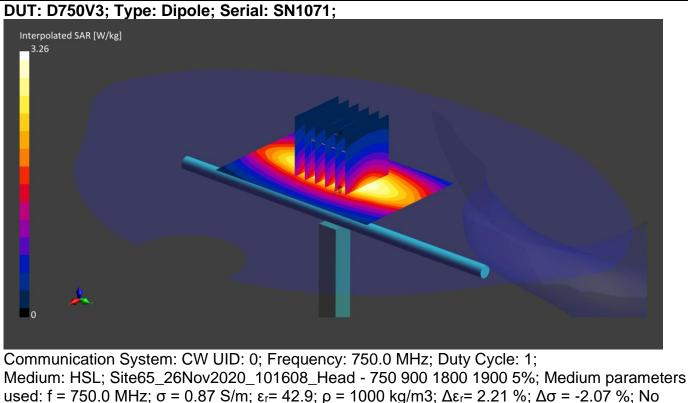
Antenna Parameters – Body Simulating Liquid (MSL)

Simulant Liquid	Parameter	Measured Level	Uncertainty (%)
Body	Impedance	51.96 Ω +2.82 jΩ	± 0.28 Ω ± 0.044 jΩ
	Return Loss	31.29	± 2.03 dB

UKAS Accredited Calibration Laboratory No. 5772

Page 5 of 10

DASY Validation Scan for Head Stimulating Liquid (HSL)



correction

Phantom section: Flat;

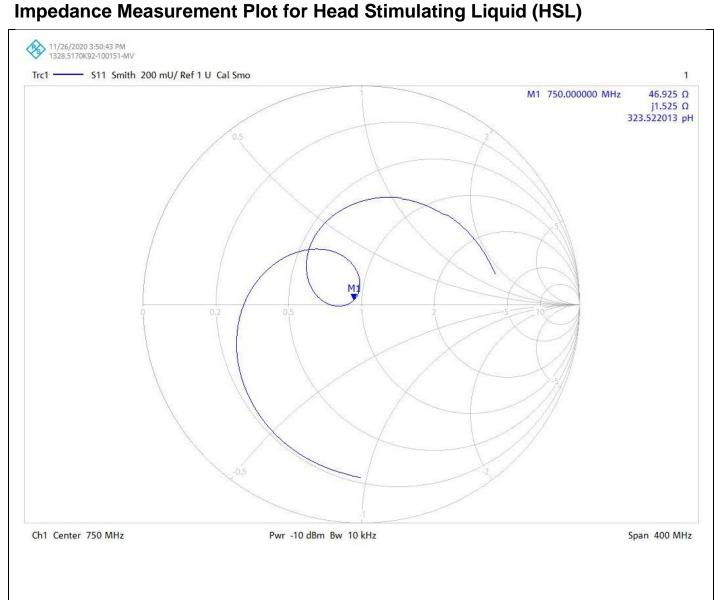
DASY 6 Configuration:

- Probe: EX3DV4 SN7496; ConvF(10.29, 10.29, 10.29); Calibrated: 24 Mar 2020
- Sensor-Surface: 1.4 mm; VMS + 6p
- Electronics: DAE4 SN1438; Calibrated: 14 Apr 2020
- Phantom: Twin-SAM V8.0 (30deg probe tilt); Serial: 1945
- Measurement SW: cDASY6.14.0.959

Area Scan (60x90):Interpolated grid: dx=15 mm, dy=15 mm Zoom Scan1(30x30x30):Measurement grid: dx=6 mm, dy=6 mm, dz=1.5 mm; Grading Ratio: 1.5; Reference Value = 2.450 V/m; Power Drift = 0.00 dB Minimum horizontal 3dB distance: 22.9 mm; Vertical M2/M1 Ratio: 87.3 %; SAR(1 g) = 2.120 W/kg; SAR(10 g) = 1.400 W/kg

Page 6 of 10

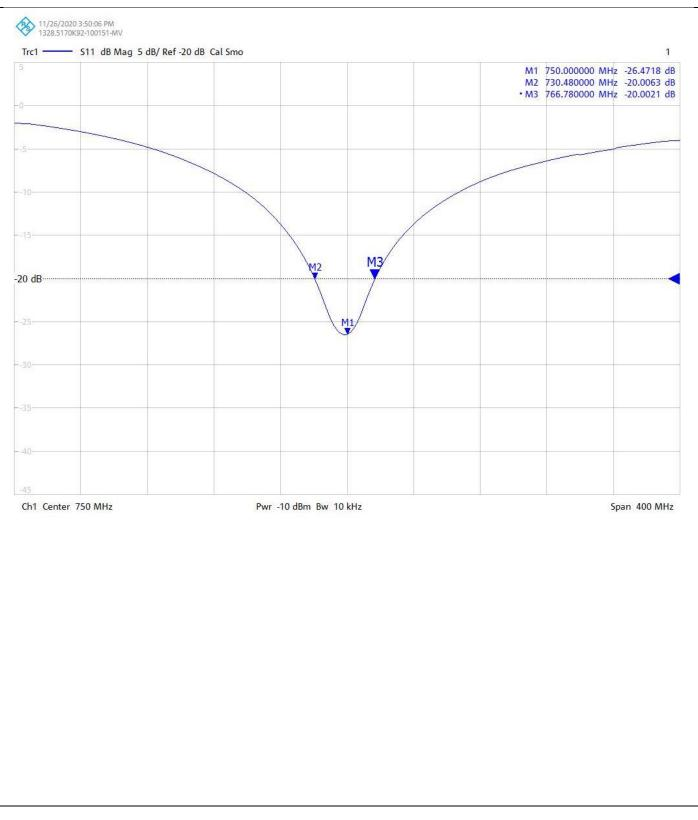
UKAS Accredited Calibration Laboratory No. 5772



UKAS Accredited Calibration Laboratory No. 5772

Page 7 of 10


Return Loss Measurement Plot for Head Stimulating Liquid (HSL)



UKAS Accredited Calibration Laboratory No. 5772

Page 8 of 10

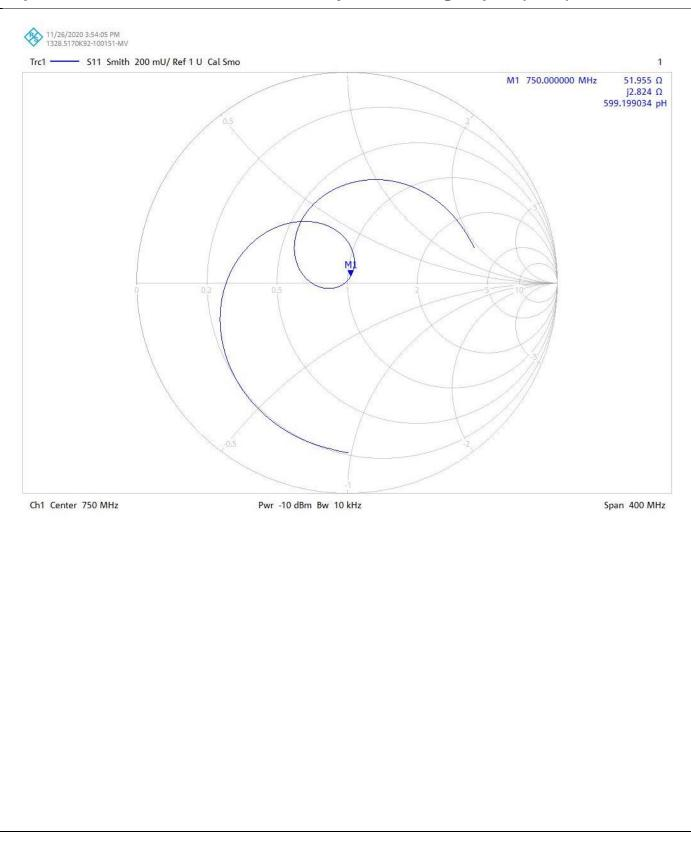
DASY Validation Scan for Body Stimulating Liquid (MSL)



UKAS Accredited Calibration Laboratory No. 5772

Page 9 of 10

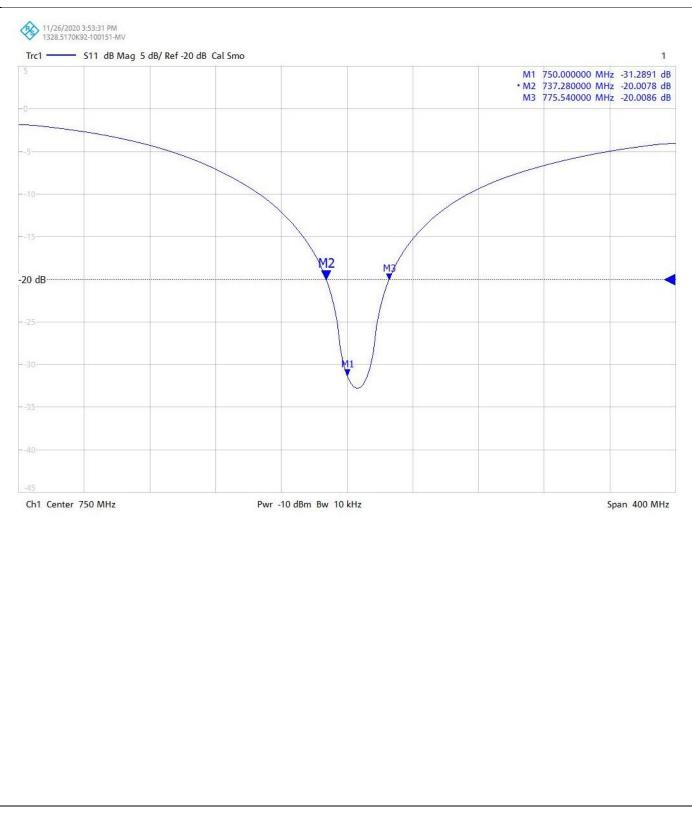
Impedance Measurement Plot for Body Stimulating Liquid (MSL)

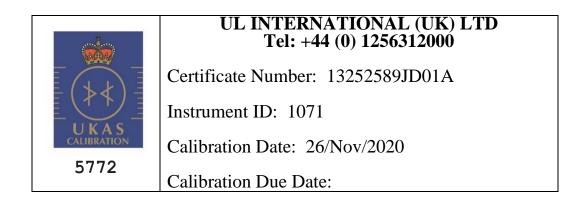


Page 10 of 10

UKAS Accredited Calibration Laboratory No. 5772

Return Loss Measurement Plot for Body Stimulating Liquid (MSL)









UL INTERNATIONAL (UK) LTD Tel: +44 (0) 1256312000

Certificate Number: 13252589JD01A

Instrument ID: 1071

Calibration Date: 26/Nov/2020

Calibration Due Date:

CERTIFICATE OF CALIBRATION

ISSUED BY UL INTERNATIONAL (UK) LTD

DATE OF ISSUE: 17/May/2021

CERTIFICATE NUMBER : 13685220JD01A

UL INTERNATIONAL (UK) LTD UNIT 1-3 HORIZON KINGSLAND PARK, WADE ROAD BASINGSTOKE, HAMPSHIRE RG24 8AH, UK TEL: +44 (0) 1256 312000 FAX: +44 (0) 1256 312001 Email: LST.UK.Calibration@ul.com





Page 1 of 10

APPROVED SIGNATORY

asec

Customer :

UL VS Inc 47173 Benicia Street Fremont, CA 94538, USA

Equipment Details:

Description:	Dipole Validation Kit	Date of Receipt:	10/May/2021
Manufacturer:	Speag		
Type/Model Number:	D750V3		
Serial Number:	1024		
Calibration Date:	11/May/2021		
Calibrated By:	Masood Khan Test Engineer		
Signature:	MADAAI		

Monal

All Calibration have been conducted in the closed laboratory facility: Lab Temperature (22±3) ^oC and humidity < 70%

This certificate is issued in accordance with the laboratory accreditation requirements of the United Kingdom Accreditation Service. It provides traceability of measurement to the SI system of units and/or to units of measurement realised at the National Physical Laboratory or other recognised national metrology institutes. This certificate may not be reproduced other than in full, except with the prior written approval of the issuing laboratory.

Use of the UKAS mark demonstrates that compliance with the requirements of BS/EN/ISO/IEC 17025 has been independently assessed.

UKAS Accredited Calibration Laboratory No. 5772

The calibration methods and procedures used were as detailed in:

- 1. **IEC 62209-1:2016**: Procedure to determine the specific absorption rate (SAR) for hand-held devices used in close proximity to the ear (frequency range of 300 MHz to 3 GHz)
- 2. **IEC 62209-2:2010:** Procedure to determine the specific absorption rate (SAR) for wireless communication devices used in close proximity to the human body (frequency range of 30 MHz to 6 GHz)
- 3. **IEEE 1528: 2013:** IEEE Recommended Practice for Determining the Peak Spatial-Average Specific Absorption Rate (SAR) in the Human Head from Wireless Communication Devices: Measurement Techniques
- 4. FCC KDB Publication Number: "KDB865664 D01 SAR Measurement 100 MHz to 6 GHz"
- 5. DASY 6 System Handbook
- 6. Dipole Calibration Procedure V1.2: Calibration performed as per internal procedure

The measuring equipment used to perform the calibration, documented in this certificate has been calibrated in accordance with the manufacturers' recommendations, and is traceable to recognized national standards.

UL No.	Instrument	Manufacturer	Туре No.	Serial No.	Date Last Calibrated	Cal. Interval (Months)
PRE0131609	Data Acquisition Electronics	SPEAG	DAE4	450	07 Oct 2020	12
PRE0134817	Probe	SPEAG	ES3DV3	3335	14 Jan 2021	12
PRE0135601	Dipole Antenna	SPEAG	D750V2	1147	06 Oct 2020	12
PRE0151451	Power Monitoring Kit	Art-Fi	ART 100850-01	0001	Cal as part of System	-
PRE0151441	Power Sensor	Rohde & Schwarz	NRP8S	102481	22 Mar 2021	12
PRE0151154	Vector Network Analyser	Rohde & Schwarz	ZND	100151	23 Mar 2021	12
PRE0158684	Calibration Kit	Rhode & Schwarz	ZV-Z135	102144	27 May 2020	12
PRE0178154	Signal Generator	Rohde & Schwarz	SMB 100A	175325	25 Mar 2021	12

UKAS Accredited Calibration Laboratory No. 5772

Page 3 of 10

SAR System Specification

Robot System Positioner:	Stäubli Unimation Corp. Robot Model: TX60L		
Robot Serial Number:	F17/5ENYG1/A/01		
DASY Version:	cDASY6.14.0.959		
Phantom:	Flat section of SAM Twin Phantom		
Distance Dipole Centre:	15 mm (with spacer)		
Frequency:	750 MHz		

Dielectric Property Measurements – Head Simulating Liquid (HSL)

Simulant Liquid	Frequency	Room	Temp	Liqui	d Temp	Parameters	Target	Measured	Uncertainty
	(MHz)	Start	End	Start	End	i arameters	Value	Value	(%)
Head	750	19.2 °C	19.6 °C	20.6 °C	20.7 °C	٤r	41.96	42.59	± 5%
neau	750	19.2 C	19.0 C	20.0 C	20.7 C	σ	0.89	0.89	± 5%

SAR Results – Head Simulating Liquid (HSL)

Simulant Liquid	SAR Measured	250 mW input Power	Normalised to 1.00 W	Uncertainty (%)
Head	SAR averaged over 1g	2.15 W/Kg	8.60 W/Kg	+16.80% / -16.43%
neau	SAR averaged over 10g	1.43 W/Kg	5.69 W/Kg	+16.72% / -16.42%

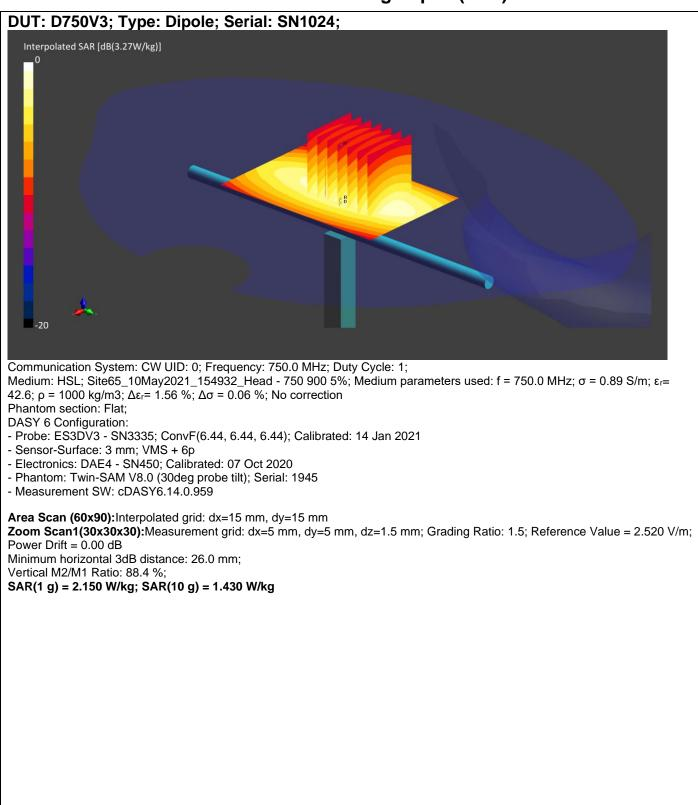
Antenna Parameters – Head Simulating Liquid (HSL)

Simulant Liquid	Parameter	Measured Level	Uncertainty (%)
Head	Impedance	45.13 Ω -0.50 jΩ	± 0.28 Ω ± 0.044 jΩ
neau	Return Loss	25.77	± 2.97 dB

UKAS Accredited Calibration Laboratory No. 5772

Page 5 of 10

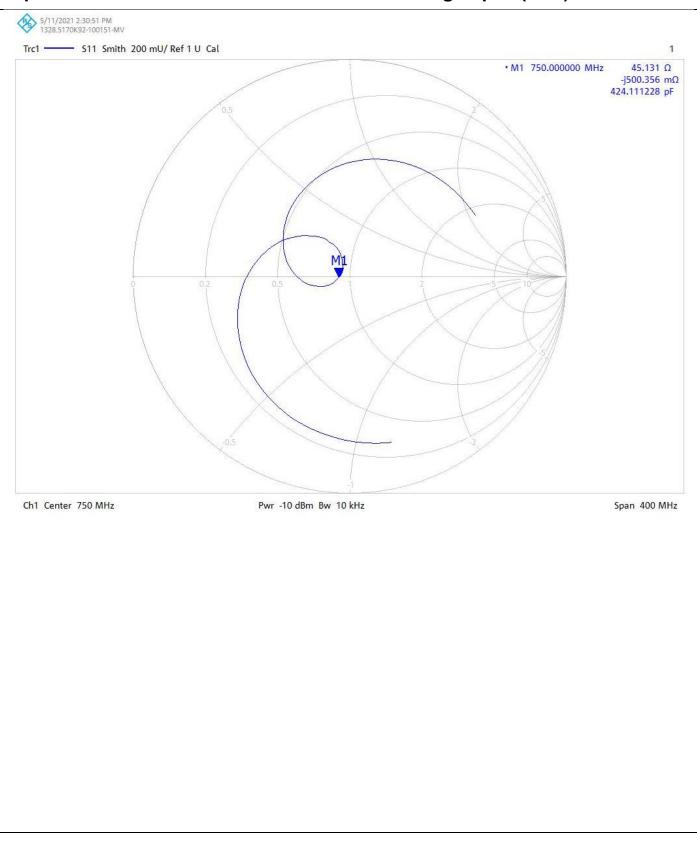
DASY Validation Scan for Head Stimulating Liquid (HSL)



Page 6 of 10

UKAS Accredited Calibration Laboratory No. 5772

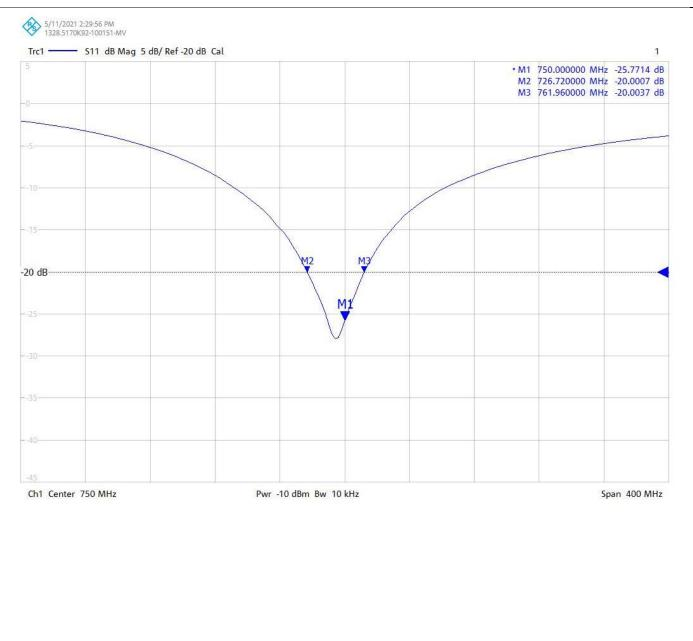
Impedance Measurement Plot for Head Stimulating Liquid (HSL)

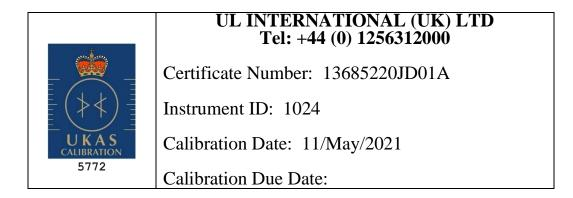


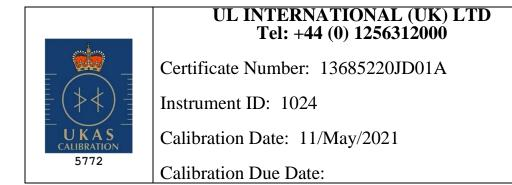
UKAS Accredited Calibration Laboratory No. 5772

Page 7 of 10

Return Loss Measurement Plot for Head Stimulating Liquid (HSL)









UL INTERNATIONAL (UK) LTD Tel: +44 (0) 1256312000

Certificate Number: 13685220JD01A

Instrument ID: 1024

Calibration Date: 11/May/2021

Calibration Due Date:

CERTIFICATE OF CALIBRATION

ISSUED BY UL INTERNATIONAL (UK) LTD

DATE OF ISSUE: 17/May/2021

CERTIFICATE NUMBER : 13685220JD01B

UL INTERNATIONAL (UK) LTD UNIT 1-3 HORIZON KINGSLAND PARK, WADE ROAD BASINGSTOKE, HAMPSHIRE RG24 8AH, UK TEL: +44 (0) 1256 312000 FAX: +44 (0) 1256 312001 Email: LST.UK.Calibration@ul.com





Page 1 of 10

APPROVED SIGNATORY

Naseer Mirza

Customer :

UL VS Inc 47173 Benicia Street Fremont, CA 94538, USA

Equipment Details:

Description:	Dipole Validation Kit	Date of Receipt:	10/May/2021
Manufacturer:	Speag		
Type/Model Number:	D835V2		
Serial Number:	4d117		
Calibration Date:	11/May/2021		
Calibrated By:	Masood Khan Test Engineer		

Signature:

Monas

All Calibration have been conducted in the closed laboratory facility: Lab Temperature (22±3) ⁰C and humidity < 70%

This certificate is issued in accordance with the laboratory accreditation requirements of the United Kingdom Accreditation Service. It provides traceability of measurement to the SI system of units and/or to units of measurement realised at the National Physical Laboratory or other recognised national metrology institutes. This certificate may not be reproduced other than in full, except with the prior written approval of the issuing laboratory.

Use of the UKAS mark demonstrates that compliance with the requirements of BS/EN/ISO/IEC 17025 has been independently assessed.

UKAS Accredited Calibration Laboratory No. 5772

The calibration methods and procedures used were as detailed in:

- 1. **IEC 62209-1:2016**: Procedure to determine the specific absorption rate (SAR) for hand-held devices used in close proximity to the ear (frequency range of 300 MHz to 3 GHz)
- 2. **IEC 62209-2:2010:** Procedure to determine the specific absorption rate (SAR) for wireless communication devices used in close proximity to the human body (frequency range of 30 MHz to 6 GHz)
- 3. **IEEE 1528: 2013:** IEEE Recommended Practice for Determining the Peak Spatial-Average Specific Absorption Rate (SAR) in the Human Head from Wireless Communication Devices: Measurement Techniques
- 4. FCC KDB Publication Number: "KDB865664 D01 SAR Measurement 100 MHz to 6 GHz"
- 5. DASY 6 System Handbook
- 6. Dipole Calibration Procedure V1.2: Calibration performed as per internal procedure

The measuring equipment used to perform the calibration, documented in this certificate has been calibrated in accordance with the manufacturers' recommendations, and is traceable to recognized national standards.

UL No.	Instrument	Manufacturer	Туре No.	Serial No.	Date Last Calibrated	Cal. Interval (Months)
PRE0131609	Data Acquisition Electronics	SPEAG	DAE4	450	07 Oct 2020	12
PRE0134817	Probe	SPEAG	ES3DV3	3335	14 Jan 2021	12
PRE0135218	Dipole	SPEAG	D900V2	1d168	06 Oct 2020	12
PRE0151451	Power Monitoring Kit	Art-Fi	ART 100850-01	0001	Cal as part of System	-
PRE0151441	Power Sensor	Rohde & Schwarz	NRP8S	102481	22 Mar 2021	12
PRE0151154	Vector Network Analyser	Rohde & Schwarz	ZND	100151	23 Mar 2021	12
PRE0158684	Calibration Kit	Rhode & Schwarz	ZV-Z135	102144	27 May 2020	12
PRE0178154	Signal Generator	Rohde & Schwarz	SMB 100A	175325	25 Mar 2021	12

UKAS Accredited Calibration Laboratory No. 5772

Page 3 of 10

SAR System Specification

Robot System Positioner:	Stäubli Unimation Corp. Robot Model: TX60L
Robot Serial Number:	F17/5ENYG1/A/01
DASY Version:	cDASY6.14.0.959
Phantom:	Flat section of SAM Twin Phantom
Distance Dipole Centre:	15 mm (with spacer)
Frequency:	835 MHz

Dielectric Property Measurements – Head Simulating Liquid (HSL)

Simulant Liquid	Frequency	Room	Temp	Liqui	d Temp	Parameters	Target	Measured	Uncertainty
	(MHz)	Start	End	Start	End	i arameters	Value	Value	(%)
Head	835	19.2 °C	19.6 °C	20.6°C	20.7°C	٤r	41.50	42.36	± 5%
neau	000	19.2 C	19.0 C	20.0 C	20.7 C	σ	0.90	0.92	± 5%

SAR Results – Head Simulating Liquid (HSL)

Simulant Liquid	SAR Measured	250 mW input Power	Normalised to 1.00 W	Uncertainty (%)
Head	SAR averaged over 1g	2.57 W/Kg	10.23 W/Kg	+16.80% / -16.43%
neau	SAR averaged over 10g	1.68 W/Kg	6.69 W/Kg	+16.72% / -16.42%


Antenna Parameters – Head Simulating Liquid (HSL)

Simulant Liquid	Parameter	Measured Level	Uncertainty (%)
Head	Impedance	46.460 Ω + 1.066 jΩ	± 0.28 Ω ± 0.044 jΩ
пеао	Return Loss	28.33	± 2.97 dB

UKAS Accredited Calibration Laboratory No. 5772

Page 5 of 10

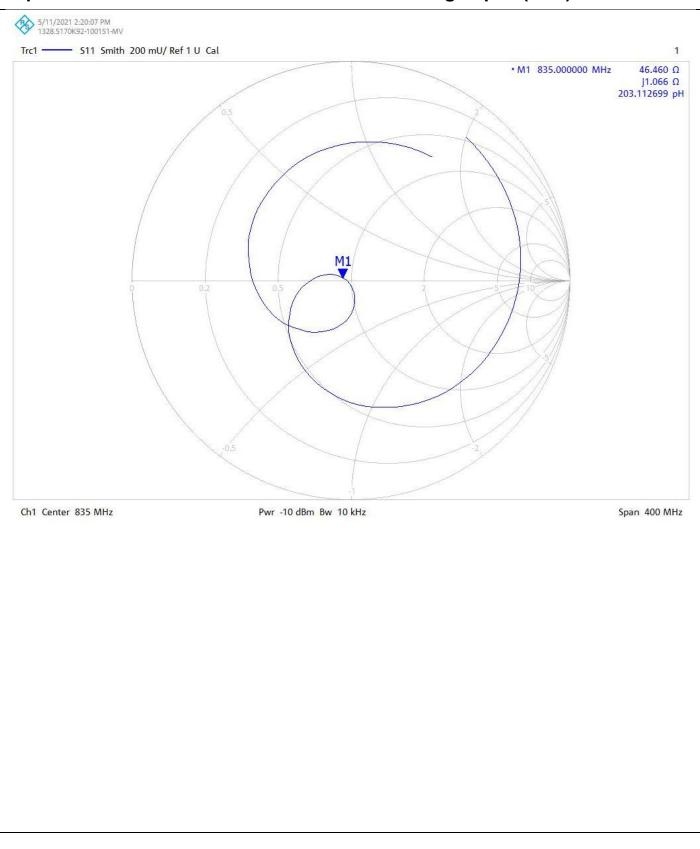
DASY Validation Scan for Head Stimulating Liquid (HSL)



Page 6 of 10

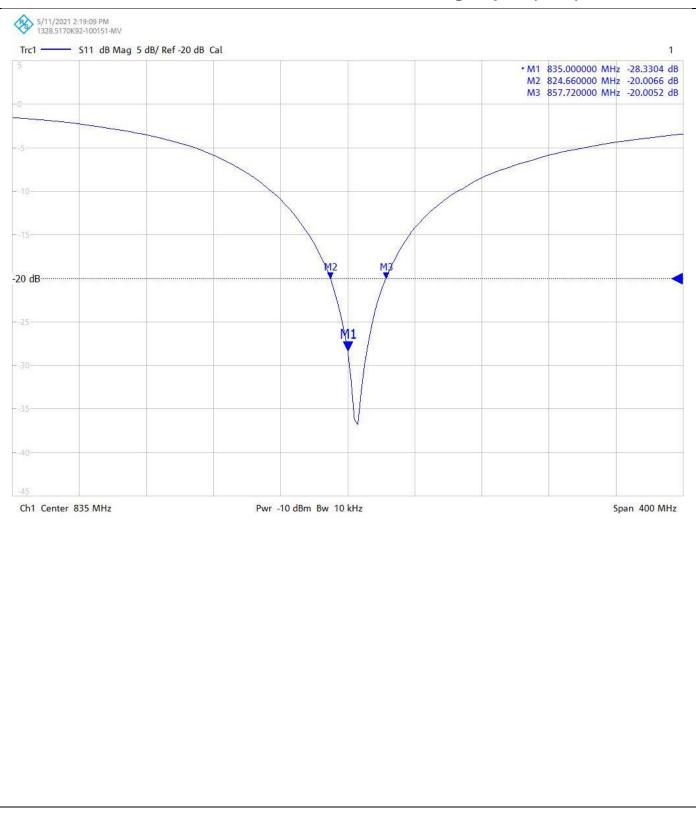
UKAS Accredited Calibration Laboratory No. 5772

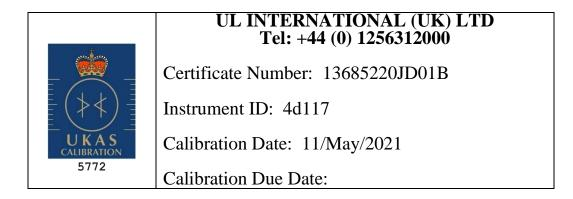
Impedance Measurement Plot for Head Stimulating Liquid (HSL)

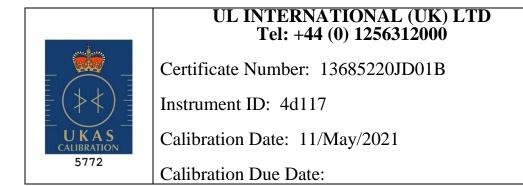


Page 7 of 10

Return Loss Measurement Plot for Head Stimulating Liquid (HSL)









UL INTERNATIONAL (UK) LTD Tel: +44 (0) 1256312000

Certificate Number: 13685220JD01B

Instrument ID: 4d117

Calibration Date: 11/May/2021

Calibration Due Date:

Calibration Laboratory of Schmid & Partner Engineering AG Zeughausstrasse 43, 8004 Zurich, Switzerland



Schweizerischer Kalibrierdienst

Service suisse d'étalonnage

Servizio svizzero di taratura

S Swiss Calibration Service

S

С

Accreditation No.: SCS 0108

Accredited by the Swiss Accreditation Service (SAS) The Swiss Accreditation Service is one of the signatories to the EA Multilateral Agreement for the recognition of calibration certificates

Client UL USA

Certificate No: D835V2-4d142_Aug20

bject	D835V2 - SN:4d1	42	
alibration procedure(s)	QA CAL-05.v11 Calibration Proce	dure for SAR Validation Sources	between 0.7-3 GHz
alibration date:	August 18, 2020		
he measurements and the uncerta	ainties with confidence pr ed in the closed laborator	onal standards, which realize the physical unit robability are given on the following pages and y facility: environment temperature (22 ± 3)°C	d are part of the certificate.
rimary Standards	ID #	Cal Date (Certificate No.)	Scheduled Calibration
	ID # SN: 104778	Cal Date (Certificate No.) 01-Apr-20 (No. 217-03100/03101)	Scheduled Calibration Apr-21
ower meter NRP			
ower meter NRP ower sensor NRP-Z91	SN: 104778	01-Apr-20 (No. 217-03100/03101)	Apr-21
Power meter NRP Power sensor NRP-Z91 Power sensor NRP-Z91	SN: 104778 SN: 103244	01-Apr-20 (No. 217-03100/03101) 01-Apr-20 (No. 217-03100)	Apr-21 Apr-21
Primary Standards Power meter NRP Power sensor NRP-Z91 Power sensor NRP-Z91 Reference 20 dB Attenuator Type-N mismatch combination	SN: 104778 SN: 103244 SN: 103245	01-Apr-20 (No. 217-03100/03101) 01-Apr-20 (No. 217-03100) 01-Apr-20 (No. 217-03101) 31-Mar-20 (No. 217-03106) 31-Mar-20 (No. 217-03104)	Apr-21 Apr-21 Apr-21
Power meter NRP Power sensor NRP-Z91 Power sensor NRP-Z91 Reference 20 dB Attenuator Type-N mismatch combination	SN: 104778 SN: 103244 SN: 103245 SN: BH9394 (20k)	01-Apr-20 (No. 217-03100/03101) 01-Apr-20 (No. 217-03100) 01-Apr-20 (No. 217-03101) 31-Mar-20 (No. 217-03106)	Apr-21 Apr-21 Apr-21 Apr-21
Power meter NRP Power sensor NRP-Z91 Power sensor NRP-Z91 Reference 20 dB Attenuator Type-N mismatch combination Reference Probe EX3DV4	SN: 104778 SN: 103244 SN: 103245 SN: BH9394 (20k) SN: 310982 / 06327	01-Apr-20 (No. 217-03100/03101) 01-Apr-20 (No. 217-03100) 01-Apr-20 (No. 217-03101) 31-Mar-20 (No. 217-03106) 31-Mar-20 (No. 217-03104)	Apr-21 Apr-21 Apr-21 Apr-21 Apr-21
Power meter NRP Power sensor NRP-Z91 Power sensor NRP-Z91 Reference 20 dB Attenuator Type-N mismatch combination Reference Probe EX3DV4 DAE4	SN: 104778 SN: 103244 SN: 103245 SN: BH9394 (20k) SN: 310982 / 06327 SN: 7349	01-Apr-20 (No. 217-03100/03101) 01-Apr-20 (No. 217-03100) 01-Apr-20 (No. 217-03101) 31-Mar-20 (No. 217-03106) 31-Mar-20 (No. 217-03104) 29-Jun-20 (No. EX3-7349_Jun20)	Apr-21 Apr-21 Apr-21 Apr-21 Apr-21 Jun-21
Power meter NRP Power sensor NRP-Z91 Power sensor NRP-Z91 Reference 20 dB Attenuator Type-N mismatch combination Reference Probe EX3DV4	SN: 104778 SN: 103244 SN: 103245 SN: BH9394 (20k) SN: 310982 / 06327 SN: 7349 SN: 601	01-Apr-20 (No. 217-03100/03101) 01-Apr-20 (No. 217-03100) 01-Apr-20 (No. 217-03101) 31-Mar-20 (No. 217-03106) 31-Mar-20 (No. 217-03104) 29-Jun-20 (No. EX3-7349_Jun20) 27-Dec-19 (No. DAE4-601_Dec19)	Apr-21 Apr-21 Apr-21 Apr-21 Apr-21 Jun-21 Dec-20
Power meter NRP Power sensor NRP-Z91 Power sensor NRP-Z91 Reference 20 dB Attenuator Type-N mismatch combination Reference Probe EX3DV4 DAE4 Secondary Standards Power meter E4419B	SN: 104778 SN: 103244 SN: 103245 SN: BH9394 (20k) SN: 310982 / 06327 SN: 7349 SN: 601	01-Apr-20 (No. 217-03100/03101) 01-Apr-20 (No. 217-03100) 01-Apr-20 (No. 217-03101) 31-Mar-20 (No. 217-03106) 31-Mar-20 (No. 217-03104) 29-Jun-20 (No. EX3-7349_Jun20) 27-Dec-19 (No. DAE4-601_Dec19) Check Date (in house)	Apr-21 Apr-21 Apr-21 Apr-21 Apr-21 Jun-21 Dec-20 Scheduled Check
Power meter NRP Power sensor NRP-Z91 Power sensor NRP-Z91 Reference 20 dB Attenuator Type-N mismatch combination Reference Probe EX3DV4 DAE4 Secondary Standards Power meter E4419B Power sensor HP 8481A	SN: 104778 SN: 103244 SN: 103245 SN: BH9394 (20k) SN: 310982 / 06327 SN: 7349 SN: 601 ID # SN: GB39512475	01-Apr-20 (No. 217-03100/03101) 01-Apr-20 (No. 217-03100) 01-Apr-20 (No. 217-03101) 31-Mar-20 (No. 217-03106) 31-Mar-20 (No. 217-03104) 29-Jun-20 (No. EX3-7349_Jun20) 27-Dec-19 (No. DAE4-601_Dec19) Check Date (in house) 30-Oct-14 (in house check Feb-19)	Apr-21 Apr-21 Apr-21 Apr-21 Apr-21 Jun-21 Dec-20 Scheduled Check In house check: Oct-20
ower meter NRP ower sensor NRP-Z91 ower sensor NRP-Z91 leference 20 dB Attenuator ype-N mismatch combination leference Probe EX3DV4 0AE4 <u>Secondary Standards</u> Power meter E4419B Power sensor HP 8481A Power sensor HP 8481A	SN: 104778 SN: 103244 SN: 103245 SN: BH9394 (20k) SN: 310982 / 06327 SN: 7349 SN: 601 ID # SN: GB39512475 SN: US37292783	01-Apr-20 (No. 217-03100/03101) 01-Apr-20 (No. 217-03100) 01-Apr-20 (No. 217-03100) 31-Mar-20 (No. 217-03101) 31-Mar-20 (No. 217-03104) 29-Jun-20 (No. EX3-7349_Jun20) 27-Dec-19 (No. DAE4-601_Dec19) Check Date (in house) 30-Oct-14 (in house check Feb-19) 07-Oct-15 (in house check Oct-18)	Apr-21 Apr-21 Apr-21 Apr-21 Jun-21 Dec-20 Scheduled Check In house check: Oct-20 In house check: Oct-20
ower meter NRP ower sensor NRP-Z91 ever sensor NRP-Z91 deference 20 dB Attenuator ype-N mismatch combination deference Probe EX3DV4 0AE4 Secondary Standards Power meter E4419B Power sensor HP 8481A Power sensor HP 8481A ar generator R&S SMT-06	SN: 104778 SN: 103244 SN: 103245 SN: BH9394 (20k) SN: 310982 / 06327 SN: 7349 SN: 601 ID # SN: GB39512475 SN: US37292783 SN: MY41092317	01-Apr-20 (No. 217-03100/03101) 01-Apr-20 (No. 217-03100) 01-Apr-20 (No. 217-03100) 31-Mar-20 (No. 217-03101) 31-Mar-20 (No. 217-03104) 29-Jun-20 (No. EX3-7349_Jun20) 27-Dec-19 (No. DAE4-601_Dec19) Check Date (in house) 30-Oct-14 (in house check Feb-19) 07-Oct-15 (in house check Oct-18)	Apr-21 Apr-21 Apr-21 Apr-21 Jun-21 Dec-20 Scheduled Check In house check: Oct-20 In house check: Oct-20 In house check: Oct-20
Power meter NRP Power sensor NRP-Z91 Power sensor NRP-Z91 Reference 20 dB Attenuator Type-N mismatch combination Reference Probe EX3DV4 DAE4 Secondary Standards	SN: 104778 SN: 103244 SN: 103245 SN: BH9394 (20k) SN: 310982 / 06327 SN: 7349 SN: 601 ID # SN: GB39512475 SN: US37292783 SN: MY41092317 SN: 100972 SN: US41080477	01-Apr-20 (No. 217-03100/03101) 01-Apr-20 (No. 217-03100) 01-Apr-20 (No. 217-03100) 31-Mar-20 (No. 217-03101) 31-Mar-20 (No. 217-03104) 29-Jun-20 (No. 217-03104) 29-Jun-20 (No. EX3-7349_Jun20) 27-Dec-19 (No. DAE4-601_Dec19) Check Date (in house) 30-Oct-14 (in house check Feb-19) 07-Oct-15 (in house check Oct-18) 07-Oct-15 (in house check Oct-18) 15-Jun-15 (in house check Oct-18)	Apr-21 Apr-21 Apr-21 Apr-21 Jun-21 Dec-20 Scheduled Check In house check: Oct-20 In house check: Oct-20 In house check: Oct-20 In house check: Oct-20
Power meter NRP Power sensor NRP-Z91 Power sensor NRP-Z91 Reference 20 dB Attenuator Type-N mismatch combination Reference Probe EX3DV4 DAE4 Secondary Standards Power meter E4419B Power sensor HP 8481A Power sensor HP 8481A Power sensor HP 8481A RF generator R&S SMT-06 Network Analyzer Agilent E8358A	SN: 104778 SN: 103244 SN: 103245 SN: BH9394 (20k) SN: 310982 / 06327 SN: 7349 SN: 601 ID # SN: GB39512475 SN: US37292783 SN: MY41092317 SN: 100972	01-Apr-20 (No. 217-03100/03101) 01-Apr-20 (No. 217-03100) 01-Apr-20 (No. 217-03100) 31-Mar-20 (No. 217-03101) 31-Mar-20 (No. 217-03104) 29-Jun-20 (No. EX3-7349_Jun20) 27-Dec-19 (No. DAE4-601_Dec19) Check Date (in house) 30-Oct-14 (in house check Feb-19) 07-Oct-15 (in house check Oct-18) 07-Oct-15 (in house check Oct-18) 15-Jun-15 (in house check Oct-18) 31-Mar-14 (in house check Oct-19)	Apr-21 Apr-21 Apr-21 Apr-21 Jun-21 Dec-20 Scheduled Check In house check: Oct-20 In house check: Oct-20
Power meter NRP Power sensor NRP-Z91 Power sensor NRP-Z91 Reference 20 dB Attenuator Type-N mismatch combination Reference Probe EX3DV4 DAE4 Secondary Standards Power meter E4419B Power sensor HP 8481A Power sensor HP 8481A RF generator R&S SMT-06	SN: 104778 SN: 103244 SN: 103245 SN: BH9394 (20k) SN: 310982 / 06327 SN: 7349 SN: 601 ID # SN: GB39512475 SN: US37292783 SN: MY41092317 SN: 100972 SN: US41080477 Name	01-Apr-20 (No. 217-03100/03101) 01-Apr-20 (No. 217-03100) 01-Apr-20 (No. 217-03100) 31-Mar-20 (No. 217-03106) 31-Mar-20 (No. 217-03104) 29-Jun-20 (No. EX3-7349_Jun20) 27-Dec-19 (No. DAE4-601_Dec19) Check Date (in house) 30-Oct-14 (in house check Feb-19) 07-Oct-15 (in house check Oct-18) 07-Oct-15 (in house check Oct-18) 15-Jun-15 (in house check Oct-18) 31-Mar-14 (in house check Oct-19) Function	Apr-21 Apr-21 Apr-21 Apr-21 Jun-21 Dec-20 Scheduled Check In house check: Oct-20 In house check: Oct-20

Calibration Laboratory of

Schmid & Partner Engineering AG Zeughausstrasse 43, 8004 Zurich, Switzerland





S

Schweizerischer Kalibrierdienst

Service suisse d'étalonnage

C Servizio svizzero di taratura

Swiss Calibration Service

Accreditation No.: SCS 0108

Accredited by the Swiss Accreditation Service (SAS) The Swiss Accreditation Service is one of the signatories to the EA

Multilateral Agreement for the recognition of calibration certificates

Glossary:

TSL	tissue simulating liquid
ConvF	sensitivity in TSL / NORM x,y,z
N/A	not applicable or not measured

Calibration is Performed According to the Following Standards:

- a) IEEE Std 1528-2013, "IEEE Recommended Practice for Determining the Peak Spatial-Averaged Specific Absorption Rate (SAR) in the Human Head from Wireless Communications Devices: Measurement Techniques", June 2013
- b) IEC 62209-1, "Measurement procedure for the assessment of Specific Absorption Rate (SAR) from hand-held and body-mounted devices used next to the ear (frequency range of 300 MHz to 6 GHz)", July 2016
- c) IEC 62209-2, "Procedure to determine the Specific Absorption Rate (SAR) for wireless communication devices used in close proximity to the human body (frequency range of 30 MHz to 6 GHz)", March 2010
- d) KDB 865664, "SAR Measurement Requirements for 100 MHz to 6 GHz"

Additional Documentation:

e) DASY4/5 System Handbook

Methods Applied and Interpretation of Parameters:

- *Measurement Conditions:* Further details are available from the Validation Report at the end of the certificate. All figures stated in the certificate are valid at the frequency indicated.
- Antenna Parameters with TSL: The dipole is mounted with the spacer to position its feed point exactly below the center marking of the flat phantom section, with the arms oriented parallel to the body axis.
- Feed Point Impedance and Return Loss: These parameters are measured with the dipole positioned under the liquid filled phantom. The impedance stated is transformed from the measurement at the SMA connector to the feed point. The Return Loss ensures low reflected power. No uncertainty required.
- *Electrical Delay:* One-way delay between the SMA connector and the antenna feed point. No uncertainty required.
- SAR measured: SAR measured at the stated antenna input power.
- SAR normalized: SAR as measured, normalized to an input power of 1 W at the antenna connector.
- SAR for nominal TSL parameters: The measured TSL parameters are used to calculate the nominal SAR result.

The reported uncertainty of measurement is stated as the standard uncertainty of measurement multiplied by the coverage factor k=2, which for a normal distribution corresponds to a coverage probability of approximately 95%.

Measurement Conditions

DASY system configuration, as far as not given on page 1.

DASY Version	DASY5	V52.10.4
Extrapolation	Advanced Extrapolation	
Phantom	Modular Flat Phantom	
Distance Dipole Center - TSL	15 mm	with Spacer
Zoom Scan Resolution	dx, dy, dz = 5 mm	
Frequency	835 MHz ± 1 MHz	

Head TSL parameters The following parameters and calculations were applied.

	Temperature	Permittivity	Conductivity
Nominal Head TSL parameters	22.0 °C	41.5	0.90 mho/m
Measured Head TSL parameters	(22.0 ± 0.2) °C	42.2 ± 6 %	0.93 mho/m ± 6 %
Head TSL temperature change during test	< 0.5 °C		

SAR result with Head TSL

SAR averaged over 1 cm ³ (1 g) of Head TSL	Condition	
SAR measured	250 mW input power	2.39 W/kg
SAR for nominal Head TSL parameters	normalized to 1W	9.36 W/kg ± 17.0 % (k=2)

SAR averaged over 10 cm ³ (10 g) of Head TSL	condition	
SAR measured	250 mW input power	1.55 W/kg
SAR for nominal Head TSL parameters	normalized to 1W	6.09 W/kg ± 16.5 % (k=2)

Appendix (Additional assessments outside the scope of SCS 0108)

Antenna Parameters with Head TSL

Impedance, transformed to feed point	49.0 Ω - 4.8 jΩ	
Return Loss	- 26.1 dB	

General Antenna Parameters and Design

Electrical Delay (one direction)	1.391 ns
•	

After long term use with 100W radiated power, only a slight warming of the dipole near the feedpoint can be measured.

The dipole is made of standard semirigid coaxial cable. The center conductor of the feeding line is directly connected to the second arm of the dipole. The antenna is therefore short-circuited for DC-signals. On some of the dipoles, small end caps are added to the dipole arms in order to improve matching when loaded according to the position as explained in the "Measurement Conditions" paragraph. The SAR data are not affected by this change. The overall dipole length is still according to the Standard.

No excessive force must be applied to the dipole arms, because they might bend or the soldered connections near the feedpoint may be damaged.

Additional EUT Data

Manufactured by	SPEAG
-----------------	-------

DASY5 Validation Report for Head TSL

Date: 18.08.2020

Test Laboratory: SPEAG, Zurich, Switzerland

DUT: Dipole 835 MHz; Type: D835V2; Serial: D835V2 - SN:4d142

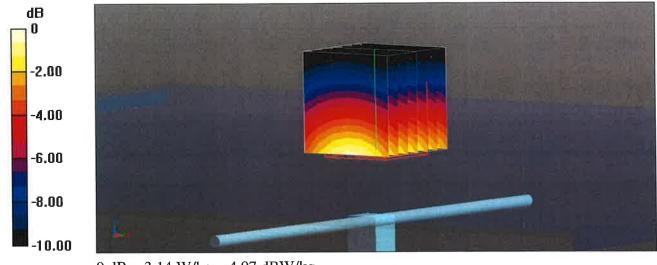
Communication System: UID 0 - CW; Frequency: 835 MHz Medium parameters used: f = 835 MHz; $\sigma = 0.93$ S/m; $\epsilon_r = 42.2$; $\rho = 1000$ kg/m³ Phantom section: Flat Section Measurement Standard: DASY5 (IEEE/IEC/ANSI C63.19-2011)

DASY52 Configuration:

- Probe: EX3DV4 SN7349; ConvF(9.69, 9.69, 9.69) @ 835 MHz; Calibrated: 29.06.2020
- Sensor-Surface: 1.4mm (Mechanical Surface Detection)
- Electronics: DAE4 Sn601; Calibrated: 27.12.2019
- Phantom: Flat Phantom 4.9 (front); Type: QD 00L P49 AA; Serial: 1001
- DASY52 52.10.4(1527); SEMCAD X 14.6.14(7483)

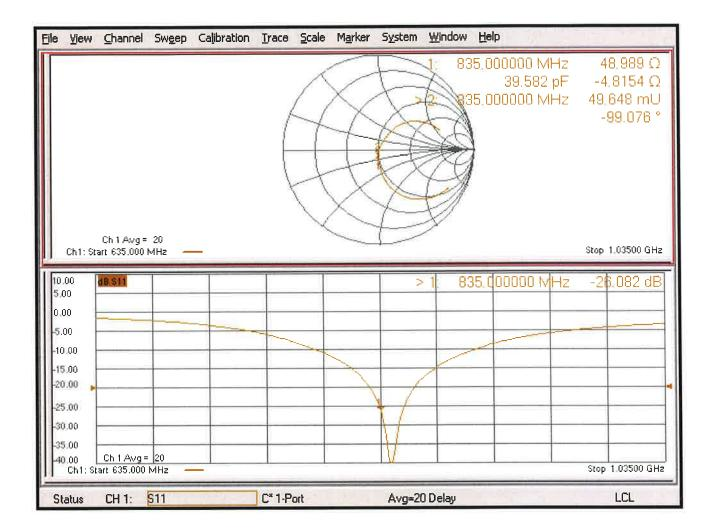
Dipole Calibration for Head Tissue/Pin=250 mW, d=15mm/Zoom Scan (7x7x7)/Cube 0:

Measurement grid: dx=5mm, dy=5mm, dz=5mm Reference Value = 62.86 V/m; Power Drift = -0.09 dB Peak SAR (extrapolated) = 3.52 W/kg SAR(1 g) = 2.39 W/kg; SAR(10 g) = 1.55 W/kg Smallest distance from peaks to all points 3 dB below = 17 mm Ratio of SAR at M2 to SAR at M1 = 67.6%Maximum value of SAR (measured) = 3.14 W/kg



0 dB = 3.14 W/kg = 4.97 dBW/kg

Impedance Measurement Plot for Head TSL



CERTIFICATE OF CALIBRATION ISSUED BY UL INTERNATIONAL (UK) LTD DATE OF ISSUE: 13/April/2021 CERTIFICATE NUMBER : 13697411JD01A TESTING 5772 **UL INTERNATIONAL (UK) LTD** Page 1 of 6 **UNIT 1-3 HORIZON** KINGSLAND PARK, WADE ROAD APPROVED SIGNATORY BASINGSTOKE, HAMPSHIRE RG24 8AH, UK TEL: +44 (0) 1256 312100 FAX: +44 (0) 1256 312001 Email: LST.UK.Calibration@ul.com Harmohan Sahota Customer : UL VS Inc

UL VS Inc 47173 Benicia Street Fremont, CA 94538, USA

Equipment Details:

Description:	Dipole Validation Kit	Date of Receipt:	12/April/2021
Manufacturer:	Speag -		
Type/Model Number:	D1750V2		
Serial Number:	1050		
Calibration Date:	13/April/2021		
Calibrated By:	Ravish Foolchund Laboratory Technician		

Signature:

lulu

All Calibration have been conducted in the closed laboratory facility: Lab Temperature (22±3) ^oC and humidity < 70%

This certificate is issued in accordance with the laboratory accreditation requirements of the United Kingdom Accreditation Service. It provides traceability of measurement to the SI system of units and/or to units of measurement realised at the National Physical Laboratory or other recognised national metrology institutes. This certificate may not be reproduced other than in full, except with the prior written approval of the issuing laboratory.

Use of the UKAS mark demonstrates that compliance with the requirements of BS/EN/ISO/IEC 17025:2017 has been independently assessed.

CERTIFICATE NUMBER : 13697411JD01A

UKAS Accredited Calibration Laboratory No. 5772

Page 2 of 6

The calibration methods and procedures used were as detailed in:

- 1. IEC 62209-1:2016: Procedure to determine the specific absorption rate (SAR) for hand-held devices used in close proximity to the ear (frequency range of 300 MHz to 3 GHz)
- 2. IEC 62209-2:2010: Procedure to determine the specific absorption rate (SAR) for wireless communication devices used in close proximity to the human body (frequency range of 30 MHz to 6 GHz)
- 3. **IEEE 1528: 2013:** IEEE Recommended Practice for Determining the Peak Spatial-Average Specific Absorption Rate (SAR) in the Human Head from Wireless Communication Devices: Measurement Techniques
- 4. FCC KDB Publication Number: "KDB865664 D01 SAR Measurement 100 MHz to 6 GHz"
- 5. DASY 6 System Handbook
- 6. Dipole Calibration Procedure V1.2: Calibration performed as per internal procedure

The measuring equipment used to perform the calibration, documented in this certificate has been calibrated in accordance with the manufacturers' recommendations, and is traceable to recognized national standards.

UL No.	Instrument	Manufacturer	Туре No.	Serial No.	Date Last Calibrated	Cal. Interval (Months)
PRE0134060	Data Acquisition Electronics	SPEAG	DAE4	432	09 Oct 2020	12
PRE0134817	Probe	SPEAG	ES3DV3	3335	14 Jan 2021	12
PRE0131610	Dipole Antenna	SPEAG	D1800V2	2d009	16 Feb 2021	12
PRE0151451	Power Monitoring Kit	Art-Fi	ART 100850-01	0001	Cal as part of System	-
PRE0151441	Power Sensor	Rohde & Schwarz	NRP8S	102481	17 Apr 2020	12
PRE0151154	Vector Network Analyser	Rohde & Schwarz	ZND	100151	15 Jun 2020	12
PRE0158684	Calibration Kit	Rhode & Schwarz	ZV-Z135	102144	27 May 2020	12
PRE0178154	Signal Generator	Rohde & Schwarz	SMB 100A	175325	10 Jun 2020	12

CERTIFICATE NUMBER : 13697411JD01A

UKAS Accredited Calibration Laboratory No. 5772

Page 3 of 6

SAR System Specification

Robot System Positioner:	Stäubli Unimation Corp. Robot Model: TX60L		
Robot Serial Number:	F13/5SC6F1/A/01		
DASY Version:	cDASY6.14.0.959		
Phantom:	Flat section of SAM Twin Phantom	Flat section of SAM Twin Phantom	
Distance Dipole Centre:	10mm (with spacer)		
Frequency:	1750 MHz	1750 MHz	

Dielectric Property Measurements – Head Simulating Liquid (HSL)

Simulant Liquid	Frequency	Room	Temp	Liquid	d Temp	Parameters	Target	Measured	Uncertainty
	(MHz)	Start	End	Start	End	Farameters	Value	Value	(%)
Head	1750	20.0 °C	19.8 ℃	19.8℃	19.8°C	٤٢	40.08	39.83	± 5%
L		20.0 0	10.0 C	19.0 C	19.0 C	σ	1.37	1.35	± 5%

SAR Results – Head Simulating Liquid (HSL)

Simulant Liquid	SAR Measured	250 mW input Power	Normalised to 1.00 W	Uncertainty (%)
Head	SAR averaged over 1g	9.31 W/Kg	37.06 W/Kg	+16.80% / -16.43%
	SAR averaged over 10g	4.99 W/Kg	19.87 W/Kg	+16.72% / -16.42%

Antenna Parameters – Head Simulating Liquid (HSL)

Simulant Liquid	Parameter	Measured Level	Uncertainty (%)
Head —	Impedance	50.19 Ω - 0.067 jΩ	± 0.28 Ω ± 0.044 jΩ
11040	Return Loss	-54.08 dB	± 3.34 dB

UKAS Accredited Calibration Laboratory No. 5772


13697411JD01A

CERTIFICATE NUMBER :

Page 4 of 6

DASY Validation Scan for Head Stimulating Liquid (HSL)

DUT: D1750V2; Type: Dipole; Serial: SN1050;



Communication System: CW UID: 0; Frequency: 1750.0 MHz; Duty Cycle: 1; Medium: HSL; Site65_12Apr2021_115940_Head - 1750 1800 1900 2300 2450 2600 5%; Medium parameters used: f = 1750.0 MHz; σ = 1.35 S/m; ϵ_r = 39.8; ρ = 1000 kg/m3; $\Delta \epsilon_r$ = -0.62 %; $\Delta \sigma$ = -1.80 %; No correction

Phantom section: Flat;

DASY 6 Configuration:

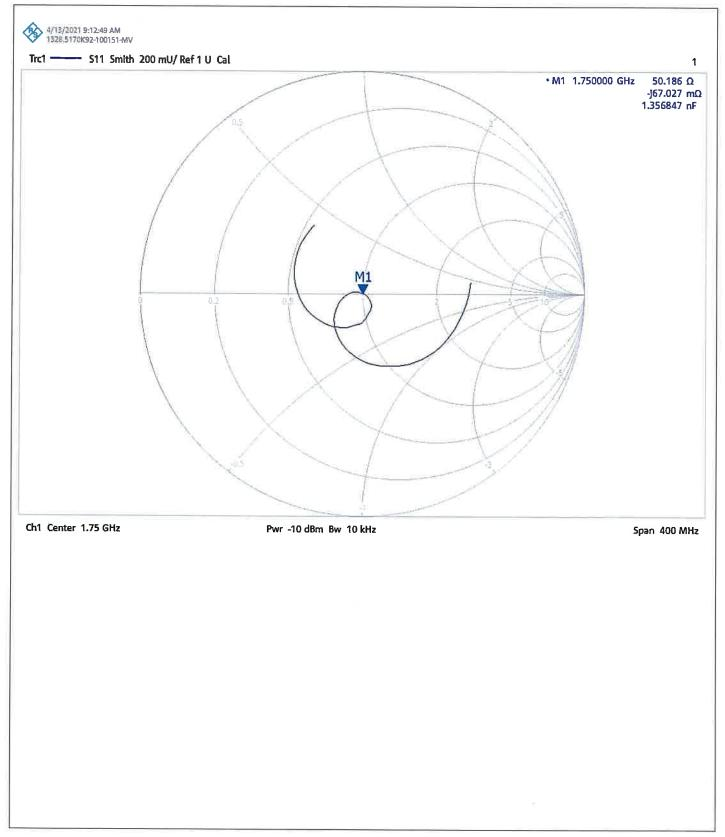
- Laboratory Name: Site65;
- Probe: ES3DV3 SN3335; ConvF(5.25, 5.25, 5.25); Calibrated: 14 Jan 2021
- Sensor-Surface: 3 mm; VMS + 6p
- Electronics: DAE4 SN432; Calibrated: 09 Oct 2020
- Phantom: Twin-SAM V8.0 (30deg probe tilt); Serial: 1945
- Measurement SW: cDASY6.14.0.959

Area Scan (60x90):Interpolated grid: dx=15 mm, dy=15 mm Zoom Scan1(30x30x30):Measurement grid: dx=6 mm, dy=6 mm, dz=1.5 mm; Grading Ratio: 1.5; Reference Value = 11.810 V/m; Power Drift = 0.00 dB Minimum horizontal 3dB distance: 10.8 mm; Vertical M2/M1 Ratio: 84.6 %; SAR(1 g) = 9.310 W/kg; SAR(10 g) = 4.990 W/kg

CERTIFICATE NUMBER : 13697411JD01A

UKAS Accredited Calibration Laboratory No. 5772

Impedance Measurement Plot for Head Stimulating Liquid (HSL)

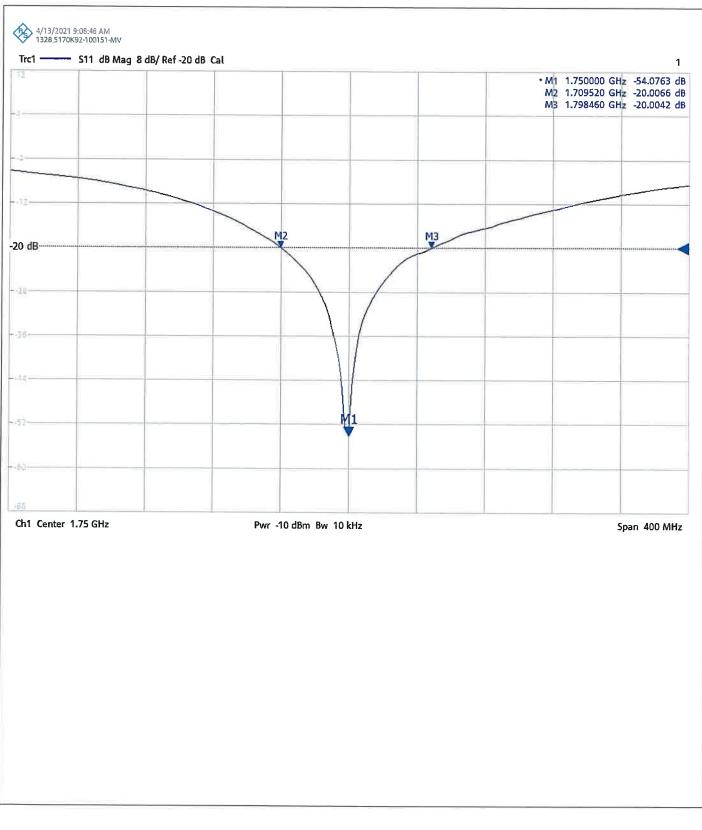


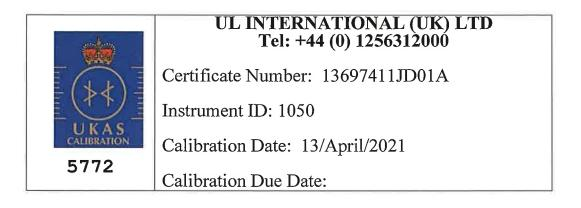
CERTIFICATE NUMBER : 13697411JD01A

UKAS Accredited Calibration Laboratory No. 5772

Page 6 of 6

Return Loss Measurement Plot for Head Stimulating Liquid (HSL)









UL INTERNATIONAL (UK) LTD Tel: +44 (0) 1256312000

Certificate Number: 13697411JD01A

Instrument ID: 1050

Calibration Date: 13/April/2021

Calibration Due Date:

CERTIFICATE OF CALIBRATION

ISSUED BY UL INTERNATIONAL (UK) LTD

DATE OF ISSUE: 29/Oct/2020

CERTIFICATE NUMBER : 13252590JD01B

UL INTERNATIONAL (UK) LTD UNIT 1-3 HORIZON KINGSLAND PARK, WADE ROAD BASINGSTOKE, HAMPSHIRE RG24 8AH, UK TEL: +44 (0) 1256 312000 FAX: +44 (0) 1256 312001 Email: LST.UK.Calibration@ul.com





Page 1 of 10

APPROVED SIGNATORY

Naseer Mirza

Customer :

UL VS Inc 47173 Benicia Street Fremont, CA 94538, USA

Equipment Details:

Description:	Dipole Validation Kit	Date of Receipt:	15/Oct/2020
Manufacturer:	Speag		
Type/Model Number:	D1750V2		
Serial Number:	1077		
Calibration Date:	16/Oct/2020		
Calibrated By:	Harmohan Sahota Laboratory Engineer		
Signature:	I my dalle		

.....

All Calibration have been conducted in the closed laboratory facility: Lab Temperature (22±3) ^oC and humidity < 70%

This certificate is issued in accordance with the laboratory accreditation requirements of the United Kingdom Accreditation Service. It provides traceability of measurement to the SI system of units and/or to units of measurement realised at the National Physical Laboratory or other recognised national metrology institutes. This certificate may not be reproduced other than in full, except with the prior written approval of the issuing laboratory.

Use of the UKAS mark demonstrates that compliance with the requirements of BS/EN/ISO/IEC 17025:2017 has been independently assessed.

UKAS Accredited Calibration Laboratory No. 5772

The calibration methods and procedures used were as detailed in:

- 1. **IEC 62209-1:2016**: Procedure to determine the specific absorption rate (SAR) for hand-held devices used in close proximity to the ear (frequency range of 300 MHz to 3 GHz)
- 2. **IEC 62209-2:2010:** Procedure to determine the specific absorption rate (SAR) for wireless communication devices used in close proximity to the human body (frequency range of 30 MHz to 6 GHz)
- 3. **IEEE 1528: 2013:** IEEE Recommended Practice for Determining the Peak Spatial-Average Specific Absorption Rate (SAR) in the Human Head from Wireless Communication Devices: Measurement Techniques
- 4. FCC KDB Publication Number: "KDB865664 D01 SAR Measurement 100 MHz to 6 GHz"
- 5. DASY5/6 System Handbook
- 6. Dipole Calibration Procedure V1.2: Calibration performed as per internal procedure

The measuring equipment used to perform the calibration, documented in this certificate has been calibrated in accordance with the manufacturers' recommendations, and is traceable to recognized national standards.

UL No.	Instrument	Manufacturer	Туре No.	Serial No.	Date Last Calibrated	Cal. Interval (Months)
PRE0135115	Data Acquisition Electronics	SPEAG	DAE4	1438	14 Apr 2020	12
PRE0178314	Probe	SPEAG	EX3DV4	7496	24 Mar 2020	12
PRE0131610	Dipole	SPEAG	D1800V2	2d009	12 Feb 2020	12
PRE0151451	Power Monitoring Kit	Art-Fi	ART 100850-01	0001	Cal as part of System	-
PRE0151441	Power Sensor	Rhode & Schwarz	NRP8S	102481	27 Mar 2020	12
PRE0151154	Vector Network Analyser	Rhode & Schwarz	ZNB 8	100151	15 Jun 2020	12
PRE0158684	Calibration Kit	Rhode & Schwarz	ZV-Z135	102144	27 May 2020	12
PRE0178154	Signal Generator	Rhode & Schwarz	SMB100A	175325	10 Jun 2020	12

UKAS Accredited Calibration Laboratory No. 5772

Page 3 of 10

SAR System Specification

Robot System Positioner:	Stäubli Unimation Corp. Robot Model: TX60L	
Robot Serial Number:	mber: F17/5ENYG1/A/01	
DASY Version:	cDASY6.14.0.959	
Phantom:	Flat section of SAM Twin Phantom	
Distance Dipole Centre:	10 mm (with spacer)	
Frequency:	1750 MHz	

Dielectric Property Measurements – Head Simulating Liquid (HSL)

Simulant Liquid	Frequency	Room	Temp	Liquid	l Temp	Parameters	Target	Measured	Uncertainty
	(MHz)	Start	End	Start	End	i alameters	Value	Value	(%)
Head	1750	22.0 °C	22.2 °C	22.0°C	22.1°C	٤r	40.08	40.06	± 5%
neau	1750	22.0 C	22.2 U	22.0 C	22.1 C	σ	1.37	1.37	± 5%

SAR Results – Head Simulating Liquid (HSL)

Simulant Liquid	SAR Measured	250 mW input Power	Normalised to 1.00 W	Uncertainty (%)
Head	SAR averaged over 1g	8.83 W/Kg	35.15 W/Kg	± 17.57%
neau	SAR averaged over 10g	4.70 W/Kg	18.71 W/Kg	± 17.32%

Antenna Parameters – Head Simulating Liquid (HSL)

Simulant Liquid	Parameter	Measured Level	Uncertainty (%)
Head	Impedance	48.85 Ω + 0.59 jΩ	± 0.28 Ω ± 0.044 jΩ
пеац	Return Loss	37.68	± 2.03 dB

UKAS Accredited Calibration Laboratory No. 5772

Page 4 of 10

Dielectric Property Measurements – Body Simulating Liquid (MSL)

Simulant Liquid	Frequency	Room	Temp	Liquid	Temp	Parameters	Target	Measured	Uncertainty
	(MHz)	Start	End	Start	End	T diameters	Value	Value	(%)
Body	1750	21.3 ℃	21.2°C	19.9°C	20.1°C	٤r	53.43	54.47	± 5%
Bouy	1750	21.3 C	21.2 C	19.9 C	20.1 C	σ	1.49	1.53	± 5%

SAR Results – Body Simulating Liquid (MSL)

Simulant Liquid	SAR Measured	250 mW input Power	Normalised to 1.00 W	Uncertainty (%)
Body	SAR averaged over 1g	9.34 W/Kg	37.18 W/Kg	± 18.06%
Бойу	SAR averaged over 10g	5.02 W/Kg	19.99 W/Kg	± 17.44%

Antenna Parameters – Body Simulating Liquid (MSL)

Simulant Liquid	Parameter	Measured Level	Uncertainty (%)
Body	Impedance	49.30 Ω + 5.03 jΩ	± 0.28 Ω ± 0.044 jΩ
Воцу	Return Loss	25.84	± 2.03 dB

UKAS Accredited Calibration Laboratory No. 5772

CERTIFICATE NUMBER : 13252590JD01B

Page 5 of 10

DASY Validation Scan for Head Stimulating Liquid (HSL)

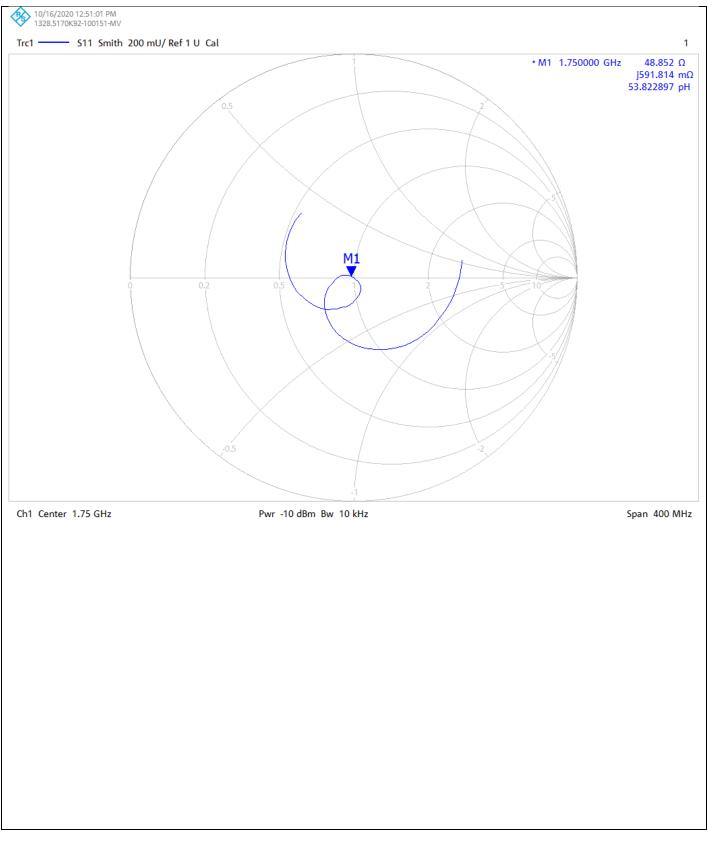
DUT: D1750V2; Type: Dipole; Serial: SN1077; Interpolated SAR [dB(16W/kg)] -20 Communication System: CW UID: 0; Frequency: 1750.0 MHz; Duty Cycle: 1; Medium: HSL; Site65 15Oct2020 093903 Head - 1750 1800 5%; Medium parameters used: f = 1750.0 MHz; σ = 1.37 S/m; ε_r = 40.1; ρ = 1000 kg/m3; Δε_r = -0.04 %; Δσ = 0.16 %; No correction Phantom section: Flat; **DASY 6 Configuration:** - Laboratory Name: Site65; - Probe: EX3DV4 - SN7496; ConvF(8.79, 8.79, 8.79); Calibrated: 24 Mar 2020 - Sensor-Surface: 1.4 mm; VMS + 6p - Electronics: DAE4 - SN1438; Calibrated: 14 Apr 2020 - Phantom: Twin-SAM V8.0 (30deg probe tilt); Serial: 1945 - Measurement SW: cDASY6.14.0.959 Area Scan (60x90): Interpolated grid: dx=15 mm, dv=15 mm **Zoom Scan1(30x30x30):**Measurement grid: dx=6 mm, dy=6 mm, dz=1.5 mm; Grading Ratio: 1.5; Reference Value = 11.190 V/m; Power Drift = 0.00 dB Minimum horizontal 3dB distance: 9.9 mm; Vertical M2/M1 Ratio: 82.5 %; SAR(1 g) = 8.830 W/kg; SAR(10 g) = 4.700 W/kg

CERTIFICATE NUMBER : 13252590JD01B

UKAS Accredited Calibration Laboratory No. 5772

Page 6 of 10

Impedance Measurement Plot for Head Stimulating Liquid (HSL)

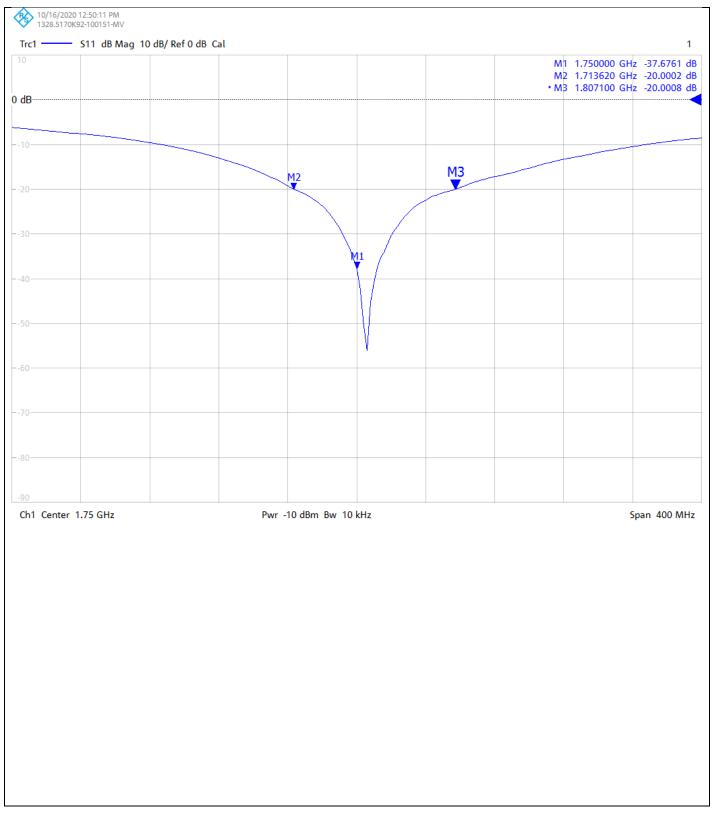


CERTIFICATE NUMBER : 13252590JD01B

UKAS Accredited Calibration Laboratory No. 5772

Page 7 of 10

Return Loss Measurement Plot for Head Stimulating Liquid (HSL)

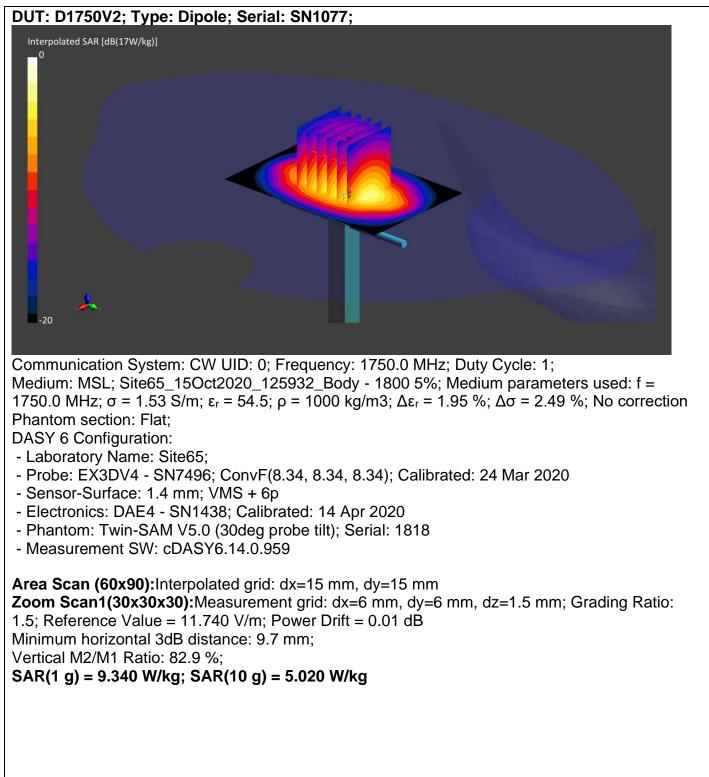


CERTIFICATE NUMBER : 13252590JD01B

UKAS Accredited Calibration Laboratory No. 5772

Page 8 of 10

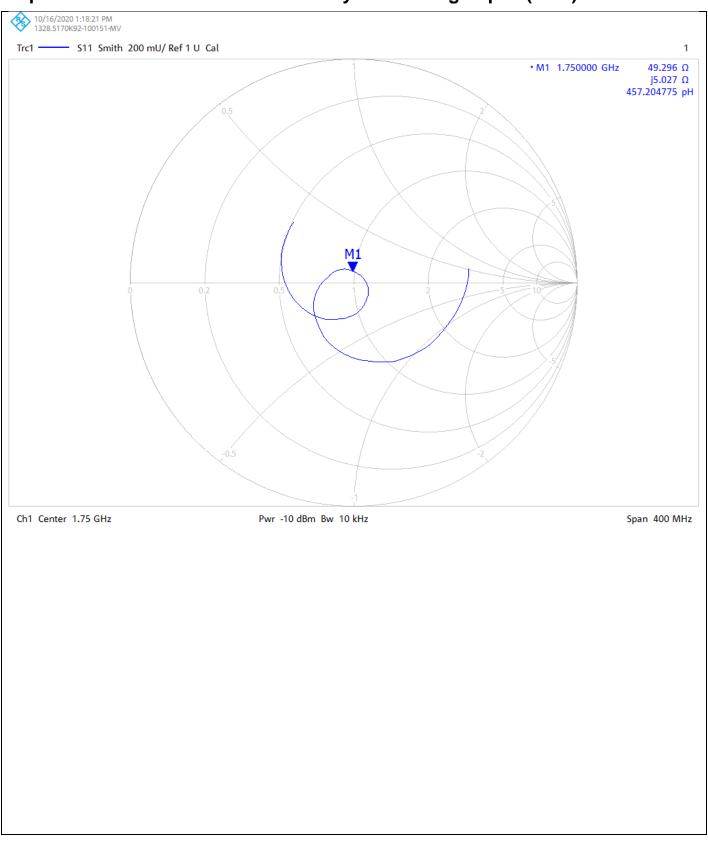
DASY Validation Scan for Body Stimulating Liquid (MSL)



Page 9 of 10

UKAS Accredited Calibration Laboratory No. 5772

Impedance Measurement Plot for Body Stimulating Liquid (MSL)

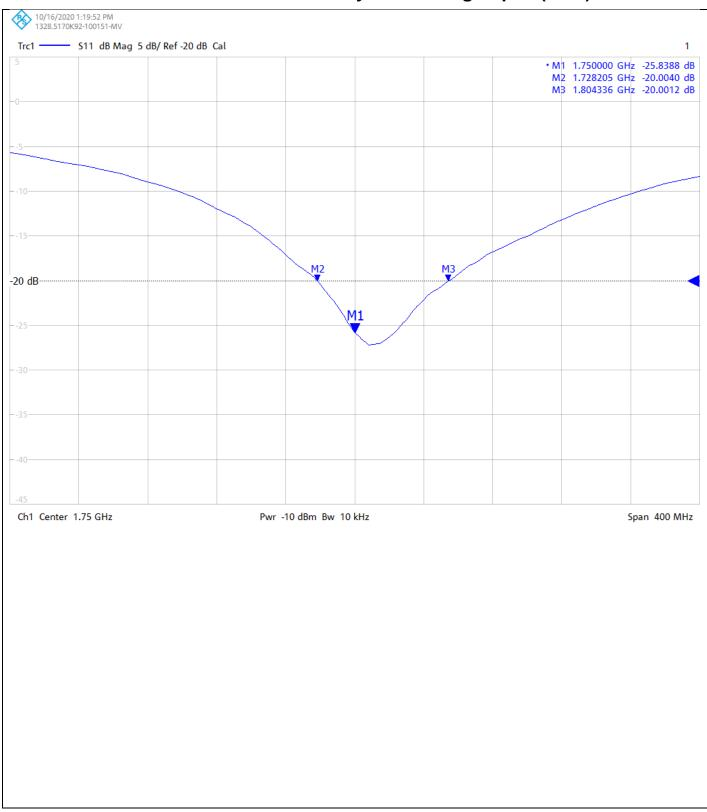


UKAS Accredited Calibration Laboratory No. 5772

CERTIFICATE

Page 10 of 10

Return Loss Measurement Plot for Body Stimulating Liquid (MSL)







UL INTERNATIONAL (UK) LTD Tel: +44 (0) 1256312000

Certificate Number: 13252590JD01B

Instrument ID: 1077

Calibration Date: 16/Oct/2020

Calibration Due Date:



UL INTERNATIONAL (UK) LTD Tel: +44 (0) 1256312000

Certificate Number: 13252590JD01B

Instrument ID: 1077

Calibration Date: 16/Oct/2020

Calibration Due Date:

CERTIFICATE OF CALIBRATION

ISSUED BY UL INTERNATIONAL (UK) LTD

DATE OF ISSUE: 27/Nov/2020 CERTIFICATE NUMBER : 13252589JD01E

UL INTERNATIONAL (UK) LTD UNIT 1-3 HORIZON KINGSLAND PARK, WADE ROAD BASINGSTOKE, HAMPSHIRE RG24 8AH, UK TEL: +44 (0) 1256 312000 FAX: +44 (0) 1256 312001 Email: LST.UK.Calibration@ul.com





Page 1 of 10

APPROVED SIGNATORY

Naseer Mirza

Customer :

UL VS Inc 47173 Benicia Street Fremont, CA 94538, USA

Equipment Details:

Description:	Dipole Validation Kit	Date of Receipt:	26/Nov/2020
Manufacturer:	Speag		
Type/Model Number:	D1900V2		
Serial Number:	5d043		
Calibration Date:	27/Nov/2020		
Calibrated By:	Masood Khan Test Engineer		
Signature:	Altrad		

Maas

.....

All Calibration have been conducted in the closed laboratory facility: Lab Temperature (22±3) ^oC and humidity < 70%

This certificate is issued in accordance with the laboratory accreditation requirements of the United Kingdom Accreditation Service. It provides traceability of measurement to the SI system of units and/or to units of measurement realised at the National Physical Laboratory or other recognised national metrology institutes. This certificate may not be reproduced other than in full, except with the prior written approval of the issuing laboratory.

Use of the UKAS mark demonstrates that compliance with the requirements of BS/EN/ISO/IEC 17025:2017 has been independently assessed.

UKAS Accredited Calibration Laboratory No. 5772

The calibration methods and procedures used were as detailed in:

- 1. **IEC 62209-1:2016**: Procedure to determine the specific absorption rate (SAR) for hand-held devices used in close proximity to the ear (frequency range of 300 MHz to 3 GHz)
- 2. **IEC 62209-2:2010:** Procedure to determine the specific absorption rate (SAR) for wireless communication devices used in close proximity to the human body (frequency range of 30 MHz to 6 GHz)
- 3. **IEEE 1528: 2013:** IEEE Recommended Practice for Determining the Peak Spatial-Average Specific Absorption Rate (SAR) in the Human Head from Wireless Communication Devices: Measurement Techniques
- 4. FCC KDB Publication Number: "KDB865664 D01 SAR Measurement 100 MHz to 6 GHz"
- 5. DASY6 System Handbook
- 6. Dipole Calibration Procedure V1.2: Calibration performed as per internal procedure

The measuring equipment used to perform the calibration, documented in this certificate has been calibrated in accordance with the manufacturers' recommendations, and is traceable to recognized national standards.

UL No.	Instrument	Manufacturer	Туре No.	Serial No.	Date Last Calibrated	Cal. Interval (Months)
PRE0135115	Data Acquisition Electronics	SPEAG	DAE4	1438	14 Apr 2020	12
PRE0178314	Probe	SPEAG	EX3DV4	7496	24 Mar 2020	12
PRE0134198	Dipole	SPEAG	D1900V2	537	12 Feb 2020	12
PRE0151451	Power Monitoring Kit	Art-Fi	ART 100850-01	0001	Cal as part of System	-
PRE0151441	Power Sensor	Rhode & Schwarz	NRP8S	102481	27 Mar 2020	12
PRE0151154	Vector Network Analyser	Rhode & Schwarz	ZNB 8	100151	15 Jun 2020	12
PRE0158684	Calibration Kit	Rhode & Schwarz	ZV-Z135	102144	27 May 2020	12
PRE0178154	Signal Generator	HP	8648C	3537A01598	22 Jan 2020	12

UKAS Accredited Calibration Laboratory No. 5772

Page 3 of 10

SAR System Specification

Robot System Positioner:	Stäubli Unimation Corp. Robot Model: TX60L
Robot Serial Number: F17/5ENYG1/A/01	
DASY Version:	cDASY6.14.0.959
Phantom:	Flat section of SAM Twin Phantom
Distance Dipole Centre:	10 mm (with spacer)
Frequency:	1900 MHz

Dielectric Property Measurements – Head Simulating Liquid (HSL)

							U 1	. ,	
Simulant Liquid	Frequency	Room	Temp	Liqui	d Temp	Parameters	Target	Measured	Uncertainty
	(MHz)	Start	End	Start	End	Parameters	Value	Value	(%)
Head	1900	20.9 °C	20.5 °C	20.5°C	20.5°C	٤r	40.00	40.70	± 5%
neau	1900	20.9 C	20.5 C	20.5 C		σ	1.40	1.44	± 5%

SAR Results – Head Simulating Liquid (HSL)

Simulant Liquid	SAR Measured	250 mW input Power	Normalised to 1.00 W	Uncertainty (%)
Head	SAR averaged over 1g	10.50 W/Kg	41.80 W/Kg	± 17.57%
пеац	SAR averaged over 10g	5.41 W/Kg	21.54 W/Kg	± 17.32%

Antenna Parameters – Head Simulating Liquid (HSL)

Simulant Liquid	Parameter	Measured Level	Uncertainty (%)
Head	Impedance	50.883 Ω <i>-</i> 3.91 jΩ	± 0.28 Ω ± 0.044 jΩ
пеао	Return Loss	27.36	± 2.03 dB

UKAS Accredited Calibration Laboratory No. 5772

Page 4 of 10

Dielectric Property Measurements – Body Simulating Liquid (MSL)

Simulant Liquid	Frequency	Room	Temp	Liqui	d Temp	Parameters	Target	Measured	Uncertainty
	(MHz)	Start	End	Start	End	Falameters	Value	Value	(%)
Body	1900	20.5 °C 20.9 °C 20.1°C 20.5°C	20.5°C	٤r	53.30	54.12	± 5%		
воцу	1900	20.5 C	20.9 C	20.10	20.5 C	σ	1.52	1.54	± 5%

SAR Results – Body Simulating Liquid (MSL)

Simulant Liquid	SAR Measured	250 mW input Power	Normalised to 1.00 W	Uncertainty (%)
Body	SAR averaged over 1g	10.80 W/Kg	43.00 W/Kg	± 18.06%
Бойу	SAR averaged over 10g	5.65 W/Kg	22.49 W/Kg	± 17.44%

Antenna Parameters – Body Simulating Liquid (MSL)

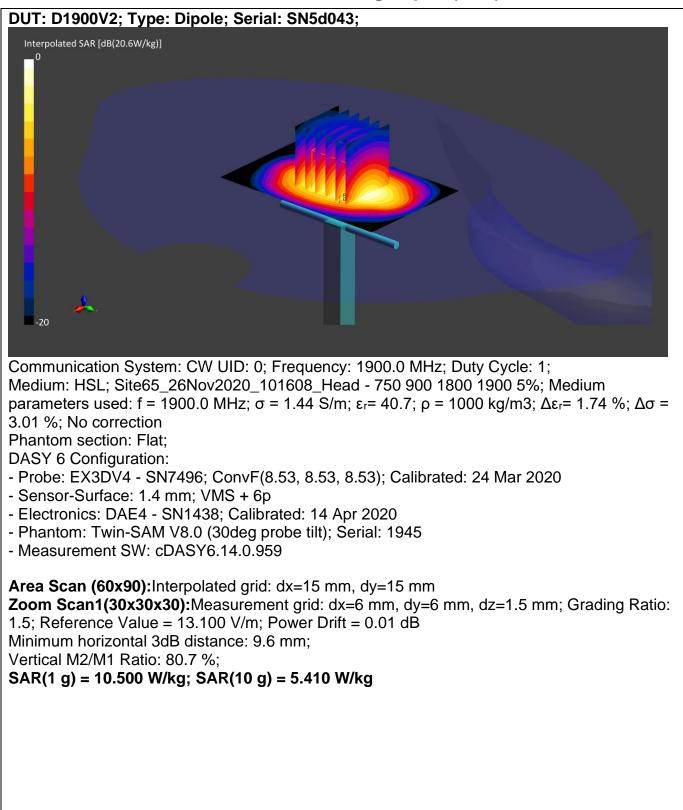
Simulant Liquid	Parameter	Measured Level	Uncertainty (%)
Body	Impedance	54.54 Ω -5.95 jΩ	± 0.28 Ω ± 0.044 jΩ
Войу	Return Loss	22.65	± 2.03 dB

CERTIFICATE NUMBER : 13252589JD01E

Page 5 of 10

UKAS Accredited Calibration Laboratory No. 5772

DASY Validation Scan for Head Stimulating Liquid (HSL)

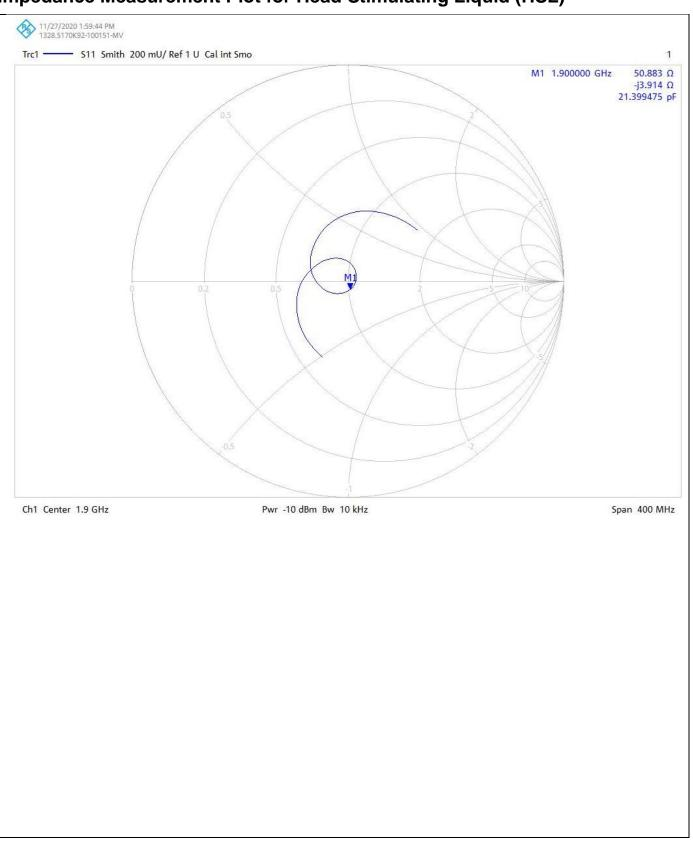


UKAS Accredited Calibration Laboratory No. 5772

CERTIFICATE NUMBER : 13252589JD01E

Page 6 of 10

Impedance Measurement Plot for Head Stimulating Liquid (HSL)

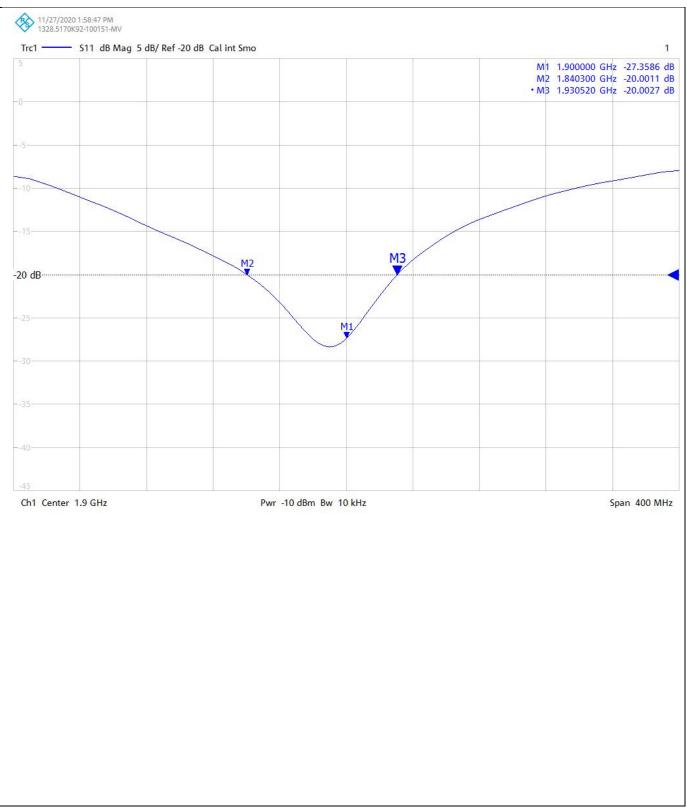


UKAS Accredited Calibration Laboratory No. 5772

CERTIFICATE NUMBER : 13252589JD01E

Page 7 of 10

Return Loss Measurement Plot for Head Stimulating Liquid (HSL)



CERTIFICATE NUMBER : 13252589JD01E

Page 8 of 10

UKAS Accredited Calibration Laboratory No. 5772

DASY Validation Scan for Body Stimulating Liquid (MSL)

DUT: D1900V2; Type: Dipole; Serial: SN5d043;

Communication System: CW UID: 0; Frequency: 1900.0 MHz; Duty Cycle: 1; Medium: MSL; Site65_27Nov2020_090407_Body - 1900 5%; Medium parameters used: f = 1900.0 MHz; σ = 1.54 S/m; ϵ_r = 54.1; ρ = 1000 kg/m3; $\Delta \epsilon_r$ = 1.54 %; $\Delta \sigma$ = 1.41 %; No correction Phantom section: Flat;

DASY 6 Configuration:

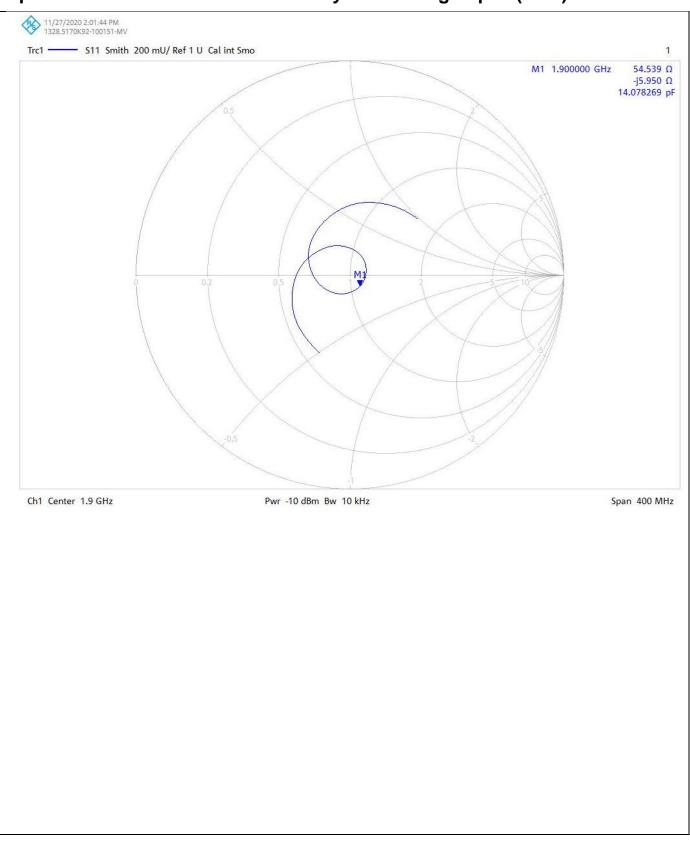
- Probe: EX3DV4 SN7496; ConvF(8.03, 8.03, 8.03); Calibrated: 24 Mar 2020
- Sensor-Surface: 1.4 mm; VMS + 6p
- Electronics: DAE4 SN1438; Calibrated: 14 Apr 2020
- Phantom: Twin-SAM V5.0 (30deg probe tilt); Serial: 1818
- Measurement SW: cDASY6.14.0.959

Area Scan (60x90):Interpolated grid: dx=15 mm, dy=15 mm Zoom Scan1(30x30x30):Measurement grid: dx=6 mm, dy=6 mm, dz=1.5 mm; Grading Ratio: 1.5; Reference Value = 13.540 V/m; Power Drift = 0.02 dB Minimum horizontal 3dB distance: 9.6 mm; Vertical M2/M1 Ratio: 84.3 %; SAR(1 g) = 10.800 W/kg; SAR(10 g) = 5.650 W/kg

UKAS Accredited Calibration Laboratory No. 5772

Page 9 of 10

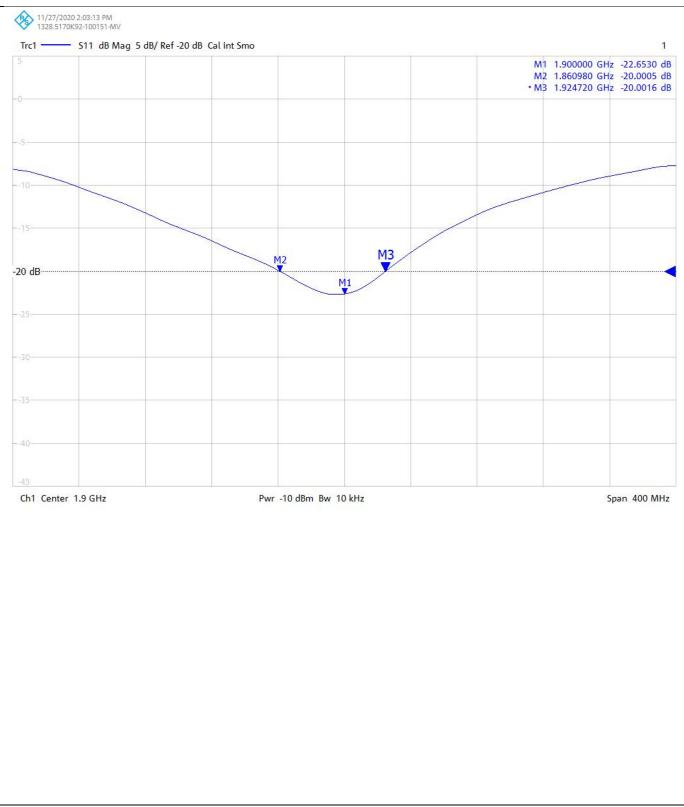
Impedance Measurement Plot for Body Stimulating Liquid (MSL)



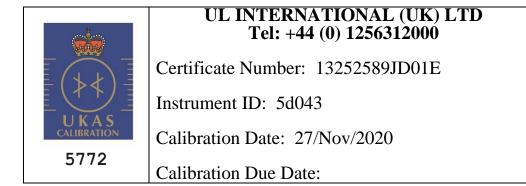
Page 10 of 10

UKAS Accredited Calibration Laboratory No. 5772

Return Loss Measurement Plot for Body Stimulating Liquid (MSL)









UL INTERNATIONAL (UK) LTD Tel: +44 (0) 1256312000

Certificate Number: 13252589JD01E

Instrument ID: 5d043

Calibration Date: 27/Nov/2020

Calibration Due Date:

CERTIFICATE OF CALIBRATION

ISSUED BY UL INTERNATIONAL (UK) LTD

DATE OF ISSUE: 13/April/2021

CERTIFICATE NUMBER : 13697411JD01C

UL INTERNATIONAL (UK) LTD UNIT 1-3 HORIZON KINGSLAND PARK, WADE ROAD BASINGSTOKE, HAMPSHIRE RG24 8AH, UK TEL: +44 (0) 1256 312100 FAX: +44 (0) 1256 312001 Email: LST.UK.Calibration@ul.com



Page 1 of 6

5772

APPROVED SIGNATORY

Harmohan Sahota

Customer :

UL VS Inc 47173 Benicia Street Fremont, CA 94538, USA

Equipment Details:

Description:	Dipole Validation Kit	Date of Receipt:	12/April/2021
Manufacturer:	Speag		
Type/Model Number:	D1900V2		
Serial Number:	5d140		
Calibration Date:	13/April/2021		
Calibrated By:	Ravish Foolchund Laboratory Technician		

Signature:

0.0

All Calibration have been conducted in the closed laboratory facility: Lab Temperature (22±3) ^oC and humidity < 70%

This certificate is issued in accordance with the laboratory accreditation requirements of the United Kingdom Accreditation Service. It provides traceability of measurement to the SI system of units and/or to units of measurement realised at the National Physical Laboratory or other recognised national metrology institutes. This certificate may not be reproduced other than in full, except with the prior written approval of the issuing laboratory.

Use of the UKAS mark demonstrates that compliance with the requirements of BS/EN/ISO/IEC 17025:2017 has been independently assessed.

CERTIFICATE NUMBER : 13697411JD01C

UKAS Accredited Calibration Laboratory No. 5772

Page 2 of 6

The calibration methods and procedures used were as detailed in:

- 1. **IEC 62209-1:2016**: Procedure to determine the specific absorption rate (SAR) for hand-held devices used in close proximity to the ear (frequency range of 300 MHz to 3 GHz)
- 2. IEC 62209-2:2010: Procedure to determine the specific absorption rate (SAR) for wireless communication devices used in close proximity to the human body (frequency range of 30 MHz to 6 GHz)
- 3. **IEEE 1528: 2013:** IEEE Recommended Practice for Determining the Peak Spatial-Average Specific Absorption Rate (SAR) in the Human Head from Wireless Communication Devices: Measurement Techniques
- 4. FCC KDB Publication Number: "KDB865664 D01 SAR Measurement 100 MHz to 6 GHz"
- 5. DASY 6 System Handbook
- 6. Dipole Calibration Procedure V1.2: Calibration performed as per internal procedure

The measuring equipment used to perform the calibration, documented in this certificate has been calibrated in accordance with the manufacturers' recommendations, and is traceable to recognized national standards.

UL No.	Instrument	Manufacturer	Туре No.	Serial No.	Date Last Calibrated	Cal. Interval (Months)
PRE0134060	Data Acquisition Electronics	SPEAG	DAE4	432	09 Oct 2020	12
PRE0134817	Probe	SPEAG	ES3DV3	3335	14 Jan 2021	12
PRE0134198	Dipole Antenna	SPEAG	D1900V2	537	16 Feb 2021	12
PRE0151451	Power Monitoring Kit	Art-Fi	ART 100850-01	0001	Cal as part of System	
PRE0151441	Power Sensor	Rohde & Schwarz	NRP8S	102481	17 Apr 2020	12
PRE0151154	Vector Network Analyser	Rohde & Schwarz	ZND	100151	15 Jun 2020	12
PRE0158684	Calibration Kit	Rhode & Schwarz	ZV-Z135	102144	27 May 2020	12
PRE0178154	Signal Generator	Rohde & Schwarz	SMB 100A	175325	10 Jun 2020	12

CERTIFICATE NUMBER : 13697411JD01C

UKAS Accredited Calibration Laboratory No. 5772

Page 3 of 6

SAR System Specification

Robot System Positioner:	Stäubli Unimation Corp. Robot Model: TX60L	
Robot Serial Number:	F13/5SC6F1/A/01	
DASY Version:	cDASY6.14.0.959	
Phantom:	Flat section of SAM Twin Phantom	
Distance Dipole Centre:	10mm (with spacer)	
Frequency:	1900 MHz	

Dielectric Property Measurements – Head Simulating Liquid (HSL)

Simulant Liquid	Frequency	Room	Temp	Liquio	d Temp	Decemeters	Target	Measured	Uncertainty
Cirratant Elquid	(MHz)	Start	End	Start	End	Parameters	Value	Value	(%)
Head	Head 1900	20.0 °C	19.8 °C	19.8°C	19.8°C	13	40.00	39.53	± 5%
		40.0 0	10.0 0	10.0 G	10.0 C	σ	1.40	1.44	± 5%

SAR Results – Head Simulating Liquid (HSL)

Simulant Liquid	SAR Measured	250 mW input Power	Normalised to 1.00 W	Uncertainty (%)
Head	SAR averaged over 1g	10.40 W/Kg	41.40 W/Kg	+16.80% / -16.43%
neau	SAR averaged over 10g	5.40 W/Kg	21.50 W/Kg	+16.72% / -16.42%

Antenna Parameters – Head Simulating Liquid (HSL)

Simulant Liquid	Parameter	Measured Level	Uncertainty (%)
Head	Impedance	49.47 Ω - 4.77 jΩ	± 0.28 Ω ± 0.044 jΩ
····	Return Loss	-26.34 dB	± 2.97 dB

UKAS Accredited Calibration Laboratory No. 5772

CERTIFICATE NUMBER : 13697411JD01C

Page 4 of 6

DASY Validation Scan for Head Stimulating Liquid (HSL)

DUT: D1900V2; Type: Dipole; Serial: SN5d140;



Communication System: CW UID: 0; Frequency: 1900.0 MHz; Duty Cycle: 1; Medium: HSL; Site65_12Apr2021_115940_Head - 1750 1800 1900 2300 2450 2600 5%; Medium parameters used: f = 1900.0 MHz; σ = 1.44 S/m; ϵ_r = 39.5; ρ = 1000 kg/m3; $\Delta \epsilon_r$ = -1.17 %; $\Delta \sigma$ = 2.77 %; No correction

Phantom section: Flat;

DASY 6 Configuration:

- Laboratory Name: Site65;
- Probe: ES3DV3 SN3335; ConvF(5.13, 5.13, 5.13); Calibrated: 14 Jan 2021
- Sensor-Surface: 3 mm; VMS + 6p
- Electronics: DAE4 SN432; Calibrated: 09 Oct 2020
- Phantom: Twin-SAM V8.0 (30deg probe tilt); Serial: 1945
- Measurement SW: cDASY6.14.0.959

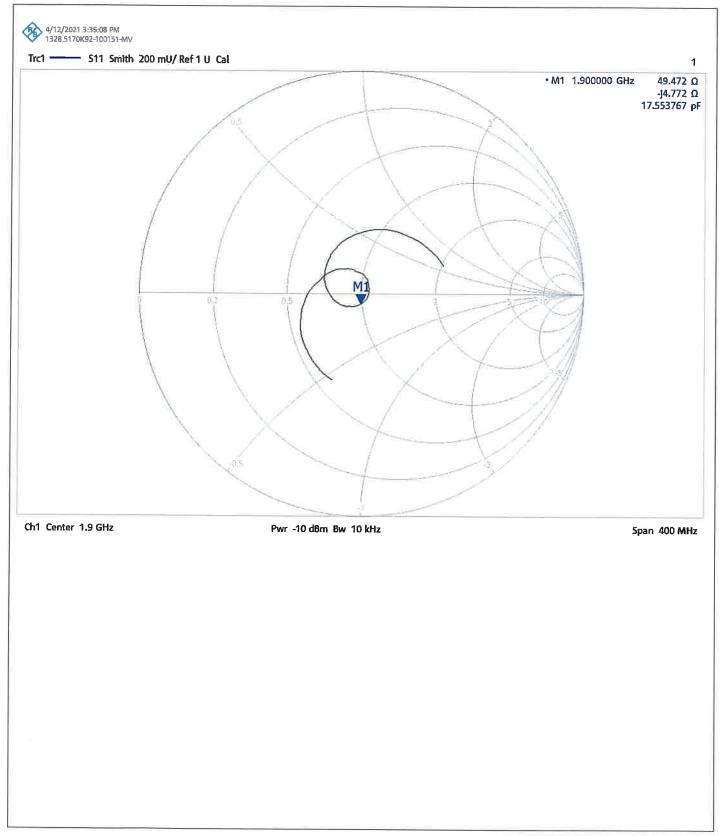
Area Scan (60x90):Interpolated grid: dx=15 mm, dy=15 mm Zoom Scan1(30x30x30):Measurement grid: dx=6 mm, dy=6 mm, dz=1.5 mm; Grading Ratio: 1.5; Reference Value = 13.240 V/m; Power Drift = 0.01 dB Minimum horizontal 3dB distance: 10.8 mm; Vertical M2/M1 Ratio: 84.2 %; SAR(1 g) = 10.400 W/kg; SAR(10 g) = 5.400 W/kg

CERTIFICATE NUMBER : 13697411JD01C

UKAS Accredited Calibration Laboratory No. 5772

Page 5 of 6

Impedance Measurement Plot for Head Stimulating Liquid (HSL)

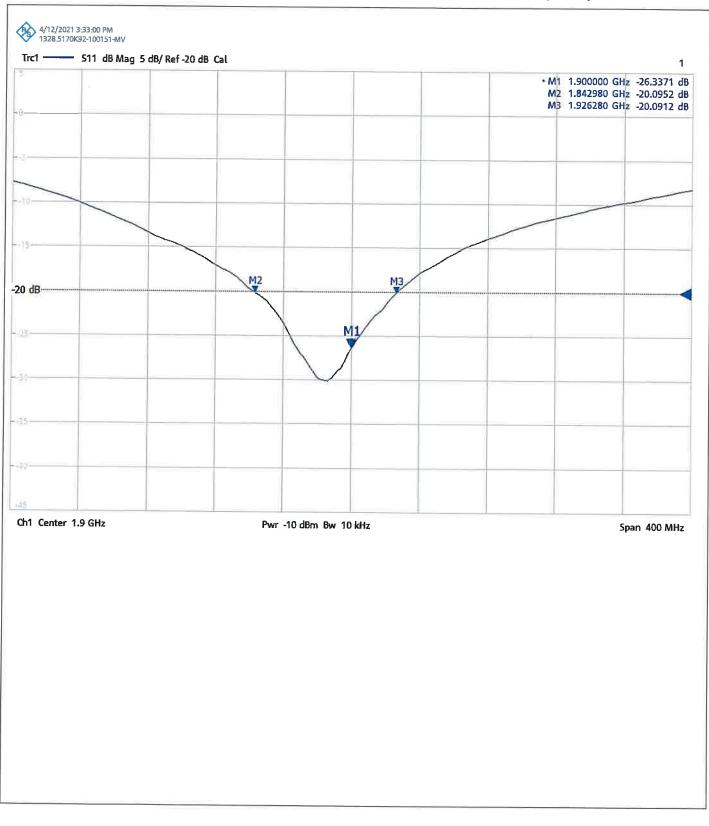


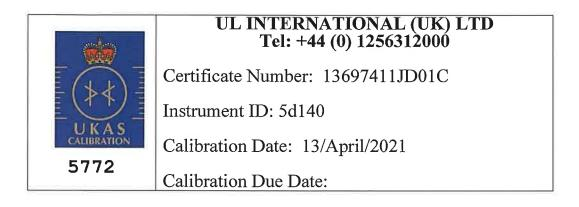
CERTIFICATE NUMBER : 13697411JD01C

UKAS Accredited Calibration Laboratory No. 5772

Page 6 of 6

Return Loss Measurement Plot for Head Stimulating Liquid (HSL)









UL INTERNATIONAL (UK) LTD Tel: +44 (0) 1256312000

Certificate Number: 13697411JD01C

Instrument ID: 5d140

Calibration Date: 13/April/2021

Calibration Due Date:

CERTIFICATE OF CALIBRATION

ISSUED BY UL INTERNATIONAL (UK) LTD

DATE OF ISSUE: 29/Oct/2020

CERTIFICATE NUMBER : 13252590JD01D

UL INTERNATIONAL (UK) LTD UNIT 1-3 HORIZON KINGSLAND PARK, WADE ROAD BASINGSTOKE, HAMPSHIRE RG24 8AH, UK TEL: +44 (0) 1256 312000 FAX: +44 (0) 1256 312001 Email: LST.UK.Calibration@ul.com





Page 1 of 10

APPROVED SIGNATORY

Harmohan Sahota

Customer :

UL VS Inc 47173 Benicia Street Fremont, CA 94538, USA

Equipment Details:

Description:	Dipole Validation Kit	Date of Receipt:	15/Oct/2020
Manufacturer:	Speag		
Type/Model Number:	D1900V2		
Serial Number:	5d163		
Calibration Date:	22/Oct/2020		
Calibrated By:	Kaan Corbacioglu Laboratory Technician		
Signature:	AAMM		

All Calibration have been conducted in the closed laboratory facility: Lab Temperature (22±3) °C and humidity < 70%

This certificate is issued in accordance with the laboratory accreditation requirements of the United Kingdom Accreditation Service. It provides traceability of measurement to the SI system of units and/or to units of measurement realised at the National Physical Laboratory or other recognised national metrology institutes. This certificate may not be reproduced other than in full, except with the prior written approval of the issuing laboratory.

Use of the UKAS mark demonstrates that compliance with the requirements of BS/EN/ISO/IEC 17025:2017 has been independently assessed.

UKAS Accredited Calibration Laboratory No. 5772

The calibration methods and procedures used were as detailed in:

- 1. **IEC 62209-1:2016**: Procedure to determine the specific absorption rate (SAR) for hand-held devices used in close proximity to the ear (frequency range of 300 MHz to 3 GHz)
- 2. **IEC 62209-2:2010:** Procedure to determine the specific absorption rate (SAR) for wireless communication devices used in close proximity to the human body (frequency range of 30 MHz to 6 GHz)
- 3. **IEEE 1528: 2013:** IEEE Recommended Practice for Determining the Peak Spatial-Average Specific Absorption Rate (SAR) in the Human Head from Wireless Communication Devices: Measurement Techniques
- 4. FCC KDB Publication Number: "KDB865664 D01 SAR Measurement 100 MHz to 6 GHz"
- 5. DASY5/6 System Handbook
- 6. Dipole Calibration Procedure V1.2: Calibration performed as per internal procedure

The measuring equipment used to perform the calibration, documented in this certificate has been calibrated in accordance with the manufacturers' recommendations, and is traceable to recognized national standards.

UL No.	Instrument	Manufacturer	Туре No.	Serial No.	Date Last Calibrated	Cal. Interval (Months)
PRE0135115	Data Acquisition Electronics	SPEAG	DAE4	1438	14 Apr 2020	12
PRE0178314	Probe	SPEAG	EX3DV4	7496	24 Mar 2020	12
PRE0134198	Dipole	SPEAG	D1900V2	537	12 Feb 2020	12
PRE0151451	Power Monitoring Kit	Art-Fi	ART 100850-01	0001	Cal as part of System	-
PRE0151441	Power Sensor	Rhode & Schwarz	NRP8S	102481	27 Mar 2020	12
PRE0151154	Vector Network Analyser	Rhode & Schwarz	ZNB 8	100151	15 Jun 2020	12
PRE0158684	Calibration Kit	Rhode & Schwarz	ZV-Z135	102144	27 May 2020	12
PRE0178154	Signal Generator	Rhode & Schwarz	SMB100A	175325	10 Jun 2020	12

UKAS Accredited Calibration Laboratory No. 5772

Page 3 of 10

SAR System Specification

Robot System Positioner:	Stäubli Unimation Corp. Robot Model: TX60L
Robot Serial Number:	F17/5ENYG1/A/01
DASY Version:	cDASY6.14.0.959
Phantom:	Flat section of SAM Twin Phantom
Distance Dipole Centre:	10 mm (with spacer)
Frequency:	1900 MHz

Dielectric Property Measurements – Head Simulating Liquid (HSL)

Simulant Liquid	Frequency	Room	Temp	Liqui	d Temp	Parameters	Target	Measured	Uncertainty
	(MHz)	Start	End	Start	End	i arameters	Value	Value	(%)
Head	1900	20.1 °C	20.3 °C	20.0 °C	20.0 °C	٤r	40.00	39.61	± 5%
пеац	1900	20.1 C	20.3 C	20.0 C	20.0 C	σ	1.40	1.43	± 5%

SAR Results – Head Simulating Liquid (HSL)

Simulant Liquid	SAR Measured	250 mW input Power	Normalised to 1.00 W	Uncertainty (%)
Head	SAR averaged over 1g	10.00 W/Kg	39.81 W/Kg	± 17.57%
neau	SAR averaged over 10g	5.20 W/Kg	20.70 W/Kg	± 17.32%

Antenna Parameters – Head Simulating Liquid (HSL)

Simulant Liquid	Parameter	Measured Level	Uncertainty (%)
Head	Impedance	49.832 Ω - 3.79j Ω	± 0.28 Ω ± 0.044 jΩ
пеао	Return Loss	28.42	± 2.03 dB

UKAS Accredited Calibration Laboratory No. 5772

Page 4 of 10

Dielectric Property Measurements – Body Simulating Liquid (MSL)

Simulant Liquid	Frequency	Room	Room Temp		d Temp Parameters	Parameters	Target	Measured	Uncertainty
	(MHz)	Start	End	Start	End	i alameters	Value	Value	(%)
Body	1900	20.1 °C	20.3 ℃	20.1 °C	20.2 °C	٤r	53.30	54.78	± 5%
Бойу	1900	20.1 C	20.3 C	20.1 C	20.2 L	σ	1.52	1.59	± 5%

SAR Results – Body Simulating Liquid (MSL)

Simulant Liquid	SAR Measured	250 mW input Power	Normalised to 1.00 W	Uncertainty (%)
Body	SAR averaged over 1g	10.40 W/Kg	41.40 W/Kg	± 18.06%
Бойу	SAR averaged over 10g	5.48 W/Kg	21.82 W/Kg	± 17.44%

Antenna Parameters – Body Simulating Liquid (MSL)

Simulant Liquid	Parameter	Measured Level	Uncertainty (%)
Body	Impedance	53.77 Ω - 6.42j Ω	± 0.28 Ω ± 0.044 jΩ
Воцу	Return Loss	22.90	± 2.03 dB

UKAS Accredited Calibration Laboratory No. 5772

CERTIFICATE NUMBER : 13252590JD01D

Page 5 of 10

DASY Validation Scan for Head Stimulating Liquid (HSL)

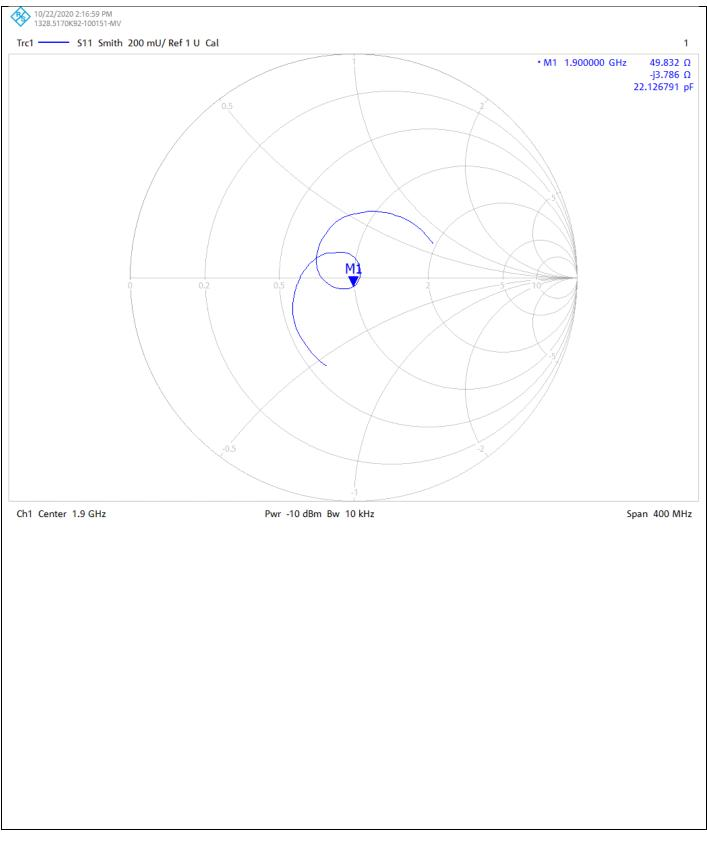
DUT: D1900V2; Type: Dipole; Serial: SN5d173; Interpolated SAR [dB(19.5W/kg)] -20 Communication System: CW UID: 0; Frequency: 1900.0 MHz; Duty Cycle: 1; Medium: HSL; Site65 21Oct2020 085903 Head - 900 1900 2300 5%; Medium parameters used: f = 1900.0 MHz; σ = 1.43 S/m; ϵ_r = 39.6; ρ = 1000 kg/m3; $\Delta \epsilon_r$ = -0.97 %; $\Delta \sigma$ = 2.14 %; No correction Phantom section: Flat; **DASY 6 Configuration:** - Laboratory Name: Site65; - Probe: EX3DV4 - SN7496; ConvF(8.53, 8.53, 8.53); Calibrated: 24 Mar 2020 - Sensor-Surface: 1.4 mm; VMS + 6p - Electronics: DAE4 - SN1438; Calibrated: 14 Apr 2020 - Phantom: Twin-SAM V8.0 (30deg probe tilt); Serial: 1945 - Measurement SW: cDASY6.14.0.959 Area Scan (60x90): Interpolated grid: dx=15 mm, dy=15 mm **Zoom Scan1(30x30x30):**Measurement grid: dx=6 mm, dy=6 mm, dz=1.5 mm; Grading Ratio: 1.5; Reference Value = 12.900 V/m; Power Drift = -0.09 dB Minimum horizontal 3dB distance: 9.6 mm: Vertical M2/M1 Ratio: 81.2 %; SAR(1 g) = 10.000 W/kg; SAR(10 g) = 5.200 W/kg

CERTIFICATE NUMBER : 13252590JD01D

UKAS Accredited Calibration Laboratory No. 5772

Page 6 of 10

Impedance Measurement Plot for Head Stimulating Liquid (HSL)

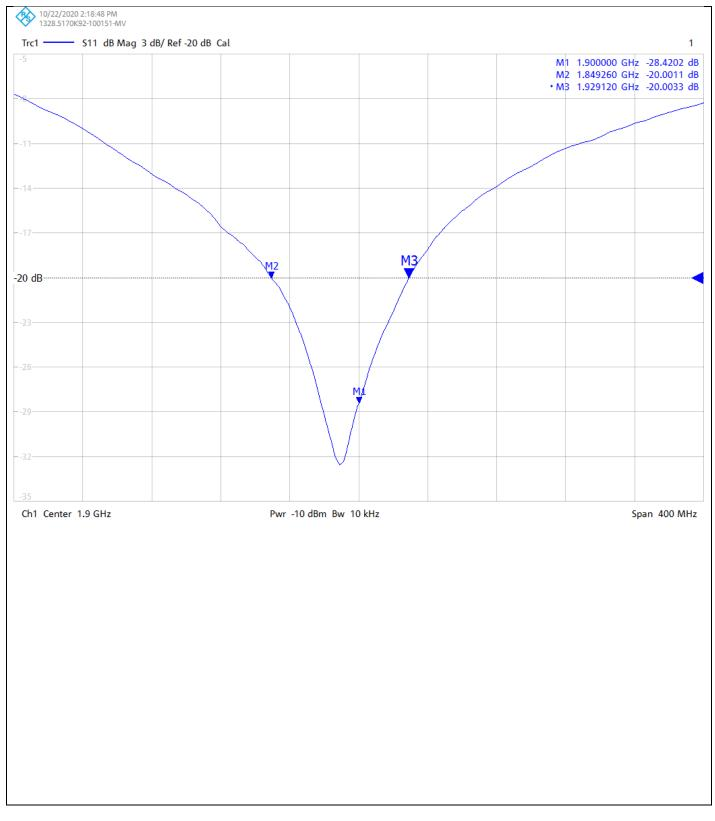


CERTIFICATE NUMBER : 13252590JD01D

UKAS Accredited Calibration Laboratory No. 5772

Page 7 of 10

Return Loss Measurement Plot for Head Stimulating Liquid (HSL)



UKAS Accredited Calibration Laboratory No. 5772

CERTIFICATE NUMBER : 13252590JD01D

Page 8 of 10

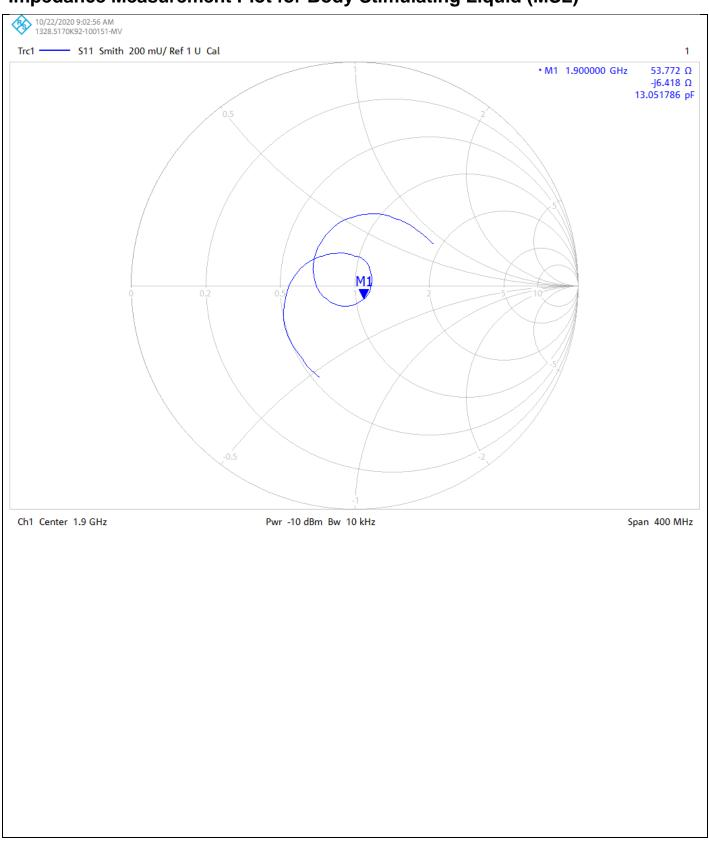
DASY Validation Scan for Body Stimulating Liquid (MSL)

DUT: D1900V2; Type: Dipole; Serial: SN5d173; Interpolated SAR [dB(18.8W/kg)] -20 Communication System: CW UID: 0; Frequency: 1900.0 MHz; Duty Cycle: 1; Medium: MSL; Site65 21Oct2020 162814 Body - 1900 5%; Medium parameters used: f = 1900.0 MHz; σ = 1.59 S/m; ε_r = 54.8; ρ = 1000 kg/m3; Δε_r = 2.77 %; Δσ = 4.38 %; No correction Phantom section: Flat; **DASY 6 Configuration:** - Laboratory Name: Site65; - Probe: EX3DV4 - SN7496; ConvF(8.03, 8.03, 8.03); Calibrated: 24 Mar 2020 - Sensor-Surface: 1.4 mm; VMS + 6p - Electronics: DAE4 - SN1438; Calibrated: 14 Apr 2020 - Phantom: Twin-SAM V5.0 (30deg probe tilt); Serial: 1818 - Measurement SW: cDASY6.14.0.959 Area Scan (60x90): Interpolated grid: dx=15 mm, dv=15 mm **Zoom Scan1(30x30x30):**Measurement grid: dx=6 mm, dy=6 mm, dz=1.5 mm; Grading Ratio: 1.5; Reference Value = 13.030 V/m; Power Drift = 0.00 dB Minimum horizontal 3dB distance: 9.6 mm; Vertical M2/M1 Ratio: 84.7 %; SAR(1 g) = 10.400 W/kg; SAR(10 g) = 5.480 W/kg

Page 9 of 10

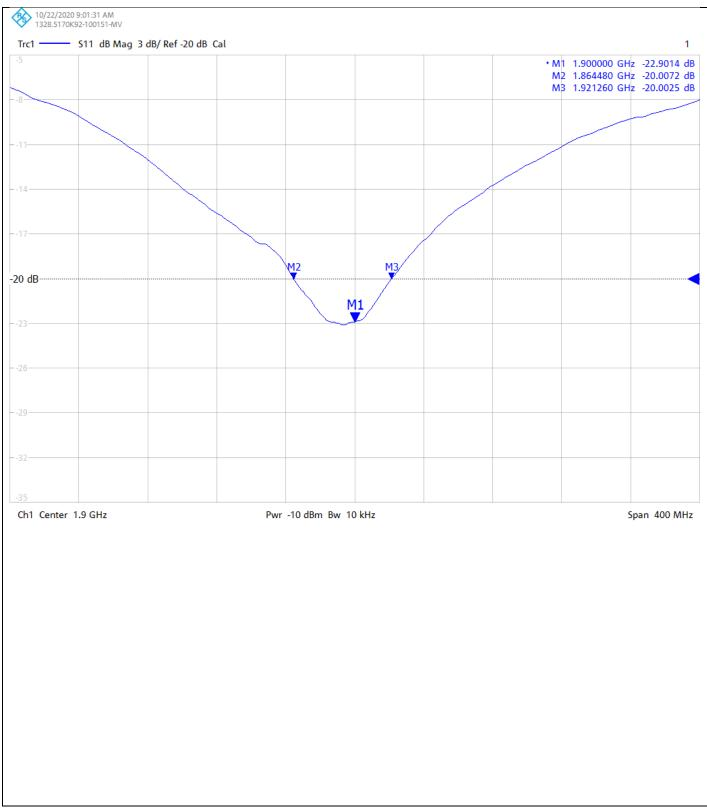
UKAS Accredited Calibration Laboratory No. 5772

Impedance Measurement Plot for Body Stimulating Liquid (MSL)



Page 10 of 10

Return Loss Measurement Plot for Body Stimulating Liquid (MSL)







UL INTERNATIONAL (UK) LTD Tel: +44 (0) 1256312000

Certificate Number: 13252590JD01D

Instrument ID: 5d163

Calibration Date: 22/Oct/2020

Calibration Due Date:



UL INTERNATIONAL (UK) LTD Tel: +44 (0) 1256312000

Certificate Number: 13252590JD01D

Instrument ID: 5d163

Calibration Date: 22/Oct/2020

Calibration Due Date:

CERTIFICATE OF CALIBRATION ISSUED BY UL INTERNATIONAL (UK) LTD DATE OF ISSUE: 13/April/2021 CERTIFICATE NUMBER : 13697411JD01D 5772 **UL INTERNATIONAL (UK) LTD** Page 1 of 6 **UNIT 1-3 HORIZON** KINGSLAND PARK, WADE ROAD **APPROVED SIGNATORY** BASINGSTOKE, HAMPSHIRE RG24 8AH, UK TEL: +44 (0) 1256 312100 FAX: +44 (0) 1256 312001 ****************************** Email: LST.UK.Calibration@ul.com Harmohan Sahota Customer : **UL VS Inc** 47173 Benicia Street Fremont, CA 94538, USA **Equipment Details:** Description: Dipole Validation Kit Date of Receipt: 12/April/2021 Manufacturer: Speag Type/Model Number: D2300V2 Serial Number: 1002 Calibration Date: 13/April/2021

Calibrated By:

Signature:

Laboratory Technician

Ravish Foolchund

All Calibration have been conducted in the closed laboratory facility: Lab Temperature (22±3) °C and humidity < 70%

.

This certificate is issued in accordance with the laboratory accreditation requirements of the United Kingdom Accreditation Service. It provides traceability of measurement to the SI system of units and/or to units of measurement realised at the National Physical Laboratory or other recognised national metrology institutes. This certificate may not be reproduced other than in full, except with the prior written approval of the issuing laboratory.

Use of the UKAS mark demonstrates that compliance with the requirements of BS/EN/ISO/IEC 17025:2017 has been independently assessed.

CERTIFICATE NUMBER : 13697411JD01D

UKAS Accredited Calibration Laboratory No. 5772

Page 2 of 6

The calibration methods and procedures used were as detailed in:

- 1. IEC 62209-1:2016: Procedure to determine the specific absorption rate (SAR) for hand-held devices used in close proximity to the ear (frequency range of 300 MHz to 3 GHz)
- 2. **IEC 62209-2:2010:** Procedure to determine the specific absorption rate (SAR) for wireless communication devices used in close proximity to the human body (frequency range of 30 MHz to 6 GHz)
- 3. **IEEE 1528: 2013:** IEEE Recommended Practice for Determining the Peak Spatial-Average Specific Absorption Rate (SAR) in the Human Head from Wireless Communication Devices: Measurement Techniques
- 4. FCC KDB Publication Number: "KDB865664 D01 SAR Measurement 100 MHz to 6 GHz"
- 5. DASY 6 System Handbook
- 6. Dipole Calibration Procedure V1.2: Calibration performed as per internal procedure

The measuring equipment used to perform the calibration, documented in this certificate has been calibrated in accordance with the manufacturers' recommendations, and is traceable to recognized national standards.

UL No.	Instrument	Manufacturer	Туре No.	Serial No.	Date Last Calibrated	Cal. Interval (Months)
PRE0134060	Data Acquisition Electronics	SPEAG	DAE4	432	09 Oct 2020	12
PRE0134817	Probe	SPEAG	SPEAG ES3DV3 3335 14 Jan 2021		14 Jan 2021	12
PRE0135602	Dipole Antenna	SPEAG	D2300V3	1057	07 Oct 2020	12
PRE0151451	Power Monitoring Kit	Art-Fi	ART 100850-01	0001	Cal as part of System	
PRE0151441	Power Sensor	Rohde & Schwarz	NRP8S	102481	17 Apr 2020	12
PRE0151154	Vector Network Analyser	Rohde & Schwarz	ZND	100151	15 Jun 2020	12
PRE0158684	Calibration Kit	Rhode & Schwarz	ZV-Z135	102144	27 May 2020	12
PRE0178154	Signal Generator	Rohde & Schwarz	SMB 100A	175325	10 Jun 2020	12

CERTIFICATE NUMBER : 13697411JD01D

UKAS Accredited Calibration Laboratory No. 5772

Page 3 of 6

SAR System Specification

Robot System Positioner: Stäubli Unimation Corp. Robot Model: TX60L					
Robot Serial Number:	F13/5SC6F1/A/01				
DASY Version:	cDASY6.14.0.959				
Phantom:	Flat section of SAM Twin Phantom				
Distance Dipole Centre:	10mm (with spacer)				
Frequency:	2300 MHz				

Dielectric Property Measurements – Head Simulating Liquid (HSL)

Simulant Liquid	Frequency	Room	Temp	Liquid Temp		Liquid Temp		Liquid Temp		emp Liquid Temp		mp Liquid Temp		Decemptors	Target	Measured	Uncertainty
onnulant Elquid	(MHz)	Start	End	Start	End	Parameters	Value	Value	(%)								
Head	2300	20.0 °C	19.8 ℃	19.8°C	19.8°C	٤r	39.47	39.00	± 5%								
L	2000	20.0 0	10.0 C	13.0 C	19.0 C	σ	1.67	1.70	± 5%								

SAR Results – Head Simulating Liquid (HSL)

Simulant Liquid	SAR Measured	250 mW input Power	Normalised to 1.00 W	Uncertainty (%)
Head	SAR averaged over 1g	12.20 W/Kg	48.57 W/Kg	+16.80% / -16.43%
Ticau	SAR averaged over 10g	5.89 W/Kg	23.45 W/Kg	+16.72% / -16.42%

Antenna Parameters – Head Simulating Liquid (HSL)

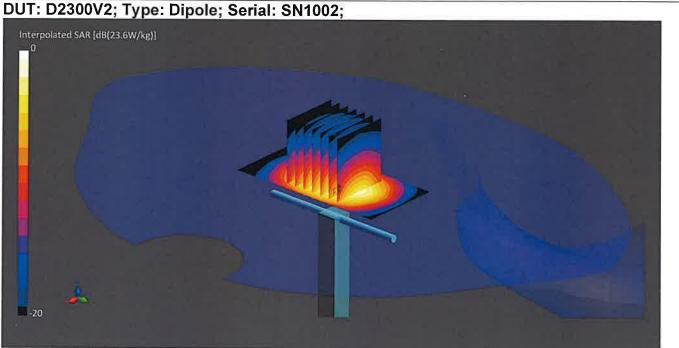
Simulant Liquid	Parameter	Measured Level	Uncertainty (%)
Head	Impedance	50.73 Ω - 2.07 jΩ	± 0.28 Ω ± 0.044 jΩ
Ticad	Return Loss	-33.22 dB	± 3.34 dB

CERTIFICATE NUMBER : 13697411JD01D

UKAS Accredited Calibration Laboratory No. 5772

Page 4 of 6

DASY Validation Scan for Head Stimulating Liquid (HSL)



Communication System: CW UID: 0; Frequency: 2300.0 MHz; Duty Cycle: 1; Medium: HSL; Site65_12Apr2021_115940_Head - 1750 1800 1900 2300 2450 2600 5%; Medium parameters used: f = 2300.0 MHz; σ = 1.7 S/m; ϵ_r = 39; ρ = 1000 kg/m3; $\Delta \epsilon_r$ = -1.19 %; $\Delta \sigma$ = 2.28 %; No correction

Phantom section: Flat;

DASY 6 Configuration:

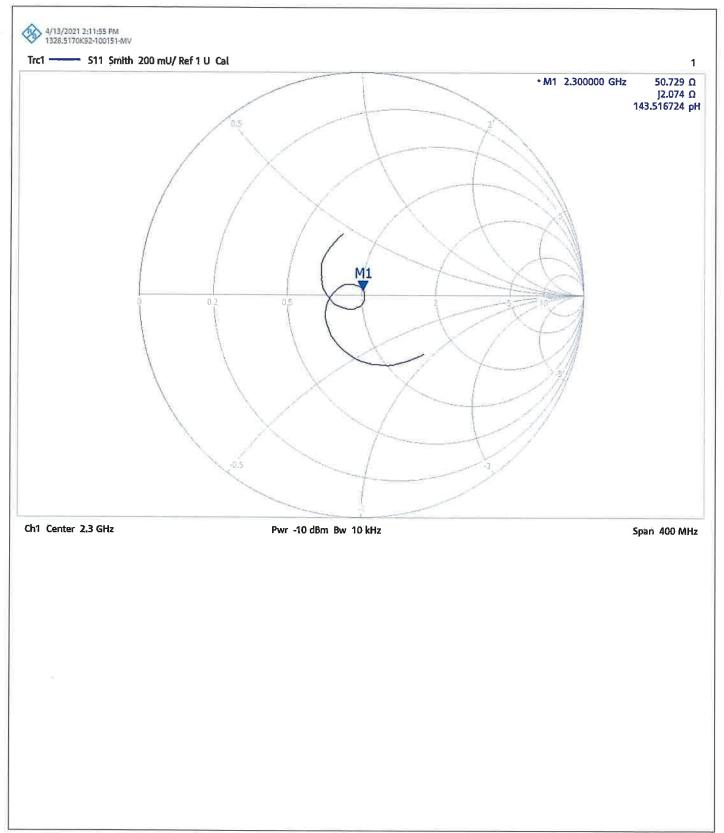
- Laboratory Name: Site65;
- Probe: ES3DV3 SN3335; ConvF(4.76, 4.76, 4.76); Calibrated: 14 Jan 2021
- Sensor-Surface: 3 mm; VMS + 6p
- Electronics: DAE4 SN432; Calibrated: 09 Oct 2020
- Phantom: Twin-SAM V8.0 (30deg probe tilt); Serial: 1945
- Measurement SW: cDASY6.14.0.959

Area Scan (40x80):Interpolated grid: dx=10 mm, dy=10 mm Zoom Scan1(30x30x30):Measurement grid: dx=5 mm, dy=5 mm, dz=1.5 mm; Grading Ratio: 1.5; Reference Value = 15.750 V/m; Power Drift = 0.01 dB Minimum horizontal 3dB distance: 9.1 mm; Vertical M2/M1 Ratio: 82.6 %; SAR(1 g) = 12.200 W/kg; SAR(10 g) = 5.890 W/kg

CERTIFICATE NUMBER : 13697411JD01D

UKAS Accredited Calibration Laboratory No. 5772

Impedance Measurement Plot for Head Stimulating Liquid (HSL)

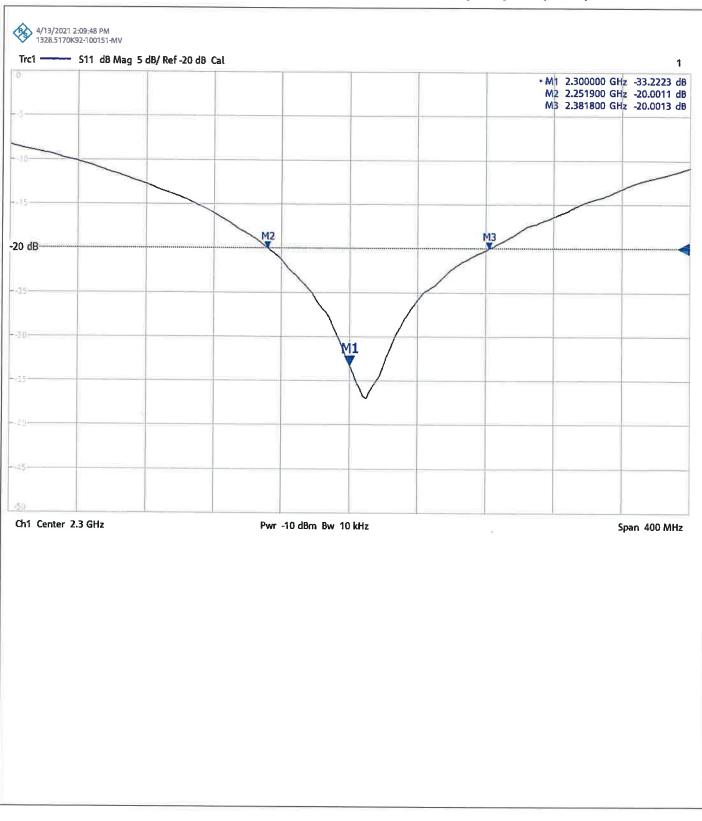


CERTIFICATE NUMBER : 13697411JD01D

Page 6 of 6

UKAS Accredited Calibration Laboratory No. 5772

Return Loss Measurement Plot for Head Stimulating Liquid (HSL)









UL INTERNATIONAL (UK) LTD Tel: +44 (0) 1256312000

Certificate Number: 13697411JD01D

Instrument ID: 1002

Calibration Date: 13/April/2021

Calibration Due Date:

CERTIFICATE OF CALIBRATION

ISSUED BY UL INTERNATIONAL (UK) LTD

DATE OF ISSUE: 29/Oct/2020

CERTIFICATE NUMBER : 13252592JD01D

UL INTERNATIONAL (UK) LTD UNIT 1-3 HORIZON KINGSLAND PARK, WADE ROAD BASINGSTOKE, HAMPSHIRE RG24 8AH, UK TEL: +44 (0) 1256 312000 FAX: +44 (0) 1256 312001 Email: LST.UK.Calibration@ul.com





Page 1 of 10

APPROVED SIGNATORY

Harmohan Sahota

Customer :

UL VS Inc 47173 Benicia Street Fremont, CA 94538, USA

Equipment Details:

Description:	Dipole Validation Kit	Date of Receipt:	15/Oct/2020
Manufacturer:	Speag		
Type/Model Number:	D2300V2		
Serial Number:	1058		
Calibration Date:	27/Oct/2020		
Calibrated By:	Ravish Foolchund Laboratory Technician		
Signature:	flulu		
	\mathcal{O}		

All Calibration have been conducted in the closed laboratory facility: Lab Temperature (22±3) ⁰C and humidity < 70%

This certificate is issued in accordance with the laboratory accreditation requirements of the United Kingdom Accreditation Service. It provides traceability of measurement to the SI system of units and/or to units of measurement realised at the National Physical Laboratory or other recognised national metrology institutes. This certificate may not be reproduced other than in full, except with the prior written approval of the issuing laboratory.

Use of the UKAS mark demonstrates that compliance with the requirements of BS/EN/ISO/IEC 17025:2017 has been independently assessed.

UKAS Accredited Calibration Laboratory No. 5772

The calibration methods and procedures used were as detailed in:

- 1. **IEC 62209-1:2016**: Procedure to determine the specific absorption rate (SAR) for hand-held devices used in close proximity to the ear (frequency range of 300 MHz to 3 GHz)
- 2. **IEC 62209-2:2010:** Procedure to determine the specific absorption rate (SAR) for wireless communication devices used in close proximity to the human body (frequency range of 30 MHz to 6 GHz)
- 3. **IEEE 1528: 2013:** IEEE Recommended Practice for Determining the Peak Spatial-Average Specific Absorption Rate (SAR) in the Human Head from Wireless Communication Devices: Measurement Techniques
- 4. FCC KDB Publication Number: "KDB865664 D01 SAR Measurement 100 MHz to 6 GHz"
- 5. DASY5/6 System Handbook
- 6. Dipole Calibration Procedure V1.2: Calibration performed as per internal procedure

The measuring equipment used to perform the calibration, documented in this certificate has been calibrated in accordance with the manufacturers' recommendations, and is traceable to recognized national standards.

UL No.	Instrument	Manufacturer	Туре No.	Serial No.	Date Last Calibrated	Cal. Interval (Months)
PRE0135115	Data Acquisition Electronics	SPEAG	DAE4	1438	14 Apr 2020	12
PRE0178314	Probe	SPEAG	EX3DV4	7496	24 Mar 2020	12
PRE0134944	Dipole	SPEAG	D2300V2	1036	14 Feb 2020	12
PRE0151451	Power Monitoring Kit	Art-Fi	ART 100850-01	0001	Cal as part of System	-
PRE0151441	Power Sensor	Rhode & Schwarz	NRP8S	102481	27 Mar 2020	12
PRE0151154	Vector Network Analyser	Rhode & Schwarz	ZNB 8	100151	15 Jun 2020	12
PRE0158684	Calibration Kit	Rhode & Schwarz	ZV-Z135	102144	27 May 2020	12
PRE0178154	Signal Generator	Rhode & Schwarz	SMB100A	175325	10 Jun 2020	12

UKAS Accredited Calibration Laboratory No. 5772

Page 3 of 10

SAR System Specification

Robot System Positioner: Stäubli Unimation Corp. Robot Model: TX60L			
Robot Serial Number:	F17/5ENYG1/A/01		
DASY Version:	cDASY6.14.0.959		
Phantom:	Flat section of SAM Twin Phantom		
Distance Dipole Centre:	10mm (with spacer)		
Frequency:	2300 MHz		

Dielectric Property Measurements – Head Simulating Liquid (HSL)

Simulant Liquid	Frequency	Room	Temp	Liqui	d Temp	Parameters	Target	Measured	Uncertainty
	(MHz)	Start	End	Start	End	i arameters	Value	Value	(%)
Head	2200	20.1 °C	20.6 °C	20°C	20.9°C	٤r	39.50	39.04	± 5%
Head	2300	20.1 C	20.0 C	200	20.9 C	σ	1.67	1.69	± 5%

SAR Results – Head Simulating Liquid (HSL)

Simulant Liquid	SAR Measured	250 mW input Power	Normalised to 1.00 W	Uncertainty (%)
Head	SAR averaged over 1g	11.80 W/Kg	46.98 W/Kg	± 17.57%
neau	SAR averaged over 10g	5.69 W/Kg	22.65 W/Kg	± 17.32%

Antenna Parameters – Head Simulating Liquid (HSL)

Simulant Liquid	Parameter	Measured Level	Uncertainty (%)
Llaad	Impedance	51.27 Ω + 3.05j Ω	± 0.28 Ω ± 0.044 jΩ
Head	Return Loss	29.73	± 2.03 dB

UKAS Accredited Calibration Laboratory No. 5772

Page 4 of 10

Dielectric Property Measurements – Body Simulating Liquid (MSL)

Simulant Liquid	Frequency	Room	Temp	Liquid Temp		Parameters	Target	Measured	Uncertainty
	(MHz)	Start	End	Start	End	T arameters	Value	Value	(%)
Dedu	2200	2300 18.1°C	18.1°C 18.5°C 1	10 100	18.1°C 18.9°C	٤r	52.90	53.23	± 5%
Body	2300	10.1 C	10.5 C	10.1 C	10.9 C	σ	1.81	1.84	± 5%

SAR Results – Body Simulating Liquid (MSL)

Simulant Liquid	SAR Measured	250 mW input Power	Normalised to 1.00 W	Uncertainty (%)
Body	SAR averaged over 1g	11.60 W/Kg	46.18 W/Kg	± 18.06%
	SAR averaged over 10g	5.56 W/Kg	22.13 W/Kg	± 17.44%

Antenna Parameters – Body Simulating Liquid (MSL)

Simulant Liquid	Parameter	Measured Level	Uncertainty (%)
Body	Impedance	54.92 Ω + 5.39j Ω	± 0.28 Ω ± 0.044 jΩ
	Return Loss	23.14	± 2.03 dB

UKAS Accredited Calibration Laboratory No. 5772

CERTIFICATE NUMBER : 13252592JD01D

Page 5 of 10

DASY Validation Scan for Head Stimulating Liquid (HSL)

DUT: D2300V2; Type: Dipole; Serial: SN1058;

Communication System: CW UID: 0; Frequency: 2300.0 MHz; Duty Cycle: 1;

Medium: HSL; Site65_21Oct2020_085903_Head - 900 1900 2300 5%; Medium parameters used: f = 2300.0 MHz; σ = 1.69 S/m; ϵ_r = 39; ρ = 1000 kg/m3; $\Delta \epsilon_r$ = -1.08 %; $\Delta \sigma$ = 1.46 %; No correction

Phantom section: Flat;

DASY 6 Configuration:

- Laboratory Name: Site65;
- Probe: EX3DV4 SN7496; ConvF(8.19, 8.19, 8.19); Calibrated: 24 Mar 2020
- Sensor-Surface: 1.4 mm; VMS + 6p
- Electronics: DAE4 SN1438; Calibrated: 14 Apr 2020
- Phantom: Twin-SAM V8.0 (30deg probe tilt); Serial: 1945
- Measurement SW: cDASY6.14.0.959

Area Scan (40x80):Interpolated grid: dx=10 mm, dy=10 mm

Zoom Scan1(30x30x30): Measurement grid: dx=5 mm, dy=5 mm, dz=1.5 mm; Grading Ratio: 1.5; Reference Value = 15.420 V/m; Power Drift = -0.01 dB Minimum horizontal 3dB distance: 9.0 mm:

Vertical M2/M1 Ratio: 81.6 %;

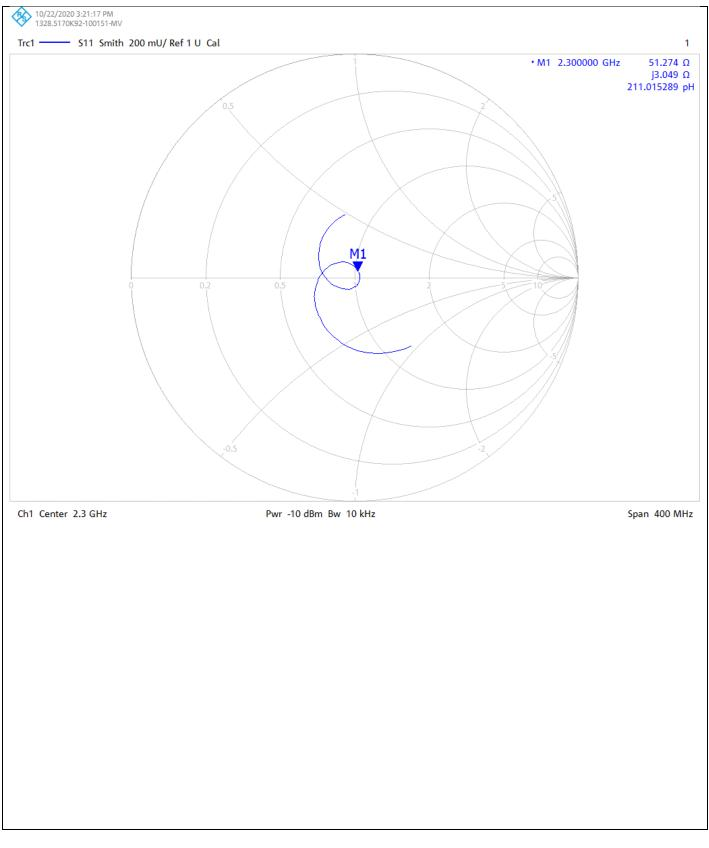
SAR(1 g) = 11.800 W/kg; SAR(10 g) = 5.690 W/kg

CERTIFICATE NUMBER : 13252592JD01D

UKAS Accredited Calibration Laboratory No. 5772

Page 6 of 10

Impedance Measurement Plot for Head Stimulating Liquid (HSL)

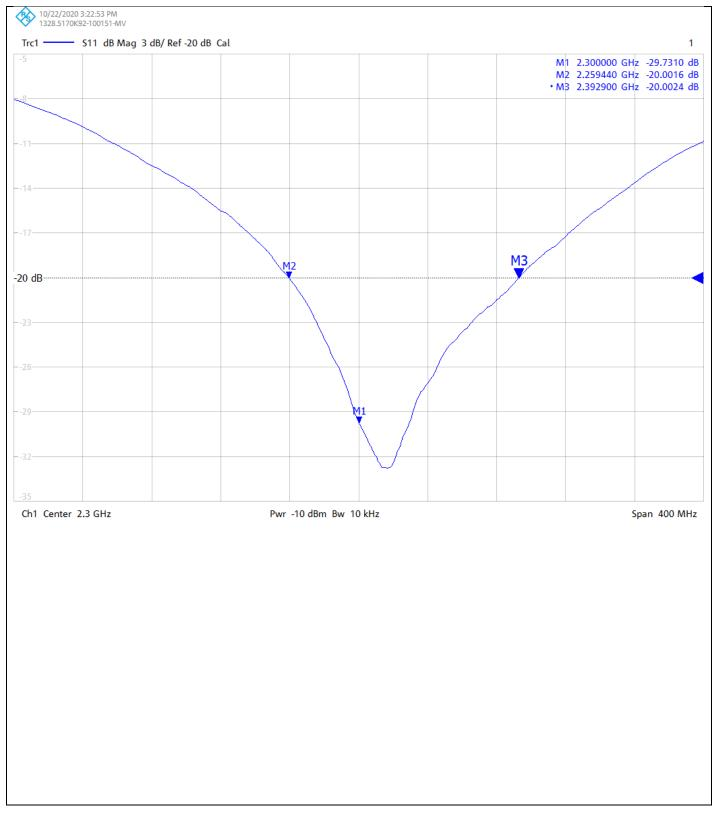


CERTIFICATE NUMBER : 13252592JD01D

UKAS Accredited Calibration Laboratory No. 5772

Page 7 of 10

Return Loss Measurement Plot for Head Stimulating Liquid (HSL)

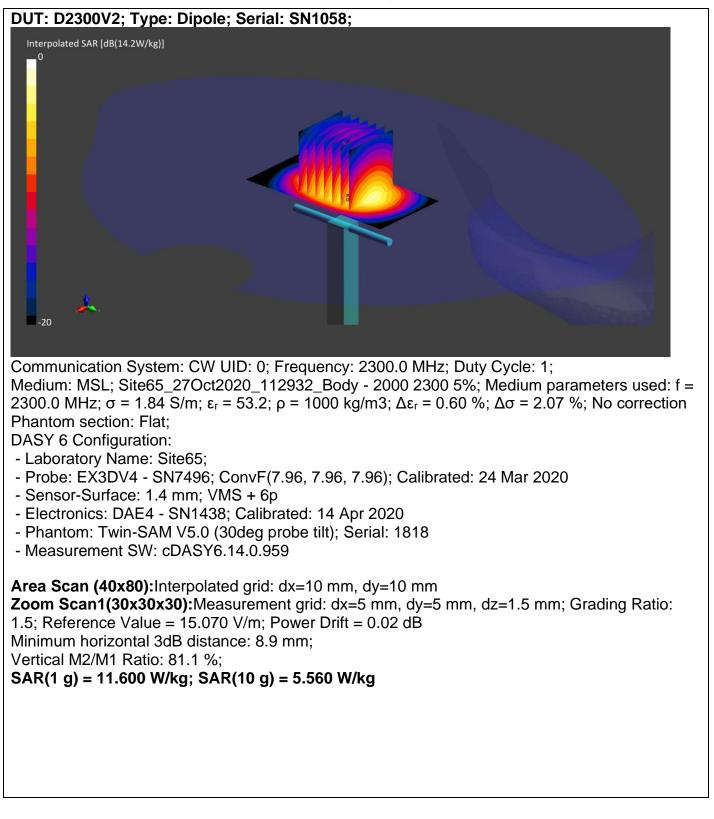


UKAS Accredited Calibration Laboratory No. 5772

CERTIFICATE NUMBER : 13252592JD01D

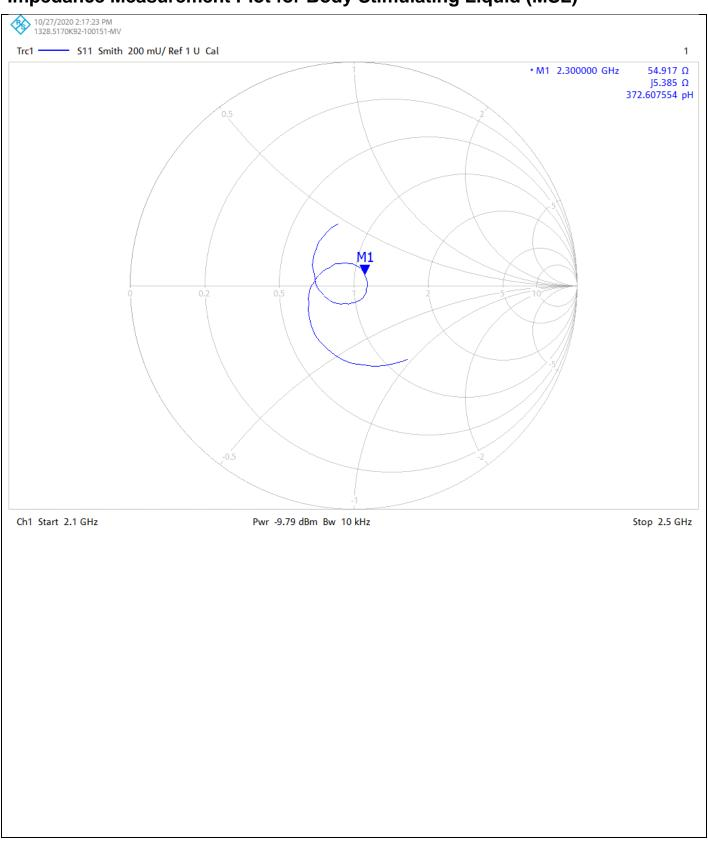
Page 8 of 10

DASY Validation Scan for Body Stimulating Liquid (MSL)



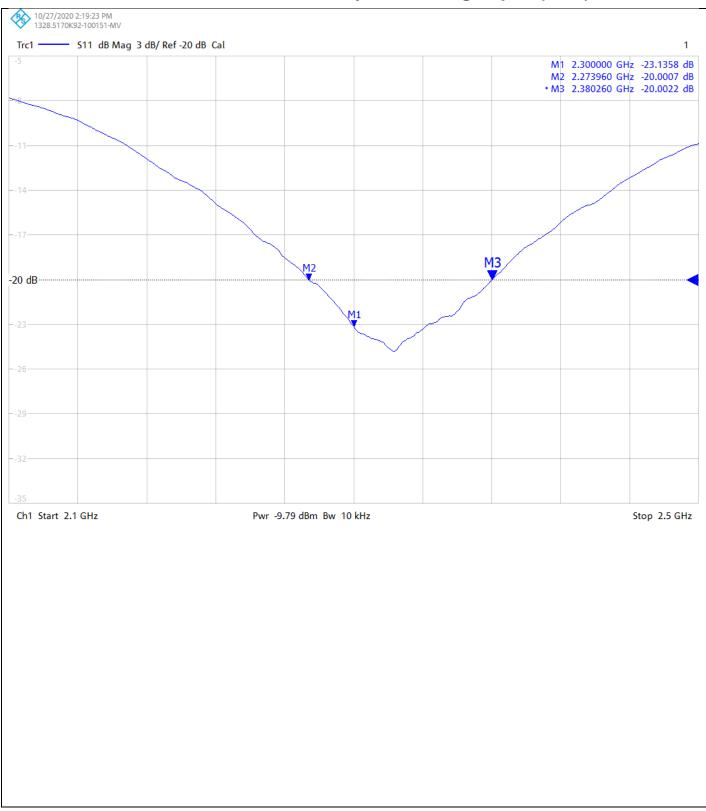
UKAS Accredited Calibration Laboratory No. 5772

Impedance Measurement Plot for Body Stimulating Liquid (MSL)



Page 10 of 10

Return Loss Measurement Plot for Body Stimulating Liquid (MSL)







UL INTERNATIONAL (UK) LTD Tel: +44 (0) 1256312000

Certificate Number: 13252592JD01D

Instrument ID: 1058

Calibration Date: 27/Oct/2020

Calibration Due Date:



UL INTERNATIONAL (UK) LTD Tel: +44 (0) 1256312000

Certificate Number: 13252592JD01D

Instrument ID: 1058

Calibration Date: 27/Oct/2020

Calibration Due Date: