Communication System: UID 0, CW; Frequency: 835 MHz; Duty Cycle: 1:1 Phantom section: RF Section DASY5 Configuration:

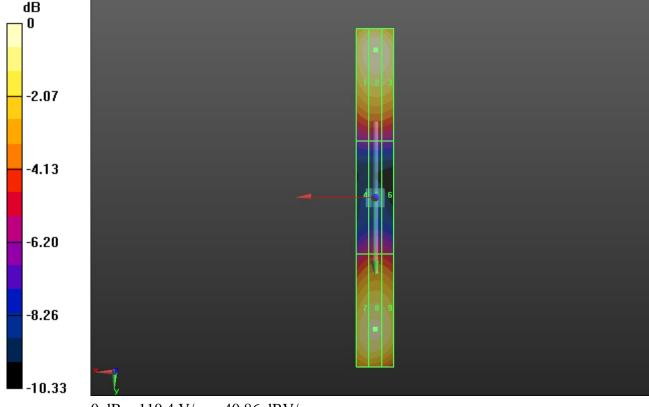
- Probe: ER3DV6 SN2339; ConvF(1, 1, 1); Calibrated: 2/26/2015;
- Sensor-Surface: (Fix Surface)
- Electronics: DAE3 Sn427; Calibrated: 1/14/2015
- Phantom: HAC Test Arch with AMCC; Type: SD HAC P01 BB
- Measurement SW: DASY52, Version 52.8 (7);SEMCAD X Version 14.6.10 (7164)

Dipole E-Field measurement/835 MHz/Hearing Aid Compatibility Test at 15mm distance

(41x361x1): Interpolated grid: dx=0.5000 mm, dy=0.5000 mm Device Reference Point: 0, 0, -6.3 mm Reference Value = 119.0 V/m; Power Drift = -0.06 dB PMR not calibrated. PMF = 1.000 is applied. E-field emissions = 110.4 V/m Near-field category: M4 (AWF 0 dB)

PMF scaled E-field

Grid 1 M4	Grid 2 M4	Grid 3 M4
108.0 V/m	110.4 V/m	108.9 V/m
Grid 4 M4	Grid 5 M4	Grid 6 M4
60.30 V/m	61.60 V/m	61.13 V/m
Grid 7 M4	Grid 8 M4	Grid 9 M4
102.6 V/m	104.1 V/m	102.4 V/m



0 dB = 110.4 V/m = 40.86 dBV/m

Communication System: UID 0, CW (0); Frequency: 1730 MHz; Duty Cycle: 1:1 Phantom section: RF Section DASY5 Configuration:

- Probe: ER3DV6 SN2339; ConvF(1, 1, 1); Calibrated: 2/26/2015;
- Sensor-Surface: (Fix Surface)
- Electronics: DAE3 Sn427; Calibrated: 1/14/2015
- Phantom: HAC Test Arch with AMCC; Type: SD HAC P01 BB
- Measurement SW: DASY52, Version 52.8 (7);SEMCAD X Version 14.6.10 (7164)

Dipole E-Field measurement/1730 MHz/Hearing Aid Compatibility Test at 15mm

distance (41x181x1): Interpolated grid: dx=0.5000 mm, dy=0.5000 mm

Device Reference Point: 0, 0, -6.3 mm

Reference Value = 145.5 V/m; Power Drift = -0.01 dB

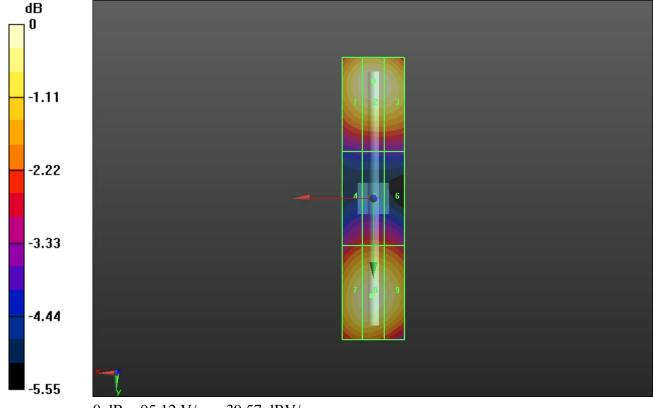
PMR not calibrated. PMF = 1.000 is applied.

E-field emissions = 95.12 V/m

Near-field category: M3 (AWF 0 dB)

PMF scaled E-field

Grid 1 M3		
93.46 V/m	95.12 V/m	93.76 V/m
Grid 4 M3	Grid 5 M3	Grid 6 M3
72.52 V/m	73.75 V/m	72.84 V/m
Grid 7 M3	Grid 8 M3	Grid 9 M3
92.77 V/m	93.95 V/m	91.99 V/m



0 dB = 95.12 V/m = 39.57 dBV/m

Communication System: UID 0, CW; Frequency: 1880 MHz; Duty Cycle: 1:1 Phantom section: RF Section DASY5 Configuration:

- Probe: ER3DV6 SN2339; ConvF(1, 1, 1); Calibrated: 2/26/2015;
- Sensor-Surface: (Fix Surface)
- Electronics: DAE3 Sn427; Calibrated: 1/14/2015
- Phantom: HAC Test Arch with AMCC; Type: SD HAC P01 BB
- Measurement SW: DASY52, Version 52.8 (7);SEMCAD X Version 14.6.10 (7164)

Dipole E-Field measurement/1880 MHz/Hearing Aid Compatibility Test at 15mm

distance (41x181x1): Interpolated grid: dx=0.5000 mm, dy=0.5000 mm

Device Reference Point: 0, 0, -6.3 mm

Reference Value = 132.6 V/m; Power Drift = -0.01 dB

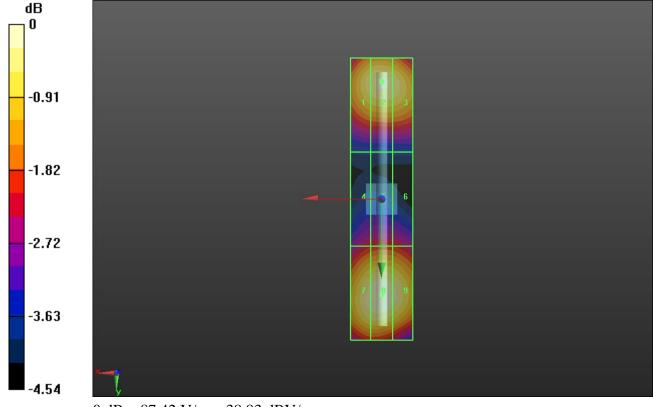
PMR not calibrated. PMF = 1.000 is applied.

E-field emissions = 87.42 V/m

Near-field category: M3 (AWF 0 dB)

PMF scaled E-field

Grid 1 M3	Grid 2 M3	Grid 3 M3
83.60 V/m	84.99 V/m	83.87 V/m
Grid 4 M3	Grid 5 M3	Grid 6 M3
68.32 V/m	69.48 V/m	68.85 V/m
Grid 7 M3	Grid 8 M3	Grid 9 M3
86.15 V/m	87.42 V/m	85.71 V/m



0 dB = 87.42 V/m = 38.83 dBV/m

HAC-RF Emission_Wi-Fi 2.4GHz

Frequency: 2450 MHz; Duty Cycle: 1:1; Room Ambient Temperature: 24.0°C; Liquid Temperature: 23.0°C Medium parameters used: σ = 0 S/m, ϵ_r = 1; ρ = 0 kg/m³ DASY5 Configuration:

- Area Scan Setting: Find Secondary Maximum Within: 2.0 dB and with a peak SAR value greater than 0.0012W/kg
- Electronics: DAE3 Sn427; Calibrated: 1/14/2015
- Probe: ER3DV6 SN2339; ConvF(1, 1, 1); Calibrated: 2/26/2015;
- Sensor-Surface: (Fix Surface)
- Phantom: HAC Test Arch with AMCC; Type: SD HAC P01 BB; Serial: 1155

Dipole E-Field measurement/2450 MHz/Hearing Aid Compatibility Test at 15mm

distance (41x181x1): Interpolated grid: dx=0.5000 mm, dy=0.5000 mm

Device Reference Point: 0, 0, -6.3 mm

Reference Value = 80.56 V/m; Power Drift = -0.13 dB

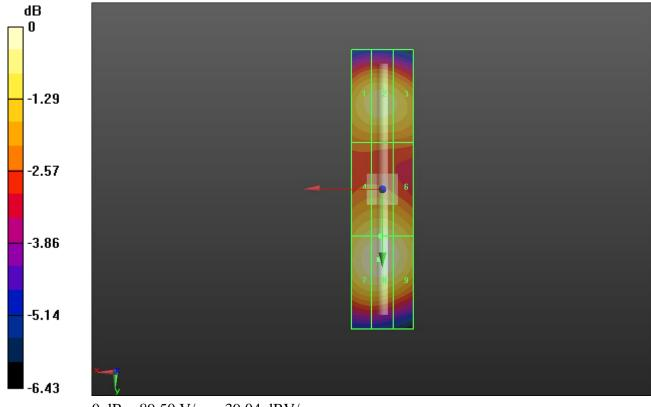
PMR not calibrated. PMF = 1.000 is applied.

E-field emissions = 89.50 V/m

Near-field category: M3 (AWF 0 dB)

PMF scaled E-field

Grid 1 M3	Grid 2 M3	Grid 3 M3
83.43 V/m	84.30 V/m	82.23 V/m
Grid 4 M3	Grid 5 M3	Grid 6 M3
83.64 V/m	84.56 V/m	83.03 V/m
Grid 7 M3	Grid 8 M3	Grid 9 M3
88.76 V/m	89.50 V/m	87.24 V/m



0 dB = 89.50 V/m = 39.04 dBV/m

Communication System: UID 0, CW (0); Frequency: 2600 MHz; Duty Cycle: 1:1 Phantom section: RF Section DASY5 Configuration:

- Probe: ER3DV6 SN2339; ConvF(1, 1, 1); Calibrated: 2/26/2015;
- Sensor-Surface: (Fix Surface)
- Electronics: DAE3 Sn427; Calibrated: 1/14/2015
- Phantom: HAC Test Arch with AMCC; Type: SD HAC P01 BB
- Measurement SW: DASY52, Version 52.8 (7);SEMCAD X Version 14.6.10 (7164)

Dipole E-Field measurement/2600 MHz/Hearing Aid Compatibility Test at 15mm

distance (41x181x1): Interpolated grid: dx=0.5000 mm, dy=0.5000 mm

Device Reference Point: 0, 0, -6.3 mm

Reference Value = 66.95 V/m; Power Drift = 0.02 dB

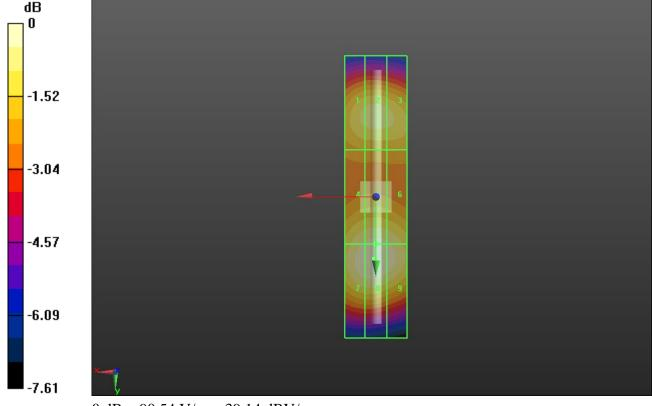
PMR not calibrated. PMF = 1.000 is applied.

E-field emissions = 90.54 V/m

Near-field category: M3 (AWF 0 dB)

PMF scaled E-field

Grid 1 M3		
82.02 V/m	83.19 V/m	82.26 V/m
Grid 4 M3	Grid 5 M3	Grid 6 M3
86.32 V/m	87.69 V/m	86.25 V/m
Grid 7 M3	Grid 8 M3	Grid 9 M3
89.43 V/m	90.54 V/m	88.66 V/m



0 dB = 90.54 V/m = 39.14 dBV/m