
13. SETUP PHOTOS


ANTENNA PORT CONDUCTED RF MEASUREMENT SETUP




RADIATED RF MEASUREMENT SETUP (BELOW 1 GHz)




Page 151 of 158




RADIATED RF MEASUREMENT SETUP (ABOVE 1 GHz)




Page 152 of 158




RADIATED RF MEASUREMENT SETUP FOR PORTABLE CONFIGURATION





Page 153 of 158






Page 154 of 158





Page 155 of 158



POWERLINE CONDUCTED EMISSIONS MEASUREMENT SETUP



Page 156 of 158



DYNAMIC FREQUENCY SELECTION MEASUREMENT SETUP



Page 157 of 158



END OF REPORT

UL VERIFICATION SERVICES INC. 47173 BENICIA STREET, FREMONT, CA 94538, USA TEL: (510) 771-1000 FAX: (510) 661-0888 This report shall not be reproduced except in full, without the written approval of UL Verification Services Inc.

Page 158 of 158