
# 13. SETUP PHOTOS


#### ANTENNA PORT CONDUCTED RF MEASUREMENT SETUP




### RADIATED RF MEASUREMENT SETUP (BELOW 1 GHz)




Page 380 of 387




# RADIATED RF MEASUREMENT SETUP (ABOVE 1 GHz)




Page 381 of 387




#### RADIATED RF MEASUREMENT SETUP FOR PORTABLE CONFIGURATION





Page 382 of 387






Page 383 of 387





Page 384 of 387



# POWERLINE CONDUCTED EMISSIONS MEASUREMENT SETUP



Page 385 of 387



#### **DYNAMIC FREQUENCY SELECTION MEASUREMENT SETUP**



Page 386 of 387



# **END OF REPORT**

UL VERIFICATION SERVICES INC. 47173 BENICIA STREET, FREMONT, CA 94538, USA TEL: (510) 771-1000 FAX: (510) 661-0888 This report shall not be reproduced except in full, without the written approval of UL Verification Services Inc.

Page 387 of 387