## APPENDIX F: DUT ANTENNA DIAGRAM & SAR TEST SETUP PHOTOGRAPHS

FCC ID: BCG-A1859	PCTEST*	SAR EVALUATION REPORT	Approved by: Quality Manager
Test Dates:	DUT Type:		APPENDIX F:
07/17/17	Watch		Page 1 of 5

Note: Exact antenna dimensions and separation distances are shown in the Technical Descriptions Document

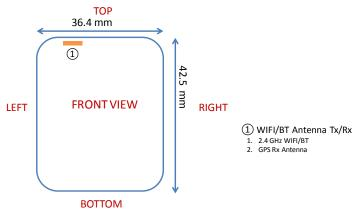


Figure F-1
DUT Antenna Locations

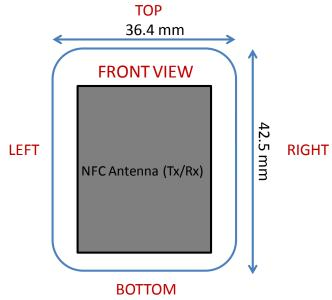




Figure F-2
NFC Antenna Locations

FCC ID: BCG-A1859	PCTEST	SAR EVALUATION REPORT	Approved by: Quality Manager
Test Dates:	DUT Type:		APPENDIX F:
07/17/17	Watch		Page 2 of 5




SAR Test Setup Photo 1: Aluminum front side at 1.0 cm with metal Loop wrist band




SAR Test Setup Photo 2: Aluminum front side at 1.0 cm with metal links wrist band

FCC ID: BCG-A1859	PCTEST	SAR EVALUATION REPORT	Approved by:
			Quality Manager
Test Dates:	DUT Type:		APPENDIX F:
07/17/17	Watch		Page 3 of 5



SAR Test Setup Photo 3: Aluminum front side at 1.0 cm with sport wrist band




SAR Test Setup Photo 4: Aluminum back side at 0.0 cm with metal loop wrist band

FCC ID: BCG-A1859	PCTEST	SAR EVALUATION REPORT	Approved by:
	300000000000000000000000000000000000000		Quality Manager
Test Dates:	DUT Type:		APPENDIX F:
07/17/17	Watch		Page 4 of 5



SAR Test Setup Photo 5: Aluminum back side at 0.0 cm with metal links wrist band



SAR Test Setup Photo 6: Aluminum back side at 0.0 cm with sport wrist band

FCC ID: BCG-A1859	PCTEST SA	SAR EVALUATION REPORT	Approved by:
			Quality Manager
Test Dates:	DUT Type:		APPENDIX F:
07/17/17	Watch		Page 5 of 5