# 16. External Photos

Front View of the DUT

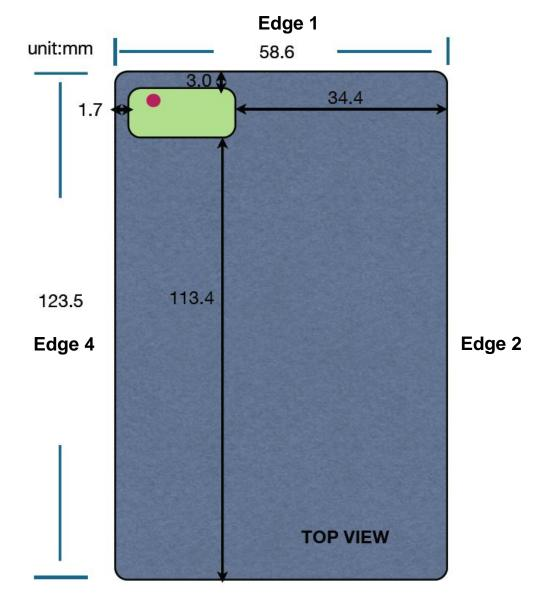


### Rear View of the DUT



Page 44 of 48

## 17. Antenna Locations & Separation Distances



WiFi Feeding

Edge 3


Dual-Band WiFi Antenna (WiFi & BT share same antenna)

## 18. Setup Photos

#### Body-worn - Rear w/ 5 mm Separation




### Body-worn - Front w/ 5 mm Separation




Page 46 of 48

UL CCS 47173 BENICIA STREET, FREMONT, CA 94538, USA This report shall not be reproduced except in full, without the written approval of UL CCS. FORM NO: CCSUP4031G TEL: (510) 771-1000 FAX: (510) 661-0888 This report shall not be reproduced except in full, without the written approval of UL CCS.

#### Body-worn - Front w/ 5 mm Separation (w/ Headset)




Body-worn - Edge 1 w/ 5 mm Separation



Page 47 of 48

#### Body-worn - Edge 4 w/ 5 mm Separation



**END OF REPORT** 

Page 48 of 48