MRG-B1000

## Module No. 5526







# **Using the Watch**

### Charging

### Remove the watch from your wrist and place it in a brightly lit area.

- The watch may become hot when exposed to light for charging. Take care to avoid burn injury.
- · Avoid charging in locations where it is very hot.

#### **Power Saving**

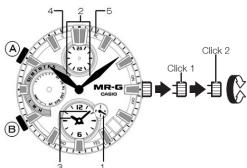
• Leaving the watch in a dark location for about one week will cause all hands to stop at 12 o'clock

## **Battery Alerts**

- Low Battery
   Second hand jumps every two seconds (Low Battery Alert).
- Dead Battery
   All hands stopped at 12 o'clock

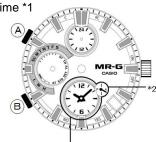
## **Watch Operations**

You can view the current time in your Home City and in one more time zone.



- 1. Dual time 24-hour hand
- 2. Home Time hour and minute hands
- 3. Dual Time hour and minute hands
- 4. Bluetooth Connection
- 5. Bluetooth standby

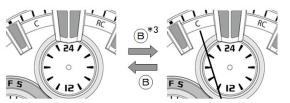
Swapping Home Time and Dual Time \*1



- \*1 Hold down A for at least three seconds to swap your Home Time and Dual Time.
- \*2 Dual time 24-hour hand

Dual Time dial (Current time in another time zone)

#### **Bluetooth Connection**



Connected with a mobile phone

\* Hold down (B) for about 1.5 seconds to connect via Bluetooth.