10. SETUP PHOTOS


ANTENNA PORT CONDUCTED RF MEASUREMENT SETUP




Page 81 of 87

UL Japan, Inc. Head Office EMC Lab.


RADIATED RF MEASUREMENT SETUP






Page 82 of 87


UL Japan, Inc. Head Office EMC Lab.






Page 83 of 87


UL Japan, Inc. Head Office EMC Lab.





Page 84 of 87


UL Japan, Inc. Head Office EMC Lab.




Page 85 of 87

UL Japan, Inc. Head Office EMC Lab.

POWERLINE CONDUCTED EMISSIONS MEASUREMENT SETUP





Page 86 of 87

UL Japan, Inc. Head Office EMC Lab.

END OF REPORT

Page 87 of 87

UL Japan, Inc. Head Office EMC Lab.