



**Figure 9**  
Inside Configuration of the EUT



**Figure 10**  
Inside Configuration of the EUT



**Figure 11**  
Inside Configuration of the EUT




**Figure 12**  
Inside Configuration of the EUT



**Figure 13**  
Inside Configuration of the EUT



**Figure 14**  
Inside Configuration of the EUT



**Figure 15**  
Inside Configuration of the EUT



**Figure 16**  
Inside Configuration of the EUT




**Figure 17**  
Inside Configuration of the EUT



**Figure 18**  
Inside Configuration of the EUT




**Figure 19**  
Inside Configuration of the EUT



**Figure 20**  
Inside Configuration of the EUT



**Figure 21**  
Inside Configuration of the EUT



**Figure 22**  
Inside Configuration of the EUT



**Figure 23**  
Inside Configuration of the EUT



**Figure 24**  
Inside Configuration of the EUT



**Figure 25**  
Inside Configuration of the EUT



**Figure 26**  
Inside Configuration of the EUT



**Figure 27**  
Components Side of the PCB




**Figure 28**  
Components Side of the PCB



**Figure 29**  
Frontside of the Power Board




**Figure 30**  
Backside of the Power Board



**Figure 31**  
Frontside of the Power Board




**Figure 32**  
Backside of the Power Board



**Figure 33**  
Components Side of the PCB




**Figure 34**  
Components Side of the PCB




**Figure 35**  
Components Side of the PCB




**Figure 36**  
Components Side of the PCB



**Figure 37**  
Components Side of the PCB




**Figure 38**  
Components Side of the PCB







**Figure 41**  
Frontside of the PCB



**Figure 42**  
Backside of the PCB




**Figure 43**  
Frontside of the PCB



**Figure 44**  
Backside of the PCB



**Figure 45**  
Components Side of the PCB



**Figure 46**  
Components Side of the PCB



**Figure 47**  
Components Side of the PCB



**Figure 48**  
Components Side of the PCB



**Figure 49**  
Components Side of the PCB



**Figure 50**  
Components Side of the PCB






**Figure 53**  
Frontside of HDD



**Figure 54**  
Backside of HDD



**Figure 55**  
USB Cable



**Figure 56**  
LPT Cable



**Figure 57**  
LAN Cable

