migro

ora Electronics Corporation 0 West Cortland Street cago, IL 60707

'ou Think You Need Service

For technical assistance, please call our A $\,$ utomated Help Desk which can assist you by answ ering the most fr $\,$ equently asked questions about C $\,$ obra pro ducts $\,$.

(773) 889-3087

24 hours a day, 7 days a week.

AConsumerServiceRepresentativ e can be reached thr ough this same number 8:00 am - 8:00 pm, Monday through Friday, CST.

chnicalassistance is also available on-line in the FrequentlyAskedQuestions(F AQ) section at www.cobraelec.comorbye-mailt oproductinfo@cobraelec.com

you think you need service call 1.773.889.3087

our product should require factory service please call Cobra first before sending your it in. This will ensure the fastest turn-around time on your repair."

may be asked to send your unit to the Cobra factory. It will be necessary to furnish the follown order to have the product serviced and returned.

or Warranty Repair include some form of proof-of-purchase, such as a mechanical reproduction r carbon or a sales receipt. If you send the original receipt it cannot be returned. end the entire product.

nclose a description of what is happening with the unit.Include a typed or clearly print name nd address of where the unit is to be returned.

ack unit securely to prevent damage in transit. If possible, use the original packing material.

hip prepaid and insured by way of a traceable carrier such as United Parcel Service (UPS) or First lass Mail to avoid loss in transit to: Cobra Factory Service, Cobra Electronics Corporation,6500 *I.* Cortland St., Chicago, IL 60707.

the unit is in warranty, upon receipt of your unit it will either be repaired or exchanged epending on the model. Please allow approximately 3 to 4 weeks before contacting us for latus. If the unit is out of warranty a letter will automatically be sent informing you of the spair charge or replacement charge. If you have any questions, please call 1.773.889.3087 for sistance.

a Electronics Corp.© 2000 ed in China

No. 480-115-P-001

Operating Instructions for your \$Cobra® MEGTALK™

2 Way Radio

FRS 110







Nothing comes close to a Cobra™

ontrols and Indicators

Microphone/Speaker Jack On/Off Power Button

LCD Display Panel

Light/Max Range Button

Down/Up Volume Control

Speaker

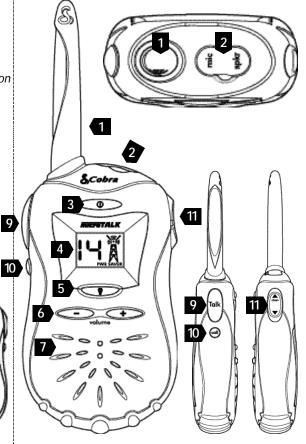
Antenna

Battery Compartment

Talk Button

Call Button

Channel Select Button



Thank you for purchasing the Cobra FRS 110 2-way Radio. Properly used, this Cobra product will give you many years of reliable service.

Customer Support

Should you encounter any problems with the product or not understand its many features, please refer to this owner's manual. If, after referring to the manual, you still need help, call Cobra Customer Service at 773.889.3087.

This device complies with Part 15 of the FCC rules. Operation is subject to the following two conditions:

(1) this device may not cause harmful interference, and (2) this device must accept any interference received, including interference that may cause undesired operation.

Cobra Customer Service

Live operators are available M-F 8:00 am - 8:00 pm CST at: 773.889.3087

Automated Technical Assistance available 24 hours a day, seven days a week.E-mail questions to: productinfo@cobraelec.com

Cobra on the World Wide Web: Frequently Asked Questions (FAQ) can be found on-line at: www.cobraelec.com

migro

Contents

eatures	1
he FRS Story	A1
FCC Warnings	
Included Accessories	
Controls & Indicators	
Our Thanks to You	
Customer Support	A3
Operating your microTALK	
Battery Installation	2
Turning On	3
Illuminating the Display	3
Auto Squelch	4
Maximum Range Extender/Auto Mon	
Select Channel	5
Auto Battery Save	5
Calling Another Party	6
Talking To Another Party	7
Talk Confirmation Tone	8
Listening For Another Party	8
microTALK Range	
Making Life Easier And Safer	10
External Microphone/Speaker Jack	12
requency Ranges	13
Caring for Your microTALK	14
nicroTALK Specifications	16
imited Two Year Warranty	18
Optional Accessories	
Order Form	20
f You Think You Need ServiceBa	ack Cover

Features of This Product

- Two-way static-free radio with up to a 2 mile range
- 14 channels
- SuperFlex™ antenna
- Holster belt clip
- Roger beep confirmation tone
- Backlit LCD
- Speaker/Microphone jacks

Operation Operation

Battery Installation

Note

Batteries not included with microTALK 2-way radio. Always use high quality alkaline batteries.

Note

When batteries are low the indicator will blink.

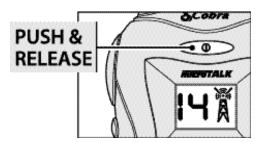
Install Batteries



1 Pull lock tab down to remove battery cover.

2 Insert four "AAA" batteries. Position batteries according to polarity markings.

Turning On Your microTALK



1 Push and release the OPOWER button. An audible "tone" will indicate the unit is on.

Illuminating the Display



 Push and release \tag{\tag{\tag{V}}} LIGHT/MAX RANGE button to illuminate display for ten seconds.

Turning On Your microTALK

Note

Whenever the unit is on you can receive communications.

Illuminating the Display

Auto Squelch

Auto Squelch

Your microTALK is equipped with Auto Squelch, which automatically shuts off weak transmissions and unwanted noise due to terrain conditions or if you have reached your range limit.

Maximum Range Extender

Note

see page 9.

Maximum Range Extender Auto squelch can be temporari

Auto squelch can be temporarily removed to allow all signals to enter (Maximum Range Extender).



Push and release \ LIGHT/MAX RANGE button to allow all signals to enter.

Auto Monitor

To learn more about the range of your microTALK,

Range is dependent on battery condition and geographic territory.

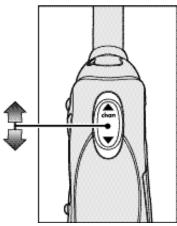
Auto Monitor

When the signal you want to hear is consistently weak, you may place the radio in Maximum Range mode without having to constantly hold the button: Press and hold the Maximum Range Extender button for five seconds. To return to normal operation, momentarily press the Maximum Range Extender button again or change channels.

Select Channel

1 Turn on the microTALK 2-Way Radio.





2 Select any of the 14 channels by moving the channel button up or down.

Auto Battery Save

Your FRS 110 has a unique circuit designed to extend battery life. If there are no transmissions within 10 seconds, the unit will automatically switch to battery save mode and real will be shown in the display.

Auto Battery Save

Note

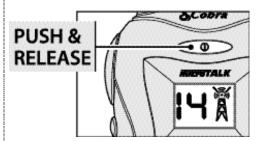
The Auto Battery Save Circuit does not effect the unit's ability to receive incoming transmissions.

4

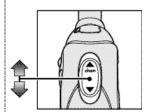
Calling Another Party

Calling Another Party

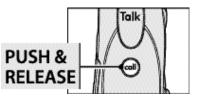
To alert another party that you wish to communicate:



1 Turn on your microTALK 2-way radio. An audible "tone" will indicate the unit is on.



2 Select a channel by pushing the CHANNEL button up or down.

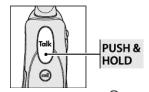


3 Push and release CALL button. The unit you are calling will hear a two second ringing tone.

Note

Your incoming "Call" signal level is dependent on your unit volume setting.

Talking To Another Party



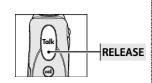
Push and hold Talk TALK button.



3 Hold mic about 2 inches from mouth. Speak in a normal voice.



The TX/RX indicator will be displayed.



4 Release TALK button and listen for response.

Talking To Another Party


Note

While the talk TALK button is depressed you cannot receive incoming calls.

Operation Operation

Roger Beep Confirmation Tone

Roger Beep Confirmation Tone



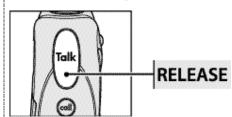
Your listener will hear an audible tone when you release the $\frac{1}{\log n}$ TALK button.

This alerts the other party that you are finished talking and it's OK for them to begin talking.

Listening For Another Party

Listening For Another Party

When finished talking:



Note
While the TALK button is depressed you cannot receive incoming calls.

• Release TALK button to receive incoming transmissions.

Your microTALK is always in listening mode when the [sal) TALK button is not pressed.

2 Adjust volume by *pushing* OWN/UP buttons.

microTALK Range

Your microTALK Radio has a range of up to 2 miles. This effective range can be shortened under some conditions.



 Under flat, open conditions you will experience the microTALK's maximum range.



Note

Note

To act
range



2. Range can be reduced by buildings and foliage in the path of the signal.

 Range will be further reduced by dense foliage and hilly terrain.

microTALK Range

To achieve maximum range the auto squelch can be overridden. Refer to Maximum Range Extender section on page 4.



Making Life Easier and Safer

microTALK 2-Way Radio Can Make Life Easier and Safer

microTALK 2-Way Radio Can Make Life Easier and Safer

As you become familiar with your microTALK Radio you will find many of your own uses for the unit.

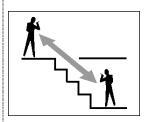
Some suggestions include:



Talking with fellow hikers.



2. Keeping track of the kids in a shopping mall.



3. Communicating between basement and first, second or third floor.



4. Talking to a neighbor or a friend.




5. Checking on traveling companions in another car.



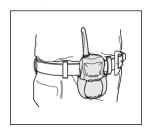
6. Agree on a meeting spot after an event.

Holster/Belt Clip/Desk Stand

Your microTALK Radio comes with a custom molded plastic holster. Its unique dual-function design enables it to act as a handy desktop storage unit, as well as easily attaching to your belt for maximum convenience and portability.



1. Desk Stand



2. Belt Clip

Holster-Belt Clip and Desk Stand Speaker Jack

Speaker Jack

External Microphone/ Speaker Jack

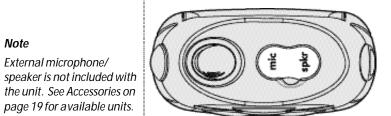
External microphone/

Note

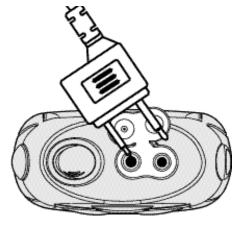
External Microphone/Speaker Jack

Your microTALK 2-Way Radio can be fitted with an external microphone/speaker, (not included) freeing your hands for other tasks.

To attach the external microphone/speaker:



Open Spkr/Mic tab on top of unit.



2 Insert plug into the Spkr/Mic jack.

Caring for Your microTALK Radio

Caring for Your microTALK Radio

The microTALK 2 Way Radio will give you years of service if cared for properly.

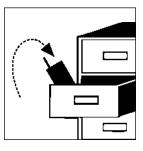
Here are some suggestions:

Note

Modifying or tampering with the radio's internal components can cause malfunction and will invalidate the warranty. If your radio is not performing as it should, please call Cobra at 773.889.3087. Do not return the unit to the retailer.



1. Handle unit gently.



2. Keep away from dust.



3. Never place the unit in water or in a moist place.



4. Avoid exposure to extreme temperatures.

14

C.TRANSMITTER I.GENERAL SPECIFICATIONS UNIT NOMINAL 1. EFFECTIVE RADIATED POWER 500 A. FREQUENCIES mW CHANNEL ASSIGNMENT 200 2. CARRIER FREQ.STABILIT Y Hz CH 8: 467.5625MHz CH 1: 462.5625MHz 3. MODULATION LIMITING KHz 2.5 CH2: 462.5875MHz CH 9: 467.5875MHz 4. CARRIER ATTACK TIME CH 10: 467.6125MHz mS 30 CH 3: 462.6125MHz CH 4: 462.6375MHz CH 11: 467.6375MHz 5. AUDIO FREQUENCY RESPONSE CH 5: 462.6625MHz CH 12: 467.6625MHz @ 300 HZ dB -10 CH 6: 462.6875MHz CH 13: 467.6875MHz @ 2500 HZ dB 4 CH 7: 462.7125MHz CH 14: 467.7125MHz 6. AUDIO DISTORTION % 3 7. HUM NOISE dB 38 B. RECEIVER 8. TRANSIENT FREQ.BEHAVIOR UNIT NOMINAL 1. SENSITIVITY a) TX ON mS 30 b) TX OFF mS 5 -119 FOR 12 DB SINAD u۷ FOR CALL SIG.DETECTION u٧ -121 D. POWER SUPPLY 2. MAX. AUDIO OUTPUT @10% THD 150 3. MAX.S/N RATIO @ 1mV RF INPUT 45 1. BATTERY LIFE (1:1:18 RATIO) HR 24 4. SQUELCH 2. BATTERY 4.2 - 6.0 a) SENSITIVITY u۷ -121 b) ATTACK TIME mS 120 c) CLOSING TIME mS 200 5. AUDIO FREQUENCY RESP. dB -15 @ 300 HZ @ 2500 HZ dB -10 6. SIGNAL DISPLACEMENT BW +/-KHZ 5 7. ADJACENT CH.REJECTION dB 60 8. INTERMODULATION REJECTION dB 65 9. SPURIOUS RESPONSE REJECTION dB 65

Limited Two Year Warranty

Optional Accessories



Cobra Electronics Corporation

6500 West Cortland Street Chicago, Illinois 60707

COBRA ELECTRONICS CORPORATION warrants that its COBRA FRS Radios, and the component parts thereof, will be free of defects in workmanship and materials for period of two (2) years from the date of first consumer purchase. This warranty may be enforced by the first consumer purchaser, provided that the product is utilized within the U.S.A.

COBRA will, without charge, repair or replace, at its option, defective FRS radios, products or component parts upon delivery to the COBRA factory Service Department, accompanied by proof of the date of first consumer purchase, such as a duplic ated copy of a sales receipt.

You must pay any initial shipping charges required to ship the product for warranty service, but the return charges will be at Cobra's expense, if the product is repaired or replaced under warranty.

Exclusions: This limited warranty does not apply; 1) to any product damaged by accident; 2) in the event of misuse or abuse of the product or as a result of unauthorized alterations or repairs; 3) if the serial number has been altered, defaced or removed; 4) if the owner of the product resides outside the U.S.A.

All implied warranties, including warranties of merchantability and fitness for a particular purpose are limited in duration to the length of this warranty. COBRA shall not be liable for any incidental, consequential or other damages; including, without limitation, damages resulting from loss of use or cost of installation.

Some states do not allow limitations on how long an implied warranty lasts and/or do not allow the exclusion or limitation of incidental or consequential damages, so the above limitations may not apply to you.



Replacement Holster

FA-HR1

\$4.95



Vox He

VOX (Voice Operated Transmitter) headset and microphone allows hands-free operation. MA-VOX \$49.95



Ear Bud Mic with PTT

Compact earbud and microphone with Push-to-Talk switch. MA-EBM \$29.95



Lapel Speaker/Microphone

Remote microphone/speaker with Push-to-Talk switch. MA-SM \$24.95

You Can Find These Fine Accessories At Your Local Cobra Dealer If you wish, you can order directly from Cobra.

Order by phone

Call 1.773.889.3087 (Press 1 from the main menu) 8 a.m.-8 p.m. M-F CST.)

Order by mail or fax

Please fill out order form on next page, and mail/fax directly to Cobra.

Order over the Web www.cobraelec.com

18

Accessory Order Form

Shipping & Handling

Indiana residents add 5% Michigan residents add 4% Ohio residents add 6% Wisconsin residents add 5%

Amount of Order	Shipping/ Handling
\$25.00 and under	\$4.75
\$25.01 - \$40.00	\$6.95
\$40.01 - \$80.00	\$9.25
\$80.01 - \$120.00	\$10.25
\$120.01 - \$160.00	\$11.75
\$160.01 and un	\$14.50

For AK,HI and PR please add an additional \$15.00 for UPS shipments.

Item#	Description	Cost Ea.	Qty.	Amount
MA-EBM	Ear Bud Mic with PTT	\$29.95		
MA-VOX	Vox Headset Mic	\$49.95		
MA-SM	Lapel Speaker/ Microphone	\$24.95		
FA-HR1	Replacement Holster	\$4.95		
Prices subject to change without notice.		Subtotal		
Tax Table Illinois residents add 7% Cook Co. residents add .75% (7.75% total) Chicago residents add 1% (8.75% total)		(Tax if appli	cable)	
		Shipping/handling		
		Total	Ū	

For credit card orders fill out order Make check or money order (no stamps) payable to: Cobra Electronics Attn: Accessories Dept. 6500 West Cortland St. Chicago, IL 60707 form and fax to:1.773.622.2269 or call 1.773.889.3087 (Press 1 from the main menu) 8:00 am - 8:00 pm,M-F, CST.

Please print clearly Name ____ Address (No P.O. Box)

City ______ State _____

Telephone (____)_____ Credit Card No. _____ Exp. Date____

Customer Signature _____ Circle One: Visa MasterCard Discover

Allow 4 to 6 weeks for delivery. Offer valid in Continental U.S.only.