French, XXXX XXXX XXXX

Spanish, XXXX XXXX XXXX

Plug It In, Pair and Go

SCobra[®] PhoneLynx[®]

Inc. and any use of such marks by Cobra is under license.

тваремевк аскиомсердемент

Reorient or relocate the receiving antenna.

more of the following measures:

Inemeters 116

charge.

.9

.6

:01 ٠۴

Corporation, USA.

.

The Bluetooth® word mark and logos are owned by the Bluetooth SIG,

Cobra®, Mothing Comes Close to a Cobra® and the snake design are gegistered trademarks of Cobra Electronics

Consult the dealer or an experienced radio/TV technician for help. Connect the equipment into an outlet on a circuit different from that to which the receiver is connected.

Increase the separation between the equipment and receiver.

reception, which can be determined by turning the equipment off and on, the user is encouraged to try to correct the interference by one or

guarantee that interference will not occur in a particular installation. If this equipment does cause harmul interference to radio or television

not installed and used in accordance with the instructions, may cause harmful interference to radio communications. However, there is no

against harmful interference in a residential installation. This equip-ment generates, uses and can radiate radio frequency energy and, if

These. These Binits are designed to provide reachility to 21 the FCC. These. These alimits are designed to provide reachility dection NOTE: This equipment has been tested and found to comply with

See your cell phone owner's manual to determine it your cell phone

provide your exact location, E911 services must be deployed in your area and you must have a GPS enabled and activated cell phone.

Calling 911 using a cell phone works differently than calling 911 on a land line. In order for a call to 911 emergency services to be able to

be sent with intormation as to the repair charge or replacement allow approximately 3 – 4 weeks before contacting Cobra for status. If the product is out of warranty, a letter will automatically

either be repaired or exchanged depending on the model. Please If the product is in warranty, upon receipt of the product, it will

sible, use the original packing material; Ship prepaid and insured by way of a traceable carrier such as unied Parcel Service (UPS) or Priority Mail to avoid loss in transit unied

Pack the product securely to prevent damage in transit. If pos-

has that feature and make sure that the feature is activated.

For any questions, please call 773-889-3087 for assistance.

Chicago, Illinois 60707 U.S.A.; 6500 West Cortiand Street

Cobra Electronics Corporation Cobra Factory Service

Cobra PhoneLynx^{1M}, PhoneLynx and Cobra Electronics Corpora-tion^{1M} are trademarks of Cobra Electronics Corporation, USA.

BT215

dublicated copy of a sales receipt. The consumer must pay any initial shipping charges required to ship the product for warranty service. Return shipping will be at Cobra's expense if the product is repaired or repleced under will be at Cobra's expense if the product of repaired or companied by proot of the date of first consumer purchase, such as a Tirst consumer purchaser, provided that the product is used solely within the U.S.A. and Canada. Cohra will, without charge, repair or replace, at its option, detective Phonenkyms⁴¹¹ products for component parts uppen delivery to the Cohra Redroy Sarines Department, if ac-companient of the redro that cohra the redro to the redrometer to monage the redro the redro to the cohram and the redrometer to monage the redrometer of the redrometer to monage the redrometer to mon in workmanship and materials for a term of one year from the date of first consumer purchase. This warranty may be enforced by the COBRA ELECTRONICS CORPORATION warrants that its Cobra PhoneLynx^{1M}, and the component parts thereof, will be free of defects **YTNAAAAW**

This warranty gives the consumer specific rights, and he or she may replaced under warranty.

also nave other rights which vary from state to state.

EXCLUSIONS - THIS LIMITED WARRANTY DOES NOT APPLY:

To any product damaged by accident; ٠ī

5

- If the serial number has been altered, defaced or removed;

- If the owner of the product resides outside the U.S.A. and Canada.
 - 3.

 - In the event of misuse or abuse of the product or as a result of unauthorized alterations or repairs;

to be returned, with phone number (required for shipment).

3.

.S

۰,

gua returnea:

PRODUCT SERVICE

tion, distance, location and/or topography.

above limitations may not apply to some consumers.

Send the entire product;

Enclose a description of what is happening with the product. Include a typed or clearly printed name and address of where the product is

clearly readable. If the originals are sent, they cannot be returned; Nake sure the date of purchase and product model number are

For Warranty Repair include some form of proof-of-purchase,

time on any repair. If Cobra asks that the product be sent to its factory, the following must be furnished to have the product serviced If this product should require factory service, please call Cobra first before sending the product. This will ensure the factest turnaround For any questions about operating or installing this new Cobra prod-uct, or it parts are missing... PLEASE CALL COBRA FIRST...do not

not be used for any purpose requiring precise measurement of direc

the duration of an implied warranty and/or do not allow the exclusion or limitation of incidental or consequential damages. Part or all of the

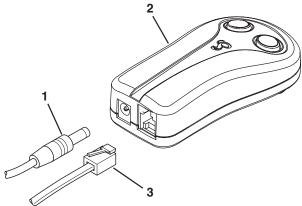
LIMITATION, DAMAGES RESULTING FROM LOSS OF USE OR COST OF INSTRLLATION. Some states do not allow limitations on

It is the user's responsibility to use this product prudently and responsi-bly. This product is intended to be used only as a travel aid and must

Operating Your Cobra PhoneLynx™

Plug It In

- 1. Plug the power adapter plug (1) into the power port of the PhoneLynx (2).
- 2. Plug the power adapter cord into a 110/120-volt household wall outlet.
- 3. Plug the phone line (3) coming from the phone, not from the wall jack, into the transmitter.



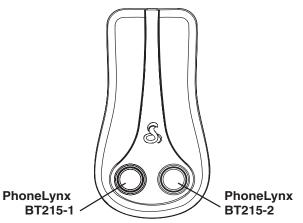
WARNING Never connect the PhoneLynx to the telephone company land line. Only your home/office phone should connect to the PhoneLynx.

4. When the unit is first powered on, the transmitter will beep twice and both buttons will be illuminated in red.

Keep away from 2.4 GHZ wireless home phones to avoid potential interference. Keep a reasonable distance between the base and PhoneLynx.

Pair with Cell Phone

 Hold in either one of the buttons for three seconds. The LED for that button will begin to blink with a blue light once per second. This indicates the PhoneLynx is waiting to pair with your cell phone via *Bluetooth®* wireless technology.

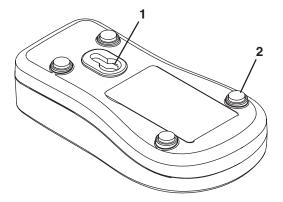


- 6. Search for a new *Bluetooth*-enabled device on your cell phone.
- 7. When your cell phone finds the device, it will read "PhoneLynx BT215-1" or "PhoneLynx BT215-2," depending on what button was pushed.
- 8. When prompted for a password on your cell phone, enter "ØØØØ" in the password field.
- 9. When your cell phone is paired, the PhoneLynx will beep twice and the blue LED will slowly blink once every four seconds. The system is now ready.

NOTE: To add another cell phone, push the other button and repeat the pairing procedure.

Go

10. Make and receive calls on your home/office phone just as you normally would. You will hear a dial tone provided by the PhoneLynx when picking up the receiver. 11. The PhoneLynx can be mounted on the wall using the built-in hook (1) (screws and hardware not provided) or can be placed flat to rest on the rubber feet (2).



PhoneLynx[™] Status Indicators

Solid Red – When first powered on, the unit will beep twice and both buttons will be illuminated with red LEDs. The red LEDs indicate that a phone has not been paired with the PhoneLynx before.

Blinking Blue Once a Second – Indicates PhoneLynx is in discovery mode and waiting to pair with a *Bluetooth* cell phone.

Blinking Blue Once Every Four Seconds – Phone is paired and ready for incoming and outgoing calls.

Blinking Blue Rapidly – Indicates paired phone is out of range, *Bluetooth* is off on cell phone or re-pairing is in progress.

Solid Blue – A call is in process.

Two Beeps - Pairing is complete.

Three Beeps - Phone out of range or turned off.

One Short Beep Followed by One Long Beep – Wall adapter connected or power restored.

HINTS

- If two cell phones are connected, dial #2 (on your home phone) and the number to dial out on the cell phone connected to PhoneLynx BT215-2.
- Use the "Flash" key on your home/office phone to switch between call waiting calls on your cell phone.

Customer Assistance

Should there be any problems with this product, or further information is needed on its features, please refer to this manual. For further assistance after reading this manual, Cobra Electronics offers the following customer assistance services:

FOR ASSISTANCE IN THE U.S.A.

- Automated Help Desk (English only) 24 hours a day, 7 days a week at 773-889-3087 (phone).
- Customer Assistance Operators (English and Spanish) 8:00 a.m. to 5:30 p.m. Central Time, Mon. through Fri. (except holidays) at 773-889-3087 (phone).
- Questions (English and Spanish) Faxes can be received at 773-622-2269 (fax).
- Technical Assistance (English only) www.cobra.com (on-line: Frequently Asked Questions).
- Technical Assistance (English and Spanish) productinfo@cobra.com (e-mail).

Manufactured Under License 6778824, 7024189, 7069006 and 7190954.