

Appendix A. Test Photos

FCC ID: B94MRLBB1301 Page No. : A1 of A14






1. Photographs of Conducted Emissions Test Configuration

Test Mode: Mode 2



FRONT VIEW



REAR VIEW

FCC ID: B94MRLBB1301 Page No. : A2 of A14







FCC ID: B94MRLBB1301 Page No. : A3 of A14





2. Photographs of Radiated Emissions Test Configuration

Test Configuration: 9kHz ~30MHz



FRONT VIEW



REAR VIEW

FCC ID: B94MRLBB1301 Page No. : A4 of A14






Test Configuration: 30MHz~1GHz / Test Mode: Mode 1



FRONT VIEW



REAR VIEW

FCC ID: B94MRLBB1301 Page No. : A5 of A14







FCC ID: B94MRLBB1301 Page No. : A6 of A14







FRONT VIEW




REAR VIEW

FCC ID: B94MRLBB1301 Page No. : A7 of A14







FCC ID: B94MRLBB1301 Page No. : A8 of A14







FRONT VIEW



REAR VIEW

FCC ID: B94MRLBB1301 Page No. : A9 of A14








FCC ID: B94MRLBB1301 Page No. : A10 of A14







FRONT VIEW



REAR VIEW

FCC ID: B94MRLBB1301 Page No. : A11 of A14








FCC ID: B94MRLBB1301 Page No. : A12 of A14







FRONT VIEW



REAR VIEW

FCC ID: B94MRLBB1301 Page No. : A13 of A14







FCC ID: B94MRLBB1301 Page No. : A14 of A14