

# Annex F. Photographs

#### F.1 Test Sample





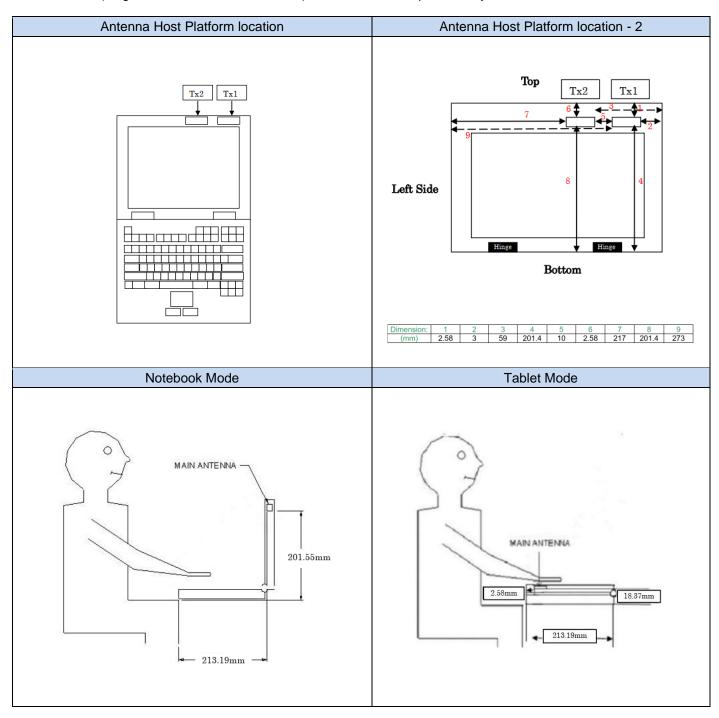
## F.2 Test positions

Back Face	Top Edge
Right Edge	




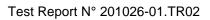
#### F.3 Antenna host platform location and adjacent edge positions relative to the body

All information (diagrams, values and dimensions) in this section are provided by the manufacturer



### F.4 Phantom liquid level during measurements







# End of the report

This page is intentionally left blank and marks the last page of the test report.