

# INTERNAL PHOTOGRAPH SECTION FOR RFI TEST REPORT SERIAL NO: RFI/MPTB1/45184JD06A

Test Of: Ericsson AB. RBS 2308 1900 MHz R5B

To: FCC Part 24: 2003



**Conformance Testing Department** 

Internal Photograph Section S.No: RFI/MPTB1/RP45184JD06A

**TEST REPORT** 

Test Of: Ericsson AB.

RBS 2308 1900MHz R5B

To: FCC Part 24: 2003

This page has been left intentionally blank.

**Conformance Testing Department** 

TEST REPORT Internal Photograph Section S.No: RFI/MPTB1/RP45184JD06A

Test Of: Ericsson AB.

RBS 2308 1900MHz R5B

To: FCC Part 24: 2003

This section contains the following photographs:

Photo reference number	Title
PHT/45184JD06/001	Open view of RRU-M EDGE
PHT/45184JD06/002	Front view of Radio Access Board 1
PHT/45184JD06/003	Back view of Radio Access Board 1
PHT/45184JD06/004	Front view of Radio Access Board 2
PHT/45184JD06/005	Back view of Radio Access Board 2
PHT/45184JD06/006	Front view of Digital Radio Board 1
PHT/45184JD06/007	Back view of Digital Radio Board 1
PHT/45184JD06/008	Front view of Digital Radio Board 2
PHT/45184JD06/009	Back view of Digital Radio Board 2
PHT/45184JD06/010	Front view of Duplex Filter 1
PHT/45184JD06/011	Back view of Duplex Filter 1
PHT/45184JD06/012	Front view of Duplex Filter 2
PHT/45184JD06/013	Back view of Duplex Filter 2
PHT/45184JD06/014	Front view of Heater
PHT/45184JD06/015	Back view of Heater
PHT/45184JD06/016	Top view of Power Supply Unit
PHT/45184JD06/017	Bottom view of Power Supply Unit
PHT/45184JD06/018	Internal view of Power Supply Unit
PHT/45184JD06/019	Front view of Power Interface Board
PHT/45184JD06/020	Back view of Power Interface Board
PHT/45184JD06/021	Top view of Y Interface Board
PHT/45184JD06/022	Bottom view of Y Interface Board
PHT/45184JD06/023	Top view of Radio Interface Board
PHT/45184JD06/024	Bottom view of Radio Interface Board
PHT/45184JD06/025	FCC ID Label

These pages are not included in the total number of pages for this report.

**Conformance Testing Department** 

Test Of: Ericsson AB.

RBS 2308 1900MHz R5B

To: FCC Part 24: 2003

### TEST REPORT Internal Photograph Section S.No: RFI/MPTB1/RP45184JD06A

# PHT/45184JD06/001 Open view of RRU-M EDGE.



**Conformance Testing Department** 

Test Of: Ericsson AB.


RBS 2308 1900MHz R5B

FCC Part 24: 2003 To:

# **TEST REPORT Internal Photograph Section**

# S.No: RFI/MPTB1/RP45184JD06A

# PHT/45184JD06/002 Front view of Radio Access Board 1.



**Conformance Testing Department** 

Test Of: Ericsson AB.

RBS 2308 1900MHz R5B


FCC Part 24: 2003 To:

# S.No: RFI/MPTB1/RP45184JD06A

**Internal Photograph Section** 

**TEST REPORT** 

# PHT/45184JD06/003 Back view of Radio Access Board 1.



**Conformance Testing Department** 


Test Of: Ericsson AB.

RBS 2308 1900MHz R5B

FCC Part 24: 2003 To:

### **TEST REPORT Internal Photograph Section** S.No: RFI/MPTB1/RP45184JD06A

# PHT/45184JD06/004 Front view of Radio Access Board 2.




**Conformance Testing Department** 

Test Of: Ericsson AB.

RBS 2308 1900MHz R5B

FCC Part 24: 2003 To:



**TEST REPORT** 

**Internal Photograph Section** 

S.No: RFI/MPTB1/RP45184JD06A

**Conformance Testing Department** 


Test Of: Ericsson AB.

RBS 2308 1900MHz R5B

FCC Part 24: 2003 To:

### **TEST REPORT Internal Photograph Section** S.No: RFI/MPTB1/RP45184JD06A

# PHT/45184JD06/006 Front view of Digital Radio Board 1.




**Conformance Testing Department** 

Test Of: Ericsson AB.

RBS 2308 1900MHz R5B

FCC Part 24: 2003 To:



**TEST REPORT** 

**Internal Photograph Section** 

S.No: RFI/MPTB1/RP45184JD06A

**Conformance Testing Department** 

Test Of: Ericsson AB.

RBS 2308 1900MHz R5B

FCC Part 24: 2003 To:

### **TEST REPORT Internal Photograph Section** S.No: RFI/MPTB1/RP45184JD06A

# PHT/45184JD06/008 Front view of Digital Radio Board 2.



**Conformance Testing Department** 


Test Of: Ericsson AB.

RBS 2308 1900MHz R5B

FCC Part 24: 2003 To:

### **TEST REPORT Internal Photograph Section** S.No: RFI/MPTB1/RP45184JD06A

# PHT/45184JD06/009 Back view of Digital Radio Board 2.



**Conformance Testing Department** 

Test Of: Ericsson AB.

RBS 2308 1900MHz R5B

FCC Part 24: 2003 To:

### **TEST REPORT Internal Photograph Section** S.No: RFI/MPTB1/RP45184JD06A

# PHT/45184JD06/010 Front view of Duplex Filter 1.



**Conformance Testing Department** 

Test Of: Ericsson AB.

RBS 2308 1900MHz R5B

To: FCC Part 24: 2003

**TEST REPORT** 

**Internal Photograph Section** 

S.No: RFI/MPTB1/RP45184JD06A

# PHT/45184JD06/011 Back view of Duplex Filter 1.



**Conformance Testing Department** 

TEST REPORT Internal Photograph Section S.No: RFI/MPTB1/RP45184JD06A

Test Of: Ericsson AB.

RBS 2308 1900MHz R5B

To: FCC Part 24: 2003

# PHT/45184JD06/012 Front view of Duplex Filter 2.



**Conformance Testing Department** 

Test Of: Ericsson AB.

RBS 2308 1900MHz R5B

To: FCC Part 24: 2003

### **Internal Photograph Section** S.No: RFI/MPTB1/RP45184JD06A

**TEST REPORT** 

# PHT/45184JD06/013 Back view of Duplex Filter 2.



**Conformance Testing Department** 


Test Of: Ericsson AB.

RBS 2308 1900MHz R5B

To: FCC Part 24: 2003

### **TEST REPORT Internal Photograph Section** S.No: RFI/MPTB1/RP45184JD06A

# PHT/45184JD06/014 Front view of Heater



**Conformance Testing Department** 


Test Of: Ericsson AB.

RBS 2308 1900MHz R5B

FCC Part 24: 2003 To:

### **TEST REPORT Internal Photograph Section** S.No: RFI/MPTB1/RP45184JD06A

# PHT/45184JD06/015 Back view of Heater



**Conformance Testing Department** 

In:

Internal Photograph Section S.No: RFI/MPTB1/RP45184JD06A

**TEST REPORT** 

Test Of: Ericsson AB.

RBS 2308 1900MHz R5B

To: FCC Part 24: 2003

# PHT/45184JD06/016 Top view of Power Supply Unit



**Conformance Testing Department** 

TEST REPORT Internal Photograph Section S.No: RFI/MPTB1/RP45184JD06A

Test Of: Ericsson AB.

RBS 2308 1900MHz R5B

To: FCC Part 24: 2003

# PHT/45184JD06/017 Bottom view of Power Supply Unit



**Conformance Testing Department** 

Test Of: Ericsson AB.

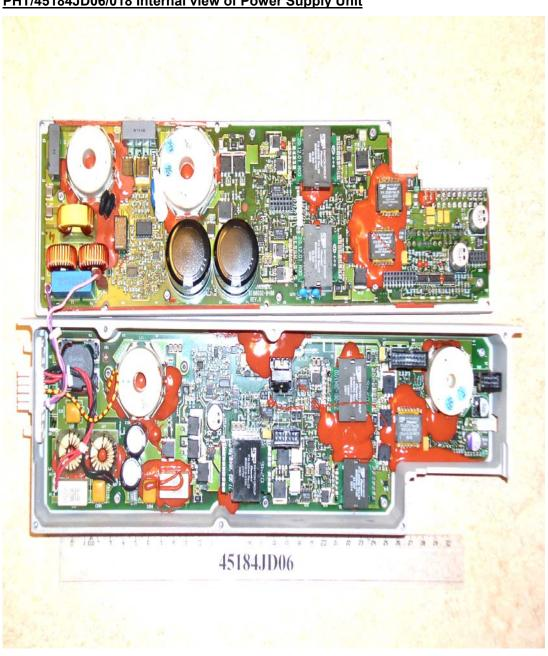
RBS 2308 1900MHz R5B

To: FCC Part 24: 2003

#### **TEST REPORT**

Internal Photograph Section S.No: RFI/MPTB1/RP45184JD06A

# PHT/45184JD06/018 Internal view of Power Supply Unit



**Conformance Testing Department** 

Test Of: Ericsson AB.


RBS 2308 1900MHz R5B

To: FCC Part 24: 2003

## **TEST REPORT Internal Photograph Section**

S.No: RFI/MPTB1/RP45184JD06A

# PHT/45184JD06/019 Front view of Power Interface Board



**Conformance Testing Department** 

TEST REPORT Internal Photograph Section S.No: RFI/MPTB1/RP45184JD06A

Test Of: Ericsson AB.

RBS 2308 1900MHz R5B

To: FCC Part 24: 2003

# PHT/45184JD06/020 Back view of Power Interface Board



**Conformance Testing Department** 

**TEST REPORT Internal Photograph Section** S.No: RFI/MPTB1/RP45184JD06A

Test Of: Ericsson AB.

RBS 2308 1900MHz R5B

FCC Part 24: 2003 To:



**Conformance Testing Department** 

TEST REPORT Internal Photograph Section S.No: RFI/MPTB1/RP45184JD06A

Test Of: Ericsson AB.

RBS 2308 1900MHz R5B

To: FCC Part 24: 2003

### PHT/45184JD06/022 Bottom view of Y Interface Board



**Conformance Testing Department** 


TEST REPORT Internal Photograph Section S.No: RFI/MPTB1/RP45184JD06A

Test Of: Ericsson AB.

RBS 2308 1900MHz R5B

To: FCC Part 24: 2003

# PHT/45184JD06/023 Top view of Radio Interface Board



**Conformance Testing Department** 


TEST REPORT Internal Photograph Section S.No: RFI/MPTB1/RP45184JD06A

Test Of: Ericsson AB.

RBS 2308 1900MHz R5B

To: FCC Part 24: 2003

# PHT/45184JD06/024 Bottom view of Radio Interface Board



**Conformance Testing Department** 

TEST REPORT Internal Photograph Section S.No: RFI/MPTB1/RP45184JD06A

Test Of: Ericsson AB.

RBS 2308 1900MHz R5B

To: FCC Part 24: 2003

### PHT/45184JD06/025 FCC ID Label

