Calibration Laboratory of

Schmid & Partner
Engineering AG
Zeughausstrasse 43, 8004 Zurich, Switzerland





S Schweizerischer Kalibrierdienst
C Service suisse d'étalonnage
Servizio svizzero di taratura
Swiss Calibration Service

Accreditation No.: SCS 0108

Accredited by the Swiss Accreditation Service (SAS)

The Swiss Accreditation Service is one of the signatories to the EA Multilateral Agreement for the recognition of calibration certificates

Client

UL CCS USA

Certificate No: EX3-7463_Jul17

CALIBRATION CERTIFICATE

Object EX3DV4 - SN:7463

Calibration procedure(s) QA CAL-01.v9, QA CAL-12.v9, QA CAL-14.v4, QA CAL-23.v5,

QA CAL-25.v6

Calibration procedure for dosimetric E-field probes

Calibration date: July 5, 2017

This calibration certificate documents the traceability to national standards, which realize the physical units of measurements (SI). The measurements and the uncertainties with confidence probability are given on the following pages and are part of the certificate.

All calibrations have been conducted in the closed laboratory facility: environment temperature (22 ± 3)°C and humidity < 70%.

Calibration Equipment used (M&TE critical for calibration)

Primary Standards	ID	Cal Date (Certificate No.)	Scheduled Calibration
Power meter NRP	SN: 104778	04-Apr-17 (No. 217-02521/02522)	Apr-18
Power sensor NRP-Z91	SN: 103244	04-Apr-17 (No. 217-02521)	Apr-18
Power sensor NRP-Z91	SN: 103245	04-Apr-17 (No. 217-02525)	Apr-18
Reference 20 dB Attenuator	SN: S5277 (20x)	07-Apr-17 (No. 217-02528)	Apr-18
Reference Probe ES3DV2	SN: 3013	31-Dec-16 (No. ES3-3013_Dec16)	Dec-17
DAE4	SN: 660	7-Dec-16 (No. DAE4-660_Dec16)	Dec-17
Secondary Standards	ID	Check Date (in house)	Scheduled Check
Power meter E4419B	SN: GB41293874	06-Apr-16 (in house check Jun-16)	In house check: Jun-18
Power sensor E4412A	SN: MY41498087	06-Apr-16 (in house check Jun-16)	In house check: Jun-18
Power sensor E4412A	SN: 000110210	06-Apr-16 (in house check Jun-16)	In house check: Jun-18
RF generator HP 8648C	SN: US3642U01700	04-Aug-99 (in house check Jun-16)	In house check: Jun-18
Network Analyzer HP 8753E	SN: US37390585	18-Oct-01 (in house check Oct-16)	In house check: Oct-17

Calibrated by:

Name
Function
Signature
Laboratory Technician

Approved by:

Katja Pokovic
Technical Manager

Issued: July 5, 2017

This calibration certificate shall not be reproduced except in full without written approval of the laboratory.

Certificate No: EX3-7463_Jul17

Page 1 of 38

Calibration Laboratory of

Schmid & Partner Engineering AG Zeughausstrasse 43, 8004 Zurich, Switzerland





Schweizerischer Kalibrierdienst S

Service suisse d'étalonnage

Accreditation No.: SCS 0108

C Servizio svizzero di taratura **Swiss Calibration Service**

Accredited by the Swiss Accreditation Service (SAS)

The Swiss Accreditation Service is one of the signatories to the EA Multilateral Agreement for the recognition of calibration certificates

Glossarv:

TSL tissue simulating liquid NORMx,y,z sensitivity in free space

ConvF sensitivity in TSL / NORMx,v,z DCP diode compression point

CF crest factor (1/duty_cycle) of the RF signal modulation dependent linearization parameters A. B. C. D

Polarization o φ rotation around probe axis

Polarization 9 3 rotation around an axis that is in the plane normal to probe axis (at measurement center),

i.e., 9 = 0 is normal to probe axis

Connector Angle information used in DASY system to align probe sensor X to the robot coordinate system

Calibration is Performed According to the Following Standards:

a) IEEE Std 1528-2013, "IEEE Recommended Practice for Determining the Peak Spatial-Averaged Specific Absorption Rate (SAR) in the Human Head from Wireless Communications Devices: Measurement Techniques", June 2013

b) IEC 62209-1, ", "Measurement procedure for the assessment of Specific Absorption Rate (SAR) from handheld and body-mounted devices used next to the ear (frequency range of 300 MHz to 6 GHz)", July 2016

c) IEC 62209-2, "Procedure to determine the Specific Absorption Rate (SAR) for wireless communication devices used in close proximity to the human body (frequency range of 30 MHz to 6 GHz)", March 2010

d) KDB 865664, "SAR Measurement Requirements for 100 MHz to 6 GHz"

Methods Applied and Interpretation of Parameters:

- *NORMx,y,z:* Assessed for E-field polarization 9 = 0 (f ≤ 900 MHz in TEM-cell; f > 1800 MHz: R22 waveguide). NORMx,y,z are only intermediate values, i.e., the uncertainties of NORMx,y,z does not affect the E²-field uncertainty inside TSL (see below ConvF).
- $NORM(f)x,y,z = NORMx,y,z * frequency_response$ (see Frequency Response Chart). This linearization is implemented in DASY4 software versions later than 4.2. The uncertainty of the frequency response is included in the stated uncertainty of ConvF.
- DCPx,y,z: DCP are numerical linearization parameters assessed based on the data of power sweep with CW signal (no uncertainty required). DCP does not depend on frequency nor media.
- PAR: PAR is the Peak to Average Ratio that is not calibrated but determined based on the signal characteristics
- Ax,y,z; Bx,y,z; Cx,y,z; Dx,y,z; VRx,y,z: A, B, C, D are numerical linearization parameters assessed based on the data of power sweep for specific modulation signal. The parameters do not depend on frequency nor media. VR is the maximum calibration range expressed in RMS voltage across the diode.
- ConvF and Boundary Effect Parameters: Assessed in flat phantom using E-field (or Temperature Transfer Standard for f ≤ 800 MHz) and inside waveguide using analytical field distributions based on power measurements for f > 800 MHz. The same setups are used for assessment of the parameters applied for boundary compensation (alpha, depth) of which typical uncertainty values are given. These parameters are used in DASY4 software to improve probe accuracy close to the boundary. The sensitivity in TSL corresponds to NORMx,y,z * ConvF whereby the uncertainty corresponds to that given for ConvF. A frequency dependent ConvF is used in DASY version 4.4 and higher which allows extending the validity from ± 50 MHz to ± 100
- Spherical isotropy (3D deviation from isotropy): in a field of low gradients realized using a flat phantom exposed by a patch antenna.
- Sensor Offset: The sensor offset corresponds to the offset of virtual measurement center from the probe tip (on probe axis). No tolerance required.
- Connector Angle: The angle is assessed using the information gained by determining the NORMx (no uncertainty required).

Page 2 of 38 Certificate No: EX3-7463 Jul17

Probe EX3DV4

SN:7463

Manufactured:

September 6, 2016

Calibrated:

July 5, 2017

Calibrated for DASY/EASY Systems

(Note: non-compatible with DASY2 system!)

Basic Calibration Parameters

	Sensor X	Sensor Y	Sensor Z	Unc (k=2)
Norm $(\mu V/(V/m)^2)^A$	0.37	0.43	0.38	± 10.1 %
DCP (mV) ^B	96.0	96.2	98.6	

Modulation Calibration Parameters

UID	Communication System Name		Α	В	С	D	VR	Unc
			dB	dB√μV		dB	mV	(k=2)
0	CW	X	0.0	0.0	1.0	0.00	147.3	±3.5 %
		Υ	0.0	0.0	1.0		134.1	
		Z	0.0	0.0	1.0		148.7	

Note: For details on UID parameters see Appendix.

Sensor Model Parameters

	C1 fF	C2 fF	α V ⁻¹	T1 ms.V ⁻²	T2 ms.V ⁻¹	T3 ms	T4 V ⁻²	T5 V ⁻¹	Т6
Χ	44.36	331.9	35.93	11.95	1.109	4.934	0.638	0.396	1.003
Υ	58.24	439.3	36.30	13.08	1.320	4.950	0.000	0.658	1.006
Z	44.69	334.4	35.84	10.95	0.950	4.955	1.250	0.313	1.004

The reported uncertainty of measurement is stated as the standard uncertainty of measurement multiplied by the coverage factor k=2, which for a normal distribution corresponds to a coverage probability of approximately 95%.

^A The uncertainties of Norm X,Y,Z do not affect the E²-field uncertainty inside TSL (see Pages 5 and 6).

^B Numerical linearization parameter: uncertainty not required.

E Uncertainty is determined using the max. deviation from linear response applying rectangular distribution and is expressed for the square of the field value.

Calibration Parameter Determined in Head Tissue Simulating Media

f (MHz) ^C	Relative Permittivity ^F	Conductivity (S/m) ^F	ConvF X	ConvF Y	ConvF Z	Alpha ^G	Depth ^G (mm)	Unc (k=2)
450	43.5	0.87	10.35	10.35	10.35	0.14	1.20	± 13.3 %
750	41.9	0.89	10.04	10.04	10.04	0.41	0.95	± 12.0 %
900	41.5	0.97	9.47	9.47	9.47	0.42	0.89	± 12.0 %
1450	40.5	1.20	8.74	8.74	8.74	0.34	0.80	± 12.0 %
1750	40.1	1.37	8.63	8.63	8.63	0.34	0.80	± 12.0 %
1900	40.0	1.40	8.28	8.28	8.28	0.32	0.80	± 12.0 %
2300	39.5	1.67	7.82	7.82	7.82	0.36	0.88	± 12.0 %
2450	39.2	1.80	7.46	7.46	7.46	0.35	0.99	± 12.0 %
2600	39.0	1.96	7.28	7.28	7.28	0.38	1.05	± 12.0 %
3500	37.9	2.91	7.10	7.10	7.10	0.31	1.20	± 13.1 %
3700	37.7	3.12	7.01	7.01	7.01	0.30	1.15	± 13.1 %
4950	36.3	4.40	5.89	5.89	5.89	0.35	1.80	± 13.1 %
5250	35.9	4.71	5.40	5.40	5.40	0.35	1.80	± 13.1 %
5600	35.5	5.07	4.82	4.82	4.82	0.40	1.80	± 13.1 %
5750	35.4	5.22	5.05	5.05	5.05	0.40	1.80	± 13.1 %

^c Frequency validity above 300 MHz of ± 100 MHz only applies for DASY v4.4 and higher (see Page 2), else it is restricted to ± 50 MHz. The uncertainty is the RSS of the ConvF uncertainty at calibration frequency and the uncertainty for the indicated frequency band. Frequency validity below 300 MHz is ± 10, 25, 40, 50 and 70 MHz for ConvF assessments at 30, 64, 128, 150 and 220 MHz respectively. Above 5 GHz frequency validity can be extended to ± 110 MHz.

⁶ Alpha/Depth are determined during calibration. SPEAG warrants that the remaining deviation due to the boundary effect after compensation is always less than ± 1% for frequencies below 3 GHz and below ± 2% for frequencies between 3-6 GHz at any distance larger than half the probe tip diameter from the boundary.

validity can be extended to ± 110 MHz.

F At frequencies below 3 GHz, the validity of tissue parameters (ε and σ) can be relaxed to ± 10% if liquid compensation formula is applied to measured SAR values. At frequencies above 3 GHz, the validity of tissue parameters (ε and σ) is restricted to ± 5%. The uncertainty is the RSS of the ConvF uncertainty for indicated target tissue parameters.

Calibration Parameter Determined in Body Tissue Simulating Media

f (MHz) ^C	Relative Permittivity ^F	Conductivity (S/m) F	ConvF X	ConvF Y	ConvF Z	Alpha ^G	Depth ^G (mm)	Unc (k=2)
450	56.7	0.94	10.63	10.63	10.63	0.10	1.20	± 13.3 %
750	55.5	0.96	9.77	9.77	9.77	0.39	1.00	± 12.0 %
900	55.0	1.05	9.48	9.48	9.48	0.31	1.09	± 12.0 %
1450	54.0	1.30	8.31	8.31	8.31	0.32	0.80	± 12.0 %
1750	53.4	1.49	8.19	8.19	8.19	0.32	0.80	± 12.0 %
1900	53.3	1.52	7.83	7.83	7.83	0.35	0.80	± 12.0 %
2300	52.9	1.81	7.56	7.56	7.56	0.39	0.80	± 12.0 %
2450	52.7	1.95	7.54	7.54	7.54	0.34	0.99	± 12.0 %
2600	52.5	2.16	7.31	7.31	7.31	0.21	1.15	± 12.0 %
3500	51.3	3.31	6.43	6.43	6.43	0.29	1.25	± 13.1 %
3700	51.0	3.55	6.28	6.28	6.28	0.30	1.20	± 13.1 %
4950	49.4	5.01	5.10	5.10	5.10	0.40	1.90	± 13.1 %
5250	48.9	5.36	4.95	4.95	4.95	0.40	1.90	± 13.1 %
5600	48.5	5.77	3.99	3.99	3.99	0.50	1.90	± 13.1 %
5750	48.3	5.94	4.41	4.41	4.41	0.50	1.90	± 13.1 %

 $^{^{\}rm C}$ Frequency validity above 300 MHz of \pm 100 MHz only applies for DASY v4.4 and higher (see Page 2), else it is restricted to \pm 50 MHz. The uncertainty is the RSS of the ConvF uncertainty at calibration frequency and the uncertainty for the indicated frequency band. Frequency validity below 300 MHz is \pm 10, 25, 40, 50 and 70 MHz for ConvF assessments at 30, 64, 128, 150 and 220 MHz respectively. Above 5 GHz frequency validity can be extended to \pm 110 MHz.

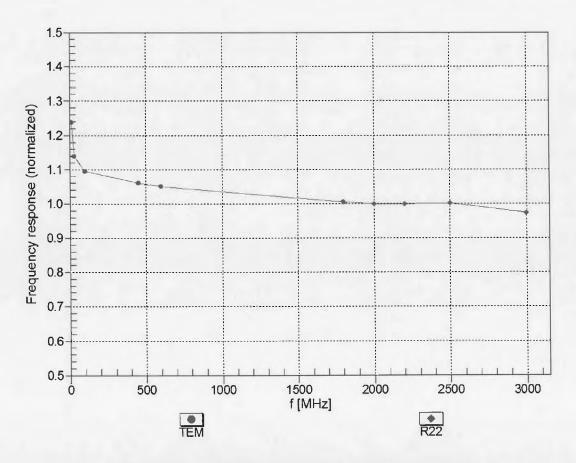
F At frequencies below 3 GHz, the validity of tissue parameters (ϵ and σ) can be relaxed to \pm 10% if liquid compensation formula is applied to measured SAR values. At frequencies above 3 GHz, the validity of tissue parameters (ϵ and σ) is restricted to \pm 5%. The uncertainty is the RSS of the ConvF uncertainty for indicated target tissue parameters.

⁶ Alpha/Depth are determined during calibration. SPEAG warrants that the remaining deviation due to the boundary effect after compensation is always less than ± 1% for frequencies below 3 GHz and below ± 2% for frequencies between 3-6 GHz at any distance larger than half the probe tip diameter from the boundary.

EX3DV4-SN:7463

Certificate No: EX3-7463_Jul17

Frequency Response of E-Field (TEM-Cell:ifi110 EXX, Waveguide: R22)

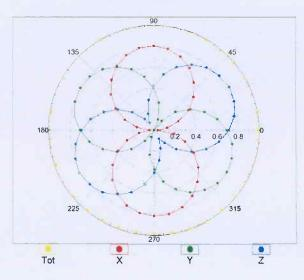


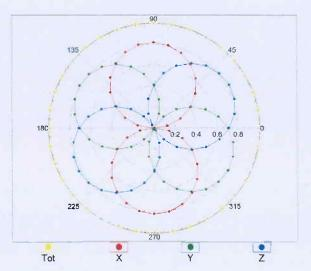
Uncertainty of Frequency Response of E-field: ± 6.3% (k=2)

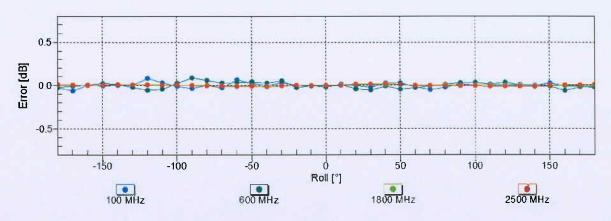
Receiving Pattern (ϕ), $\vartheta = 0^{\circ}$

f=600 MHz,TEM

f=1800 MHz,R22

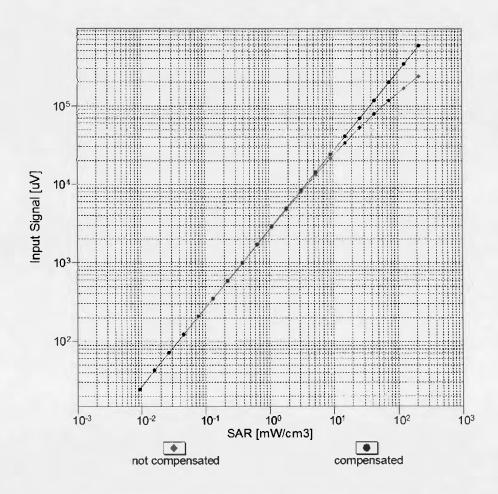


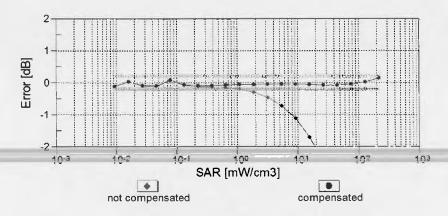




Uncertainty of Axial Isotropy Assessment: ± 0.5% (k=2)

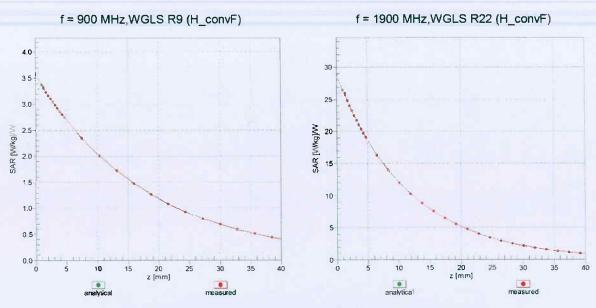
Dynamic Range f(SAR_{head}) (TEM cell , f_{eval}= 1900 MHz)



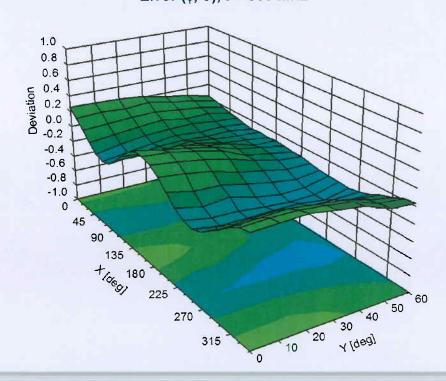



Uncertainty of Linearity Assessment: ± 0.6% (k=2)

Conversion Factor Assessment



Deviation from Isotropy in Liquid Error (φ, θ), f = 900 MHz





Other Probe Parameters

Sensor Arrangement	Triangular
Connector Angle (°)	-19.6
Mechanical Surface Detection Mode	enabled
Optical Surface Detection Mode	disabled
Probe Overall Length	337 mm
Probe Body Diameter	10 mm
Tip Length	9 mm
Tip Diameter	2.5 mm
Probe Tip to Sensor X Calibration Point	1 mm
Probe Tip to Sensor Y Calibration Point	1 mm
Probe Tip to Sensor Z Calibration Point	1 mm
Recommended Measurement Distance from Surface	1.4 mm

Calibration Laboratory of

Schmid & Partner
Engineering AG
Zeughausstrasse 43, 8004 Zurich, Switzerland





S Schweizerischer Kalibrierdienst
C Service suisse d'étalonnage
Servizio svizzero di taratura
Swiss Calibration Service

Accreditation No.: SCS 0108

Certificate No: EX3-7335_Mar17

Accredited by the Swiss Accreditation Service (SAS)

The Swiss Accreditation Service is one of the signatories to the EA Multilateral Agreement for the recognition of calibration certificates

Client

UL CCS USA

CALIBRATION CERTIFICATE

Object EX3DV4 - SN:7335

Calibration procedure(s) QA CAL-01.v9, QA CAL-12.v9, QA CAL-14.v4, QA CAL-23.v5, QA

CAL-25.v6

Calibration procedure for dosimetric E-field probes

Calibration date: March 15, 2017

This calibration certificate documents the traceability to national standards, which realize the physical units of measurements (SI). The measurements and the uncertainties with confidence probability are given on the following pages and are part of the certificate.

All calibrations have been conducted in the closed laboratory facility: environment temperature (22 ± 3)°C and humidity < 70%.

Calibration Equipment used (M&TE critical for calibration)

Primary Standards	ID	Cal Date (Certificate No.)	Scheduled Calibration
Power meter NRP	SN: 104778	06-Apr-16 (No. 217-02288/02289)	Apr-17
Power sensor NRP-Z91	SN: 103244	06-Apr-16 (No. 217-02288)	Apr-17
Power sensor NRP-Z91	SN: 103245	06-Apr-16 (No. 217-02289)	Apr-17
Reference 20 dB Attenuator	SN: S5277 (20x)	05-Apr-16 (No. 217-02293)	Apr-17
Reference Probe ES3DV2	SN: 3013	31-Dec-16 (No. ES3-3013_Dec16)	Dec-17
DAE4	SN: 660	7-Dec-16 (No. DAE4-660_Dec16)	Dec-17
Secondary Standards	ID	Check Date (in house)	Scheduled Check
Power meter E4419B	SN: GB41293874	06-Apr-16 (in house check Jun-16)	In house check: Jun-18
Power sensor E4412A	SN: MY41498087	06-Apr-16 (in house check Jun-16)	In house check: Jun-18
Power sensor E4412A	SN: 000110210	06-Apr-16 (in house check Jun-16)	In house check: Jun-18
RF generator HP 8648C	SN: US3642U01700	04-Aug-99 (in house check Jun-16)	In house check: Jun-18
Network Analyzer HP 8753E	SN: US37390585	18-Oct-01 (in house check Oct-16)	In house check: Oct-17

Name Function Signature

Calibrated by: Michael Weber Laboratory Technician

Approved by: Katja Pokovic Technical Manager

Issued: March 16, 2017

This calibration certificate shall not be reproduced except in full without written approval of the laboratory.

Calibration Laboratory of

Schmid & Partner **Engineering AG** Zeughausstrasse 43, 8004 Zurich, Switzerland





Schweizerischer Kalibrierdienst Service suisse d'étalonnage C Servizio svizzero di taratura

Swiss Calibration Service

Accreditation No.: SCS 0108

Accredited by the Swiss Accreditation Service (SAS)

The Swiss Accreditation Service is one of the signatories to the EA Multilateral Agreement for the recognition of calibration certificates

Glossary:

TSL NORMx,y,z tissue simulating liquid sensitivity in free space

ConvF DCP

sensitivity in TSL / NORMx,v,z diode compression point

CF A. B. C. D crest factor (1/duty_cycle) of the RF signal modulation dependent linearization parameters

Polarization φ

φ rotation around probe axis

Polarization 9

9 rotation around an axis that is in the plane normal to probe axis (at measurement center),

i.e., 9 = 0 is normal to probe axis

Connector Angle

Certificate No: EX3-7335_Mar17

information used in DASY system to align probe sensor X to the robot coordinate system

Calibration is Performed According to the Following Standards:

a) IEEE Std 1528-2013, "IEEE Recommended Practice for Determining the Peak Spatial-Averaged Specific Absorption Rate (SAR) in the Human Head from Wireless Communications Devices: Measurement Techniques", June 2013

b) IEC 62209-1, "Procedure to measure the Specific Absorption Rate (SAR) for hand-held devices used in close proximity to the ear (frequency range of 300 MHz to 3 GHz)", February 2005

IEC 62209-2, "Procedure to determine the Specific Absorption Rate (SAR) for wireless communication devices used in close proximity to the human body (frequency range of 30 MHz to 6 GHz)", March 2010

d) KDB 865664, "SAR Measurement Requirements for 100 MHz to 6 GHz"

Methods Applied and Interpretation of Parameters:

NORMx, v, z: Assessed for E-field polarization $\vartheta = 0$ (f ≤ 900 MHz in TEM-cell; f > 1800 MHz: R22 waveguide). NORMx,y,z are only intermediate values, i.e., the uncertainties of NORMx,y,z does not affect the E2-field uncertainty inside TSL (see below ConvF).

 $NORM(f)x,y,z = NORMx,y,z * frequency_response$ (see Frequency Response Chart). This linearization is implemented in DASY4 software versions later than 4.2. The uncertainty of the frequency response is included in the stated uncertainty of ConvF.

DCPx, v.z: DCP are numerical linearization parameters assessed based on the data of power sweep with CW signal (no uncertainty required). DCP does not depend on frequency nor media.

PAR: PAR is the Peak to Average Ratio that is not calibrated but determined based on the signal characteristics

Ax,y,z; Bx,y,z; Cx,y,z; Dx,y,z; VRx,y,z: A, B, C, D are numerical linearization parameters assessed based on the data of power sweep for specific modulation signal. The parameters do not depend on frequency nor media. VR is the maximum calibration range expressed in RMS voltage across the diode.

ConvF and Boundary Effect Parameters: Assessed in flat phantom using E-field (or Temperature Transfer Standard for f ≤ 800 MHz) and inside waveguide using analytical field distributions based on power measurements for f > 800 MHz. The same setups are used for assessment of the parameters applied for boundary compensation (alpha, depth) of which typical uncertainty values are given. These parameters are used in DASY4 software to improve probe accuracy close to the boundary. The sensitivity in TSL corresponds to NORMx,y,z * ConvF whereby the uncertainty corresponds to that given for ConvF. A frequency dependent ConvF is used in DASY version 4.4 and higher which allows extending the validity from ± 50 MHz to ± 100

Spherical isotropy (3D deviation from isotropy): in a field of low gradients realized using a flat phantom exposed by a patch antenna.

Sensor Offset: The sensor offset corresponds to the offset of virtual measurement center from the probe tip (on probe axis). No tolerance required.

Connector Angle: The angle is assessed using the information gained by determining the NORMx (no uncertainty required).

Probe EX3DV4

SN:7335

Manufactured:

December 11, 2014

Calibrated:

March 15, 2017

Calibrated for DASY/EASY Systems

(Note: non-compatible with DASY2 system!)

March 15, 2017

DASY/EASY - Parameters of Probe: EX3DV4 - SN:7335

Basic Calibration Parameters

	Sensor X	Sensor Y	Sensor Z	Unc (k=2)
Norm (µV/(V/m) ²) ^A	0.38	0.42	0.51	± 10.1 %
DCP (mV) ^B	103.7	97.5	95.2	

Modulation Calibration Parameters

UID	Communication System Name		A dB	B dB√μV	С	D dB	VR mV	Unc [±] (k=2)
0	CW	CW X 0.0	0.0	0.0	1.0	0.00	143.4	±3.5 %
		Y	0.0	0.0	1.0		141.8	
		Z	0.0	0.0	1.0		144.4	

Note: For details on UID parameters see Appendix.

Sensor Model Parameters

- 1	C1	C2	α V-1	T1	T2	Т3	T4 V ⁻²	T5 V-1	Т6
	TH	TF	V .	ms.V ⁻²	ms.V⁻¹	ms	V -	V	
X	29.18	213.3	34.57	7.427	0.821	4.931	0	0.199	0.999
Υ	46.91	351.1	35.82	8.844	1.057	4.948	0.137	0.403	1.001
Z	62.88	479.4	36.98	11.84	0.904	5.024	0.863	0.378	1.007

The reported uncertainty of measurement is stated as the standard uncertainty of measurement multiplied by the coverage factor k=2, which for a normal distribution corresponds to a coverage probability of approximately 95%.

^B Numerical linearization parameter: uncertainty not required.

A The uncertainties of Norm X,Y,Z do not affect the E2-field uncertainty inside TSL (see Pages 5 and 6).

E Uncertainty is determined using the max. deviation from linear response applying rectangular distribution and is expressed for the square of the field value.

DASY/EASY - Parameters of Probe: EX3DV4 - SN:7335

Calibration Parameter Determined in Head Tissue Simulating Media

f (MHz) ^C	Relative Permittivity ^F	Conductivity (S/m) F	ConvF X	ConvF Y	ConvF Z	Alpha ^G	Depth ^G (mm)	Unc (k=2)
750	41.9	0.89	10.40	10.40	10.40	0.39	0.98	± 12.0 %
900	41.5	0.97	9.77	9.77	9.77	0.32	1.09	± 12.0 %
1750	40.1	1.37	8.82	8.82	8.82	0.31	0.85	± 12.0 %
1900	40.0	1.40	8.51	8.51	8.51	0.32	0.80	± 12.0 %
2300	39.5	1.67	7.99	7.99	7.99	0.29	0.80	± 12.0 %
2450	39.2	1.80	7.71	7.71	7.71	0.30	0.91	± 12.0 %
2600	39.0	1.96	7.41	7.41	7.41	0.30	0.90	± 12.0 %
5250	35.9	4.71	5.55	5.55	5.55	0.35	1.80	± 13.1 %
5600	35.5	5.07	5.03	5.03	5.03	0.40	1.80	± 13.1 %
5750	35.4	5.22	5.10	5.10	5.10	0.40	1.80	± 13.1 %

 $^{^{\}rm C}$ Frequency validity above 300 MHz of \pm 100 MHz only applies for DASY v4.4 and higher (see Page 2), else it is restricted to \pm 50 MHz. The uncertainty is the RSS of the ConvF uncertainty at calibration frequency and the uncertainty for the indicated frequency band. Frequency validity below 300 MHz is \pm 10, 25, 40, 50 and 70 MHz for ConvF assessments at 30, 64, 128, 150 and 220 MHz respectively. Above 5 GHz frequency validity can be extended to \pm 110 MHz.

Certificate No: EX3-7335_Mar17

F At frequencies below 3 GHz, the validity of tissue parameters (ε and σ) can be relaxed to \pm 10% if liquid compensation formula is applied to measured SAR values. At frequencies above 3 GHz, the validity of tissue parameters (ε and σ) is restricted to \pm 5%. The uncertainty is the RSS of the ConvF uncertainty for indicated target tissue parameters.

GAlpha/Depth are determined during calibration. SPEAG warrants that the remaining deviation due to the boundary effect after compensation is always less than ± 1% for frequencies below 3 GHz and below ± 2% for frequencies between 3-6 GHz at any distance larger than half the probe tip diameter from the boundary.

March 15, 2017

DASY/EASY - Parameters of Probe: EX3DV4 - SN:7335

Calibration Parameter Determined in Body Tissue Simulating Media

f (MHz) ^C	Relative Permittivity ^F	Conductivity (S/m) F	ConvF X	ConvF Y	ConvF Z	Alpha ^G	Depth ^G (mm)	Unc (k=2)
750	55.5	0.96	10.59	10.59	10.59	0.57	0.80	± 12.0 %
900	55.0	1.05	10.01	10.01	10.01	0.54	0.80	± 12.0 %
1750	53.4	1.49	8.44	8.44	8.44	0.44	0.85	± 12.0 %
1900	53.3	1.52	8.18	8.18	8.18	0.40	0.80	± 12.0 %
2300	52.9	1.81	8.00	8.00	8.00	0.45	0.80	± 12.0 %
2450	52.7	1.95	7.87	7.87	7.87	0.32	0.80	± 12.0 %
2600	52.5	2.16	7.52	7.52	7.52	0.25	1.00	± 12.0 %
5250	48.9	5.36	4.86	4.86	4.86	0.40	1.90	± 13.1 %
5600	48.5	5.77	4.21	4.21	4.21	0.45	1.90	± 13.1 %
5750	48.3	5.94	4.27	4.27	4.27	0.50	1.90	± 13.1 %

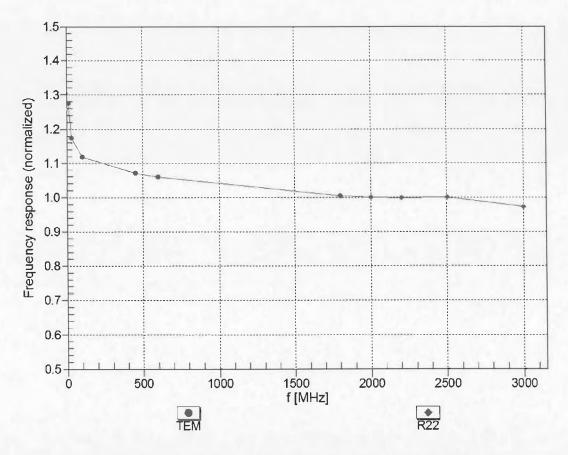
^c Frequency validity above 300 MHz of ± 100 MHz only applies for DASY v4.4 and higher (see Page 2), else it is restricted to ± 50 MHz. The uncertainty is the RSS of the ConvF uncertainty at calibration frequency and the uncertainty for the indicated frequency band. Frequency validity below 300 MHz is ± 10, 25, 40, 50 and 70 MHz for ConvF assessments at 30, 64, 128, 150 and 220 MHz respectively. Above 5 GHz frequency validity can be extended to ± 110 MHz.

validity can be extended to \pm 110 MHz. F At frequencies below 3 GHz, the validity of tissue parameters (ϵ and σ) can be relaxed to \pm 10% if liquid compensation formula is applied to measured SAR values. At frequencies above 3 GHz, the validity of tissue parameters (ϵ and σ) is restricted to \pm 5%. The uncertainty is the RSS of the ConvF uncertainty for indicated target tissue parameters.

the ConvF uncertainty for indicated target tissue parameters.

Galpha/Depth are determined during calibration. SPEAG warrants that the remaining deviation due to the boundary effect after compensation is always less than ± 1% for frequencies below 3 GHz and below ± 2% for frequencies between 3-6 GHz at any distance larger than half the probe tip diameter from the boundary.

Frequency Response of E-Field (TEM-Cell:ifi110 EXX, Waveguide: R22)

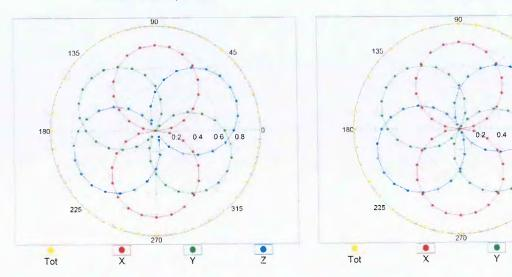


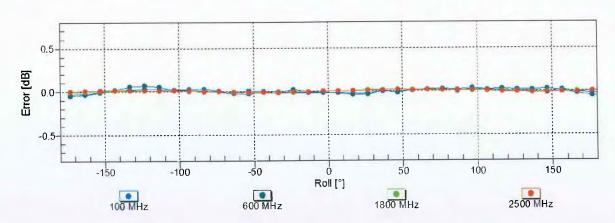
Uncertainty of Frequency Response of E-field: ± 6.3% (k=2)

Receiving Pattern (ϕ), $\vartheta = 0^{\circ}$



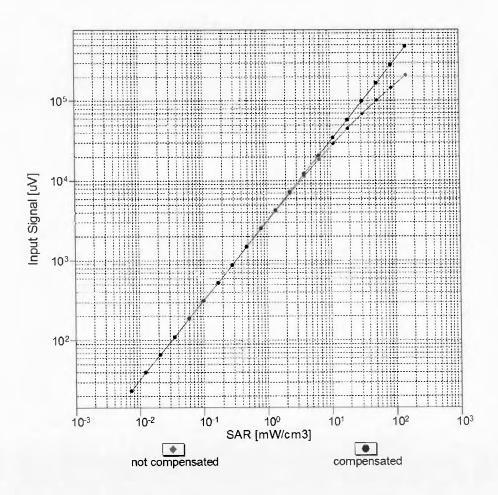
f=1800 MHz,R22

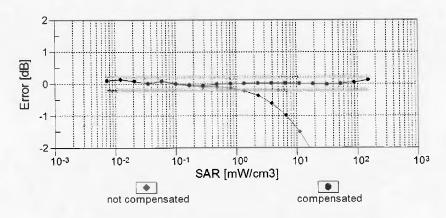




Uncertainty of Axial Isotropy Assessment: ± 0.5% (k=2)

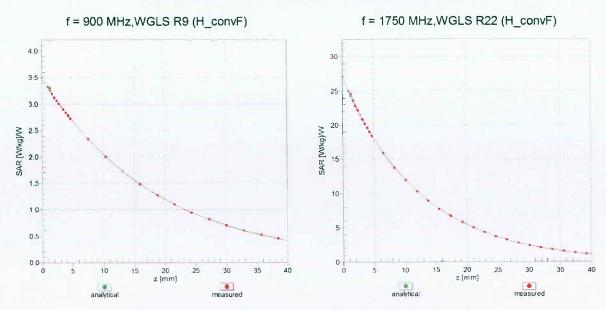
Dynamic Range f(SAR_{head}) (TEM cell , f_{eval}= 1900 MHz)



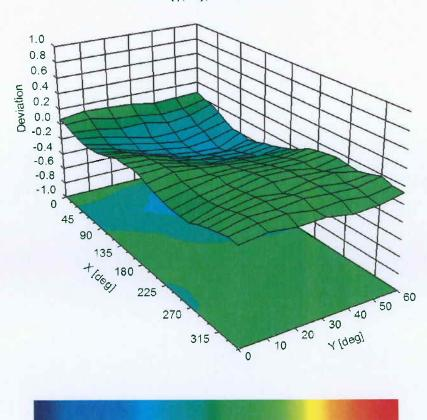


Uncertainty of Linearity Assessment: ± 0.6% (k=2)

Conversion Factor Assessment



Deviation from Isotropy in Liquid Error (φ, θ), f = 900 MHz



0.0

Uncertainty of Spherical Isotropy Assessment: ± 2.6% (k=2)

0.2

0.4

0.6

-0.4

-0.6

Certificate No: EX3-7335_Mar17

DASY/EASY - Parameters of Probe: EX3DV4 - SN:7335

Other Probe Parameters

Sensor Arrangement	Triangular
Connector Angle (°)	-3.4
Mechanical Surface Detection Mode	enabled
Optical Surface Detection Mode	disabled
Probe Overall Length	337 mm
Probe Body Diameter	10 mm
Tip Length	9 mm
Tip Diameter	2.5 mm
Probe Tip to Sensor X Calibration Point	1 mm
Probe Tip to Sensor Y Calibration Point	1 mm
Probe Tip to Sensor Z Calibration Point	1 mm
Recommended Measurement Distance from Surface	1.4 mm

Appendix: Modulation Calibration Parameters

UID	Communication System Name		A dB	B dB√μV	С	D dB	VR mV	Max Unc ^E (k=2)
0	CW	Х	0.00	0.00	1.00	0.00	143.4	± 3.5 %
		Υ	0.00	0.00	1.00		141.8	
40040		Z	0.00	0.00	1.00		144.4	
10010- CAA	SAR Validation (Square, 100ms, 10ms)	Х	2.25	64.08	9.19	10.00	20.0	± 9.6 %
		Υ	2.54	65.29	10.28		20.0	
		Z	3.31	69.15	12.46		20.0	
10011- CAB	UMTS-FDD (WCDMA)	Х	1.91	80.62	21.68	0.00	150.0	± 9.6 %
		Υ	1.07	67.91	15.74		150.0	
10010	1555 000 111 1115 1 1 1 1 1 1 1 1 1 1 1	Z	1.12	67.98	15.82		150.0	
10012- CAB	IEEE 802.11b WiFi 2.4 GHz (DSSS, 1 Mbps)	X	1.22	66.09	16.85	0.41	150.0	± 9.6 %
		Y	1.16	63.59	15.08		150.0	
10010	IFFE 000 44 - WIFE 0 4 OUT (DOOG	Z	1.19	63.73	15.35	4.10	150.0	
10013- CAB	IEEE 802.11g WiFi 2.4 GHz (DSSS- OFDM, 6 Mbps)	X	4.57	67.12	17.09	1.46	150.0	± 9.6 %
		Y	4.81	66.37	16.78	-	150.0	
10004	COM EDD (TDMA CMO)	Z	5.00	66.42	17.06	0.00	150.0	
10021- DAC	GSM-FDD (TDMA, GMSK)	X	5.00	73.03	14.15	9.39	50.0	± 9.6 %
		Y	6.09	75.82	15.88		50.0	
40000	ODDO EDD (TDMA OMOK TNO)	Z	100.00	113.89	27.69	0.55	50.0	0.00/
10023- DAC	GPRS-FDD (TDMA, GMSK, TN 0)	X	4.48	71.48	13.54	9.57	50.0	± 9.6 %
		Y	5.64	74.65	15.46		50.0	
10024-	GPRS-FDD (TDMA, GMSK, TN 0-1)	Z X	100.00 4.43	113.74 74.20	27.69 13.44	6.56	50.0 60.0	± 9.6 %
DAC		Y	5.27	76.49	14.96		60.0	
		Z	100.00	113.03	26.13		60.0	
10025- DAC	EDGE-FDD (TDMA, 8PSK, TN 0)	X	8.84	90.92	34.67	12.57	50.0	± 9.6 %
		Y	4.44	69.48	24.22		50.0	
		Z	10.76	98.15	38.94		50.0	
10026- DAC	EDGE-FDD (TDMA, 8PSK, TN 0-1)	X	7.61	87.60	30.37	9.56	60.0	± 9.6 %
		Υ	7.45	84.63	28.66		60.0	
		Z	11.90	97.27	34.52		60.0	
10027- DAC	GPRS-FDD (TDMA, GMSK, TN 0-1-2)	X	100.00	102.66	20.15	4.80	80.0	± 9.6 %
		Υ	9.13	83.39	16.39		80.0	
		Z	100.00	113.70	25.60		80.0	
10028- DAC	GPRS-FDD (TDMA, GMSK, TN 0-1-2-3)	X	100.00	103.99	20.09	3.55	100.0	± 9.6 %
		Υ	100.00	105.93	21.24		100.0	
		Z	100.00	115.49	25.66		100.0	
10029- DAC	EDGE-FDD (TDMA, 8PSK, TN 0-1-2)	X	4.76	77.75	25.44	7.80	80.0	± 9.6 %
		Y	4.98	76.74	24.52		80.0	
10030- CAA	IEEE 802.15.1 Bluetooth (GFSK, DH1)	Z	6.77 2.57	84.14 69.96	28.44 11.26	5.30	80.0 70.0	± 9.6 %
CAA		Y	3.81	73.91	13.47		70.0	
		Z	100.00	112.11	25.23		70.0	
10031- CAA	IEEE 802.15.1 Bluetooth (GFSK, DH3)	X	100.00	101.95	18.08	1.88	100.0	± 9.6 %
OFIFT		Y	100.00	104.41	19.44		100.0	
		Z	100.00	116.82	24.84		100.0	1

10032- CAA	IEEE 802.15.1 Bluetooth (GFSK, DH5)	Х	100.00	124.17	25.87	1.17	100.0	± 9.6 %
		Υ	100.00	111.11	21.37		100.0	
		Z	100.00	125.48	27.37		100.0	
10033- CAA	IEEE 802.15.1 Bluetooth (PI/4-DQPSK, DH1)	Х	3.27	72.32	14.91	5.30	70.0	± 9.6 %
		Υ	3.73	74.91	17.60		70.0	
		Z	10.09	93.08	25.77		70.0	
10034- CAA	IEEE 802.15.1 Bluetooth (PI/4-DQPSK, DH3)	X	1.84	69.91	12.72	1.88	100.0	± 9.6 %
OAA	DI IO)	Υ	1.85	70.04	14.85		100.0	
		Z	2.72	76.26	18.92		100.0	
10035- CAA	IEEE 802.15.1 Bluetooth (PI/4-DQPSK, DH5)	X	1.83	71.35	13.22	1.17	100.0	± 9.6 %
		Υ	1.54	69.00	14.37		100.0	
		Z	1.97	72.58	17.24		100.0	
10036- CAA	IEEE 802.15.1 Bluetooth (8-DPSK, DH1)	X	3.61	73.70	15.51	5.30	70.0	± 9.6 %
		Υ	4.13	76.55	18.30		70.0	
		Z	13.33	97.90	27.32		70.0	
10037- CAA	IEEE 802.15.1 Bluetooth (8-DPSK, DH3)	X	1.63	68.77	12.25	1.88	100.0	± 9.6 %
		Υ	1.77	69.54	14.61		100.0	
		Z	2.63	75.85	18.72		100.0	
10038- CAA	IEEE 802.15.1 Bluetooth (8-DPSK, DH5)	Х	1.92	72.12	13.67	1.17	100.0	± 9.6 %
		Y	1.54	69.24	14.58		100.0	-
		Z	1.98	72.93	17.49		100.0	
10039- CAB	CDMA2000 (1xRTT, RC1)	Х	100.00	117.14	25.91	0.00	150.0	± 9.6 %
		Y	2.17	74.59	16.89		150.0	
		Z	2.09	72.70	16.95		150.0	
10042- CAB	IS-54 / IS-136 FDD (TDMA/FDM, PI/4- DQPSK, Halfrate)	X	3.13	69.38	11.72	7.78	50.0	± 9.6 %
		Υ	4.12	72.49	13.59		50.0	
		Z	100.00	110.77	25.40		50.0	
10044- CAA	IS-91/EIA/TIA-553 FDD (FDMA, FM)	X	0.00	113.70	1.11	0.00	150.0	± 9.6 %
		Υ	0.00	96.36	0.52		150.0	
		Z	0.00	96.29	0.11		150.0	
10048- CAA	DECT (TDD, TDMA/FDM, GFSK, Full Slot, 24)	X	4.63	67.44	13.28	13.80	25.0	± 9.6 %
		Y	5.51	70.18	15.15		25.0	
		Z	14.64	85.67	21.46		25.0	
10049- CAA	DECT (TDD, TDMA/FDM, GFSK, Double Slot, 12)	X	4.47	69.97	13.14	10.79	40.0	± 9.6 %
		Υ	5.37	72.68	14.95		40.0	
		Z	20.66	92.46	22.48		40.0	
10056- CAA	UMTS-TDD (TD-SCDMA, 1.28 Mcps)	X	5.93	75.24	16.63	9.03	50.0	± 9.6 %
		Y	6.94	78.25	19.01		50.0	
		Z	18.18	96,36	26.63		50.0	
10058- DAC	EDGE-FDD (TDMA, 8PSK, TN 0-1-2-3)	X	3.75	73.54	22.98	6.55	100.0	± 9.6 %
		Y	3.96	72.88	22.23		100.0	
		Z	5.01	78.05	25.17		100.0	
10059- CAB	IEEE 802.11b WiFi 2.4 GHz (DSSS, 2 Mbps)	X	1.24	67.05	17.25	0.61	110.0	± 9.6 %
		Y	1.17	64.27	15.36		110.0	
		Z	1.23	64.76	15.91		110.0	
10060- CAB	IEEE 802.11b WiFi 2.4 GHz (DSSS, 5.5 Mbps)	Х	100.00	141.25	36.67	1.30	110.0	± 9.6 %
		Y	2.38	81.32	20.25		110.0	
		Z	10.92	105.10	28.24		110.0	

10061- CAB	IEEE 802.11b WiFi 2.4 GHz (DSSS, 11 Mbps)	X	2.58	79.76	21.59	2.04	110.0	± 9.6 %
		Y	1.86	72.17	18.19		110.0	
		Z	2.72	78.94	21.77		110.0	
10062- CAB	IEEE 802.11a/h WiFi 5 GHz (OFDM, 6 Mbps)	Х	4.41	67.29	16.73	0.49	100.0	± 9.6 %
		Y	4.65	66.54	16.40		100.0	
		Z	4.83	66.50	16.55		100.0	
10063- CAB	IEEE 802.11a/h WiFi 5 GHz (OFDM, 9 Mbps)	X	4.41	67.35	16.78	0.72	100.0	± 9.6 %
		Y	4.65	66.57	16.44		100.0	
		Z	4.85	66.58	16.64		100.0	
10064- CAB	IEEE 802.11a/h WiFi 5 GHz (OFDM, 12 Mbps)	X	4.62	67.46	16.91	0.86	100.0	± 9.6 %
		Y	4.93	66.82	16.64		100.0	
		Z	5.18	66.92	16.90		100.0	
10065- CAB	IEEE 802.11a/h WiFi 5 GHz (OFDM, 18 Mbps)	X	4.48	67.20	16.90	1.21	100.0	± 9.6 %
		Y	4.78	66.63	16.66		100.0	
		Z	5.03	66.80	16.97		100.0	
10066- CAB	IEEE 802.11a/h WiFi 5 GHz (OFDM, 24 Mbps)	X	4.48	67.11	16.97	1.46	100.0	± 9.6 %
		Y	4.79	66.59	16.77		100.0	
		Z	5.05	66.82	17.13		100.0	
10067- CAB	IEEE 802.11a/h WiFi 5 GHz (OFDM, 36 Mbps)	X	4.73	67.30	17.34	2.04	100.0	± 9.6 %
		Y	5.07	66.71	17.14		100.0	
		Z	5.32	66.85	17.51		100.0	
10068- CAB	IEEE 802.11a/h WiFi 5 GHz (OFDM, 48 Mbps)	Х	4.77	67.21	17.47	2.55	100.0	± 9.6 %
		Y	5.10	66.70	17.29		100.0	
		Z	5.40	67.07	17.80		100.0	
10069- CAB	IEEE 802.11a/h WiFi 5 GHz (OFDM, 54 Mbps)	Х	4.81	67.18	17.61	2.67	100.0	± 9.6 %
		Y	5.18	66.69	17.46		100.0	
		Z	5.48	66.97	17.96		100.0	9
10071- CAB	IEEE 802.11g WiFi 2.4 GHz (DSSS/OFDM, 9 Mbps)	Х	4.65	67.12	17.30	1.99	100.0	± 9.6 %
		Y	4.89	66.39	17.00		100.0	
		Z	5.09	66.50	17.35		100.0	
10072- CAB	IEEE 802.11g WiFi 2.4 GHz (DSSS/OFDM, 12 Mbps)	X	4.59	67.27	17.42	2.30	100.0	± 9.6 %
		Y	4.85	66.63	17.14		100.0	
		Z	5.09	66.86	17.56		100.0	
10073- CAB	IEEE 802.11g WiFi 2.4 GHz (DSSS/OFDM, 18 Mbps)	X	4.66	67.45	17.70	2.83	100.0	± 9.6 %
	2. 4	Υ	4.90	66.71	17.38		100.0	
		Z	5.13	66.97	17.86		100.0	
10074- CAB	IEEE 802.11g WiFi 2.4 GHz (DSSS/OFDM, 24 Mbps)	X	4.68	67.44	17.84	3.30	100.0	± 9.6 %
		Y	4.88	66.58	17.48		100.0	
		Z	5.09	66.83	18.00		100.0	
10075- CAB	IEEE 802.11g WiFi 2.4 GHz (DSSS/OFDM, 36 Mbps)	X	4.71	67.44	18.04	3.82	90.0	± 9.6 %
		Υ	4.91	66.66	17.74		90.0	
		Z	5.16	67.08	18.38		90.0	
10076- CAB	IEEE 802.11g WiFi 2.4 GHz (DSSS/OFDM, 48 Mbps)	X	4.76	67.33	18.20	4.15	90.0	± 9.6 %
		Y	4.93	66.46	17.84		90.0	
		Z	5.12	66.74	18.42		90.0	
10077-	IEEE 802.11g WiFi 2.4 GHz (DSSS/OFDM, 54 Mbps)	X	4.79	67.43	18.31	4.30	90.0	± 9.6 %
CAB	, ,				1			
CAB		Y	4.95	66.52	17.92		90.0	

10081- CAB	CDMA2000 (1xRTT, RC3)	X	4.88	86.39	17.86	0.00	150.0	± 9.6 %
		Υ	0.92	67.23	13.36		150.0	
		Z	1.01	67.21	14.15		150.0	
10082- CAB	IS-54 / IS-136 FDD (TDMA/FDM, PI/4- DQPSK, Fullrate)	X	0.67	60.00	4.06	4.77	80.0	± 9.6 %
OND	DQ: ON, Famatoy	Υ	0.63	59.17	4.21		80.0	
		Z	0.78	60.00	4.89		80.0	
10090- DAC	GPRS-FDD (TDMA, GMSK, TN 0-4)	X	4.34	73.95	13.36	6.56	60.0	± 9.6 %
		Υ	5.20	76.30	14.90		60.0	
		Z	100.00	113.05	26.16		60.0	
10097- CAB	UMTS-FDD (HSDPA)	Х	2.68	76.43	19.43	0.00	150.0	± 9.6 %
		Υ	1.89	68.21	16.06		150.0	
		Z	1.89	67.51	15.94		150.0	/
10098- CAB	UMTS-FDD (HSUPA, Subtest 2)	X	2.64	76.46	19.47	0.00	150.0	± 9.6 %
		Υ	1.85	68.16	16.02		150.0	
		Z	1.86	67.48	15.91		150.0	
10099- DAC	EDGE-FDD (TDMA, 8PSK, TN 0-4)	X	7.65	87.68	30.38	9.56	60.0	± 9.6 %
		Y	7.49	84.69	28.67		60.0	
101-1	1.55 500 500 500 500 500 500 500 500 500	Z	11.97	97.38	34.55	0.00	60.0	1000
10100- CAC	LTE-FDD (SC-FDMA, 100% RB, 20 MHz, QPSK)	X	3.41	73.66	18.75	0.00	150.0	± 9.6 %
		Y	3.19	70.69	16.97		150.0	
		Z	3.34	70.75	16.93	0.00	150.0	1000
10101- CAC	LTE-FDD (SC-FDMA, 100% RB, 20 MHz, 16-QAM)	X	3.22	69.02	16.98	0.00	150.0	± 9.6 %
		Υ	3.27	67.67	16.08		150.0	
		Z	3.41	67.74	16.13	0.00	150.0	. 0 0 0/
10102- CAC	LTE-FDD (SC-FDMA, 100% RB, 20 MHz, 64-QAM)	X	3.31	68.97	17.04	0.00	150.0	± 9.6 %
		Y	3.38	67.66	16.19		150.0	
		Z	3.51	67.65	16.20	0.00	150.0	
10103- CAC	LTE-TDD (SC-FDMA, 100% RB, 20 MHz, QPSK)	X	5.40	74.23	19.56	3.98	65.0	± 9.6 %
		Y	5.28	72.09	18.48		65.0	
		Z	6.22	74.66	19.98	0.00	65.0	. 0.00/
10104- CAC	LTE-TDD (SC-FDMA, 100% RB, 20 MHz, 16-QAM)	X	5.41	72.15	19.37	3.98	65.0	± 9.6 %
		Y	5.72	71.59	19.07		65.0	
10105-	LTE-TDD (SC-FDMA, 100% RB, 20	X	6.42 5.18	73.48 71.14	20.36	3.98	65.0 65.0	± 9.6 %
CAC	MHz, 64-QAM)	Y	5.29	69.92	18.61		65.0	
		Z	6.02	72.09	20.04		65.0	
10108- CAD	LTE-FDD (SC-FDMA, 100% RB, 10 MHz, QPSK)	X	2.97	73.48	18.83	0.00	150.0	± 9.6 %
0,10	mile, di ory	Y	2.79	69.92	16.81		150.0	
		Z	2.95	69.92	16.75		150.0	
10109- CAD	LTE-FDD (SC-FDMA, 100% RB, 10 MHz, 16-QAM)	X	2.91	69.64	17.12	0.00	150.0	± 9.6 %
		Y	2.93	67.59	16.02		150.0	
		Z	3.08	67.53	16.06		150.0	
10110- CAD	LTE-FDD (SC-FDMA, 100% RB, 5 MHz, QPSK)	Х	2.54	74.09	18.86	0.00	150.0	± 9.6 %
		Y	2.26	69.04	16.42		150.0	
		Z	2.42	68.95	16.43		150.0	
10111- CAD	LTE-FDD (SC-FDMA, 100% RB, 5 MHz, 16-QAM)	X	3.02	73.37	18.31	0.00	150.0	± 9.6 %
		Y	2.68	68.69	16.46		150.0	
		Z	2.77	68.05	16.35		150.0	

10112- CAD	LTE-FDD (SC-FDMA, 100% RB, 10 MHz, 64-QAM)	X	3.04	69.65	17.14	0.00	150.0	± 9.6 %
		Υ	3.06	67.59	16.08		150.0	
		Z	3.20	67.45	16.09		150.0	
10113- CAD	LTE-FDD (SC-FDMA, 100% RB, 5 MHz, 64-QAM)	X	3.15	73.31	18.31	0.00	150.0	± 9.6 %
		Y	2.83	68.84	16.59		150.0	
		Z	2.93	68.11	16.44		150.0	
10114- CAB	IEEE 802.11n (HT Greenfield, 13.5 Mbps, BPSK)	X	4.92	67.75	16.89	0.00	150.0	± 9.6 %
		Y	5.15	67.28	16.53		150.0	
		Z	5.26	67.10	16.48		150.0	
10115- CAB	IEEE 802.11n (HT Greenfield, 81 Mbps, 16-QAM)	Х	5.14	67.73	16.86	0.00	150.0	± 9.6 %
		Y	5.43	67.39	16.59		150.0	
		Z	5.63	67.41	16.64		150.0	
10116- CAB	IEEE 802.11n (HT Greenfield, 135 Mbps, 64-QAM)	Х	4.99	67.90	16.89	0.00	150.0	± 9.6 %
		Y	5.24	67.47	16.55	^	150.0	
		Z	5.39	67.37	16.54		150.0	
10117- CAB	IEEE 802.11n (HT Mixed, 13.5 Mbps, BPSK)	Х	4.89	67.62	16.85	0.00	150.0	± 9.6 %
		Υ	5.11	67.14	16.47		150.0	
		Z	5.27	67.13	16.51		150.0	
10118- CAB	IEEE 802.11n (HT Mixed, 81 Mbps, 16-QAM)	Х	5.20	67.89	16.94	0.00	150.0	± 9.6 %
		Y	5.52	67.60	16.70		150.0	
		Z	5.70	67.56	16.72		150.0	
10119- CAB	IEEE 802.11n (HT Mixed, 135 Mbps, 64-QAM)	X	5.00	67.94	16.92	0.00	150.0	± 9.6 %
		Y	5.22	67.42	16.53		150.0	
		Z	5.37	67.33	16.53		150.0	
10140- CAC	LTE-FDD (SC-FDMA, 100% RB, 15 MHz, 16-QAM)	X	3.33	69.02	16.95	0.00	150.0	± 9.6 %
		Y	3.41	67.66	16.10		150.0	
		Z	3.56	67.66	16.13		150.0	
10141- CAC	LTE-FDD (SC-FDMA, 100% RB, 15 MHz, 64-QAM)	X	3.46	69.20	17.14	0.00	150.0	± 9.6 %
		Y	3.54	67.77	16.28		150.0	
		Z	3.68	67.69	16.27		150.0	
10142- CAD	LTE-FDD (SC-FDMA, 100% RB, 3 MHz, QPSK)	Х	2.72	76.87	19.08	0.00	150.0	± 9.6 %
		Y	2.05	69.21	16.17		150.0	
		Z	2.20	68.89	16.25		150.0	
10143- CAD	LTE-FDD (SC-FDMA, 100% RB, 3 MHz, 16-QAM)	Х	3.44	76.58	18.20	0.00	150.0	± 9.6 %
		Y	2.58	69.73	16.30		150.0	
		Z	2.65	68.74	16.27		150.0	
10144- CAD	LTE-FDD (SC-FDMA, 100% RB, 3 MHz, 64-QAM)	Х	2.13	68.61	14.11	0.00	150.0	± 9.6 %
		Y	2.28	66.97	14.44		150.0	
		Z	2.48	66.91	14.94		150.0	
10145- CAD	LTE-FDD (SC-FDMA, 100% RB, 1.4 MHz, QPSK)	Х	0.62	60.75	6.92	0.00	150.0	± 9.6 %
		Y	1.29	65.95	12.31		150.0	
		Z	1.58	67.36	14.16		150.0	
10146- CAD	LTE-FDD (SC-FDMA, 100% RB, 1.4 MHz, 16-QAM)	X	0.70	60.00	5.25	0.00	150.0	± 9.6 %
		Y	1.55	63.89	10.20		150.0	
		Z	2.78	70.30	14.86	100	150.0	
10147- CAD	LTE-FDD (SC-FDMA, 100% RB, 1.4 MHz, 64-QAM)	X	0.71	60.00	5.30	0.00	150.0	± 9.6 %
CAD		1 1/	4.74	05.00	40.04		450.0	
		Y	1.71	65.06	10.94		150.0	

10149- CAC	LTE-FDD (SC-FDMA, 50% RB, 20 MHz, 16-QAM)	Х	2.93	69.74	17.18	0.00	150.0	± 9.6 %
		Υ	2.94	67.66	16.07		150.0	
		Z	3.08	67.59	16.11		150.0	
10150- CAC	LTE-FDD (SC-FDMA, 50% RB, 20 MHz, 64-QAM)	X	3.05	69.75	17.21	0.00	150.0	± 9.6 %
		Υ	3.07	67.65	16.13		150.0	
		Z	3.20	67.50	16.13		150.0	11 20
10151- CAC	LTE-TDD (SC-FDMA, 50% RB, 20 MHz, QPSK)	X	5.66	76.81	20.53	3.98	65.0	± 9.6 %
		Υ	5.51	74.26	19.43		65.0	
		Z	6.50	76.86	21.01		65.0	L_
10152- CAC	LTE-TDD (SC-FDMA, 50% RB, 20 MHz, 16-QAM)	Х	4.89	71.89	18.66	3.98	65.0	± 9.6 %
		Υ	5.21	71.24	18.60		65.0	
		Z	5.97	73.42	20.15		65.0	
10153- CAC	LTE-TDD (SC-FDMA, 50% RB, 20 MHz, 64-QAM)	Х	5.31	73.19	19.63	3.98	65.0	± 9.6 %
		Υ	5.56	72.22	19.41		65.0	
		Z	6.26	74.08	20.79		65.0	
10154- CAD	LTE-FDD (SC-FDMA, 50% RB, 10 MHz, QPSK)	Х	2.64	74.81	19.23	0.00	150.0	± 9.6 %
		Υ	2.32	69.56	16.74		150.0	
		Z	2.48	69.40	16.71		150.0	
10155- CAD	LTE-FDD (SC-FDMA, 50% RB, 10 MHz, 16-QAM)	Х	3.03	73.46	18.37	0.00	150.0	± 9.6 %
		Y	2.68	68.70	16.47		150.0	
		Z	2.77	68.05	16.35		150.0	
10156- CAD	LTE-FDD (SC-FDMA, 50% RB, 5 MHz, QPSK)	Х	2.92	78.86	19.18	0,00	150.0	± 9.6 %
		Y	1.91	69.47	16.04		150.0	1
		Z	2.07	69.14	16.24		150.0	
10157- CAD	LTE-FDD (SC-FDMA, 50% RB, 5 MHz, 16-QAM)	X	2.03	69.45	13.94	0.00	150.0	± 9.6 %
		Y	2.14	67.73	14.58		150.0	
		Z	2.32	67.56	15.12		150.0	
10158- CAD	LTE-FDD (SC-FDMA, 50% RB, 10 MHz, 64-QAM)	Х	3.17	73.50	18.41	0.00	150.0	± 9.6 %
		Y	2.84	68.91	16.64		150.0	
		Z	2.93	68.16	16.48		150.0	
10159- CAD	LTE-FDD (SC-FDMA, 50% RB, 5 MHz, 64-QAM)	Х	2.15	69.97	14.20	0.00	150.0	± 9.6 %
		Υ	2.27	68.31	14.92		150.0	
		Z	2.44	68.00	15.41		150.0	
10160- CAC	LTE-FDD (SC-FDMA, 50% RB, 15 MHz, QPSK)	Х	2.92	72.26	18.29	0.00	150.0	± 9.6 %
		Υ	2.79	68.94	16.54		150.0	
		Z	2.91	68.73	16.47		150.0	
10161- CAC	LTE-FDD (SC-FDMA, 50% RB, 15 MHz, 16-QAM)	X	2.96	69.95	17.15	0.00	150.0	± 9.6 %
		Υ	2.96	67.62	16.07		150.0	
		Z	3.10	67.39	16.08		150.0	
10162- CAC	LTE-FDD (SC-FDMA, 50% RB, 15 MHz, 64-QAM)	Х	3.08	70.22	17.29	0.00	150.0	± 9.6 %
		Υ	3.07	67.77	16.18		150.0	100
		Z	3.20	67.44	16.14		150.0	
10166- CAD	LTE-FDD (SC-FDMA, 50% RB, 1.4 MHz, QPSK)	X	2.76	67.88	18.53	3.01	150.0	± 9.6 %
		Υ	3.33	68.28	18.34		150.0	
		Z	3.78	69.36	19.12		150.0	
10167-	LTE-FDD (SC-FDMA, 50% RB, 1.4 MHz, 16-QAM)	X	2.99	69.88	18.68	3.01	150.0	± 9.6 %
CAD						1		-
CAD		Υ	3.89	70.49	18.55		150.0	

10168- CAD	LTE-FDD (SC-FDMA, 50% RB, 1.4 MHz, 64-QAM)	X	3.36	72.60	20.37	3.01	150.0	± 9.6 %
		Y	4.33	72.84	19.99		150.0	
		Z	5.17	74.37	20.86		150.0	
10169- CAC	LTE-FDD (SC-FDMA, 1 RB, 20 MHz, QPSK)	Х	2.16	65.58	17.47	3.01	150.0	± 9.6 %
		Y	2.65	67.09	17.81		150.0	
		Z	3.29	70.37	19.59		150.0	
10170-	LTE-FDD (SC-FDMA, 1 RB, 20 MHz,	X	2.43	69.40	19.32	3.01		10000/
CAC	16-QAM)					3.01	150.0	± 9.6 %
-		Υ	3.36	71.96	19.88		150.0	
40474	LTE EDD (OO EDIM A DD OO HILL	Z	4.81	77.35	22.23		150.0	
10171- AAC	LTE-FDD (SC-FDMA, 1 RB, 20 MHz, 64-QAM)	X	2.07	66.17	16.63	3.01	150.0	± 9.6 %
		Y	2.79	68.11	17.08		150.0	
		Z	3.89	72.84	19.41		150.0	
10172- CAC	LTE-TDD (SC-FDMA, 1 RB, 20 MHz, QPSK)	Х	2.91	73.67	21.04	6.02	65.0	± 9.6 %
		Y	3.96	75.37	21.30		65.0	
		Z	9.49	91.80	28.43		65.0	
10173- CAC	LTE-TDD (SC-FDMA, 1 RB, 20 MHz, 16-QAM)	X	3.53	75.87	19.99	6.02	65.0	± 9.6 %
		Y	5.57	79.03	20.98		65.0	
		Z	18.43	99.51	28.86		65.0	
10174-	LTE-TDD (SC-FDMA, 1 RB, 20 MHz,	X	2.81	71.86	17.80	6.02	65.0	± 9.6 %
CAC	64-QAM)					0.02		1 9.0 %
		Y	4.24	74.14	18.65		65.0	
10175	1 TE EDD (00 FDL) 1 DD 10111	Z	12.41	91.37	25.81		65.0	
10175- CAD	LTE-FDD (SC-FDMA, 1 RB, 10 MHz, QPSK)	X	2.14	65.35	17.24	3.01	150.0	± 9.6 %
		Y	2.62	66.80	17.55		150.0	
		Z	3.25	70.03	19.34		150.0	
10176- CAD	LTE-FDD (SC-FDMA, 1 RB, 10 MHz, 16-QAM)	Х	2.43	69.42	19.33	3.01	150.0	± 9.6 %
		Y	3.37	71.99	19.89		150.0	
		Z	4.82	77.38	22.24		150.0	
10177- CAF	LTE-FDD (SC-FDMA, 1 RB, 5 MHz, QPSK)	X	2.16	65.45	17.31	3.01	150.0	± 9.6 %
		Y	2.64	66.95	17.65		150.0	
		Z	3.28	70.20	19.44		150.0	
10178- CAD	LTE-FDD (SC-FDMA, 1 RB, 5 MHz, 16-QAM)	X	2.42	69.32	19.26	3.01	150.0	± 9.6 %
O/ ID	- Control	Y	3.34	71.77	19.76		150.0	3
		Z	4.75	77.05	22.08		150.0	
10179- CAD	LTE-FDD (SC-FDMA, 1 RB, 10 MHz, 64-QAM)	X	2.23	67.73	17.87	3.01	150.0	± 9.6 %
J/ (D	0 1 G0 WY)	Υ	3.04	69.86	18.32		150.0	
		Z	4.30	74.92	20.66		150.0	
10180- CAD	LTE-FDD (SC-FDMA, 1 RB, 5 MHz, 64-QAM)	X	2.07	66.16	16.61	3.01	150.0	± 9.6 %
J, (D	Sec 11VI)	Y	2.78	68.05	17.03		150.0	
		Z	3.87	72.73	19.34		150.0	
10181-	LTE-FDD (SC-FDMA, 1 RB, 15 MHz,	X	2.15	65.43	17.30	3.01	150.0	± 9.6 %
CAC	QPSK)					3.01		£ 9.0 %
		Y	2.64	66.93	17.65		150.0	
10182-	LTE-FDD (SC-FDMA, 1 RB, 15 MHz,	Z	3.27 2.42	70.19 69.30	19.43 19.25	3.01	150.0 150.0	± 9.6 %
CAC	16-QAM)	1,,	0.00	7,7-	40.75		450.0	-
		Y	3.33	71.75	19.75		150.0	
		Z	4.74	77.03	22.07		150.0	
10183- AAB	LTE-FDD (SC-FDMA, 1 RB, 15 MHz, 64-QAM)	X	2.06	66.14	16.60	3.01	150.0	± 9.6 %
		Y	2.78	68.03	17.02		150.0	
		Z						

10184- CAD	LTE-FDD (SC-FDMA, 1 RB, 3 MHz, QPSK)	X	2.16	65.47	17.32	3.01	150.0	± 9.6 %
		Y	2.65	66.97	17.67		150.0	
		Z	3.29	70.23	19.46		150.0	
10185- CAD	LTE-FDD (SC-FDMA, 1 RB, 3 MHz, 16-QAM)	X	2.43	69.36	19.29	3.01	150.0	± 9.6 %
0,10	Q IIII	Y	3.35	71.82	19.79		150.0	
		Z	4.76	77.11	22.11		150.0	
10100	LITE EDD (OO EDMA 4 DD OAM)					2.04		10000
10186- AAD	LTE-FDD (SC-FDMA, 1 RB, 3 MHz, 64-QAM)	X	2.07	66.19	16.63	3.01	150.0	± 9.6 %
		Υ	2.79	68.08	17.06		150.0	
		Z	3.89	72.78	19.37		150.0	
10187- CAD	LTE-FDD (SC-FDMA, 1 RB, 1.4 MHz, QPSK)	X	2.17	65.54	17.41	3.01	150.0	± 9.6 %
		Υ	2.65	67.02	17.73		150.0	
		Z	3.29	70.27	19.50		150.0	
10188- CAD	LTE-FDD (SC-FDMA, 1 RB, 1.4 MHz, 16-QAM)	X	2.48	69.81	19.61	3.01	150.0	± 9.6 %
		Y	3.45	72.46	20.19		150.0	
		Z	4.95	77.90	22.53		150.0	
10189- AAD	LTE-FDD (SC-FDMA, 1 RB, 1.4 MHz, 64-QAM)	X	2.10	66.49	16.88	3.01	150.0	± 9.6 %
7010	O : Ski tivij	Υ	2.85	68.46	17.33		150.0	
		Z	3.99	73.27	19.66		150.0	
40400	IEEE 802.11n (HT Greenfield, 6.5 Mbps,					0.00		+069/
10193- CAB	BPSK)	X	4.35	67.73	16.70	0.00	150.0	±9.6 %
		Υ	4.54	66.72	16.24		150.0	
		Z	4.69	66.52	16.26		150.0	
10194- CAB	IEEE 802.11n (HT Greenfield, 39 Mbps, 16-QAM)	X	4.47	67.88	16.81	0.00	150.0	± 9.6 %
		Υ	4.71	67.02	16.36		150.0	
		Ż	4.89	66.89	16.37		150.0	
10195- CAB	IEEE 802.11n (HT Greenfield, 65 Mbps, 64-QAM)	Х	4.50	67.86	16.80	0.00	150.0	± 9.6 %
O/ ID	O' GO WIN	Υ	4.75	67.05	16.38		150.0	
		Z	4.93	66.90	16.38		150.0	
10196- CAB	IEEE 802.11n (HT Mixed, 6.5 Mbps, BPSK)	X	4.33	67.69	16.67	0.00	150.0	± 9.6 %
OAD	Bi Gity	Y	4.54	66.77	16.25		150.0	
		Z	4.71	66.62	16.30		150.0	
10107	1555 000 44 (1554) 1 00 MI					0.00		. 0 0 0/
10197- CAB	IEEE 802.11n (HT Mixed, 39 Mbps, 16-QAM)	X	4.48	67.88	16.81	0.00	150.0	± 9.6 %
		Υ	4.72	67.04	16.37		150.0	
		Z	4.91	66.91	16.39		150.0	
10198- CAB	IEEE 802.11n (HT Mixed, 65 Mbps, 64-QAM)	X	4.49	67.85	16.80	0.00	150.0	± 9.6 %
		Υ	4.75	67.07	16.39		150.0	
		Z	4.94	66.92	16.39		150.0	
10219- CAB	IEEE 802.11n (HT Mixed, 7.2 Mbps, BPSK)	X	4.29	67.79	16.67	0.00	150.0	± 9.6 %
		Y	4.49	66.79	16.22		150.0	
		Z	4.66	66.64	16.26		150.0	
10220- CAB	IEEE 802.11n (HT Mixed, 43.3 Mbps, 16-QAM)	X	4.47	67.83	16.79	0.00	150.0	± 9.6 %
J, (D		Y	4.72	67.01	16.36		150.0	
		Z	4.72	66.91	16.38		150.0	
10221-	IEEE 802.11n (HT Mixed, 72.2 Mbps, 64-	X	4.50	67.80	16.79	0.00	150.0	± 9.6 %
CAB	QAM)	Y	A 70	66.00	16 27		150.0	
			4.76	66.99	16.37		150.0	
10000	JEEE 000 44 (1774)	Z	4.94	66.85	16.38	0.00	150.0	
10222- CAB	IEEE 802.11n (HT Mixed, 15 Mbps, BPSK)	X	4.88	67.64	16.84	0.00	150.0	± 9.6 %
		Y	5.09	67.15	16.47		150.0	
		Z	5.25	67.15	16.51		150.0	

10223- CAB	IEEE 802.11n (HT Mixed, 90 Mbps, 16-QAM)	X	5.09	67.68	16.86	0.00	150.0	± 9.6 %
		Y	5.39	67.34	16.58		150.0	
		Z	5.63	67.51	16.71		150.0	
10224- CAB	IEEE 802.11n (HT Mixed, 150 Mbps, 64-QAM)	X	4.92	67.80	16.85	0.00	150.0	± 9.6 %
		Y	5.13	67.26	16.45		150.0	
		Z	5.30	67.25	16.49		150.0	
10225- CAB	UMTS-FDD (HSPA+)	X	2.76	68.35	15.91	0.00	150.0	± 9.6 %
		Y	2.83	66.34	15.48		150.0	
		Z	2.95	66.05	15.63		150.0	
10226- CAA	LTE-TDD (SC-FDMA, 1 RB, 1.4 MHz, 16-QAM)	X	3.69	76.64	20.38	6.02	65.0	± 9.6 %
		Y	5.82	79.79	21.36		65.0	
		Z	19.83	100.94	29.39		65.0	
10227- CAA	LTE-TDD (SC-FDMA, 1 RB, 1.4 MHz, 64-QAM)	X	3.46	74.93	19.04	6.02	65.0	± 9.6 %
		Y	5.59	78.22	20.21		65.0	
		Z	15.99	95.58	27.16		65.0	
10228- CAA	LTE-TDD (SC-FDMA, 1 RB, 1.4 MHz, QPSK)	X	3.40	76.61	22.28	6.02	65.0	± 9.6 %
		Υ	4.92	79.45	22.94		65.0	
		Z	11.88	96.43	30.03		65.0	
10229- CAB	LTE-TDD (SC-FDMA, 1 RB, 3 MHz, 16-QAM)	X	3.55	75.94	20.02	6.02	65.0	± 9.6 %
		Y	5.61	79.11	21.02		65.0	
		Z	18.55	99.60	28.90		65.0	
10230- CAB	LTE-TDD (SC-FDMA, 1 RB, 3 MHz, 64-QAM)	Х	3.31	74.26	18.71	6.02	65.0	± 9.6 %
		Y	5.37	77.58	19.90		65.0	
		Z	15.06	94.46	26.74		65.0	
10231- CAB	LTE-TDD (SC-FDMA, 1 RB, 3 MHz, QPSK)	X	3.30	75.99	21.95	6.02	65.0	± 9.6 %
		Y	4.76	78.82	22.62		65.0	
		Z	11.36	95.47	29.64		65.0	
10232- CAC	LTE-TDD (SC-FDMA, 1 RB, 5 MHz, 16-QAM)	Х	3.55	75.93	20.02	6.02	65.0	± 9.6 %
		Y	5.60	79.09	21.02		65.0	
		Z	18.53	99.59	28.89		65.0	
10233- CAC	LTE-TDD (SC-FDMA, 1 RB, 5 MHz, 64-QAM)	X	3.31	74.24	18.70	6.02	65.0	± 9.6 %
		Y	5.36	77.56	19.89		65.0	
		Z	15.05	94.46	26.74		65.0	
10234- CAC	LTE-TDD (SC-FDMA, 1 RB, 5 MHz, QPSK)	X	3.22	75.47	21.61	6.02	65.0	± 9.6 %
		Y	4.63	78.23	22.28		65.0	
		Z	10.89	94.49	29.21		65.0	
10235- CAC	LTE-TDD (SC-FDMA, 1 RB, 10 MHz, 16-QAM)	X	3.55	75.95	20.03	6.02	65.0	± 9.6 %
		Y	5.60	79.10	21.02		65.0	
		Z	18.56	99.64	28.91		65.0	
10236- CAC	LTE-TDD (SC-FDMA, 1 RB, 10 MHz, 64-QAM)	X	3.33	74.33	18.73	6.02	65.0	± 9.6 %
		Y	5.40	77.64	19.92		65.0	
		Z	15.24	94.65	26.79		65.0	
10237- CAC	LTE-TDD (SC-FDMA, 1 RB, 10 MHz, QPSK)	X	3.30	76.00	21.96	6.02	65.0	± 9.6 %
		Y	4.76	78.84	22.63		65.0	
		Z	11.41	95.59	29.68		65.0	
10238-	LTE-TDD (SC-FDMA, 1 RB, 15 MHz, 16-QAM)	Х	3.54	75.91	20.01	6.02	65.0	± 9.6 %
CAC						-		_
CAC		Y	5.59	79.07	21.00		65.0	

10239- CAC	LTE-TDD (SC-FDMA, 1 RB, 15 MHz, 64-QAM)	X	3.30	74.22	18.69	6.02	65.0	± 9.6 %
		Υ	5.35	77.53	19.88		65.0	
		Z	15.02	94.45	26.74		65.0	
10240- CAC	LTE-TDD (SC-FDMA, 1 RB, 15 MHz, QPSK)	X	3.29	75.99	21.95	6.02	65.0	± 9.6 %
		Y	4.75	78.81	22.61		65.0	
		Z	11.36	95.52	29.65		65.0	
10241- CAA	LTE-TDD (SC-FDMA, 50% RB, 1.4 MHz, 16-QAM)	X	5.71	77.49	23.22	6.98	65.0	± 9.6 %
		Y	6.51	76.05	22.50		65.0	
		Z	8.12	79.96	25.07		65.0	
10242- CAA	LTE-TDD (SC-FDMA, 50% RB, 1.4 MHz, 64-QAM)	Х	5.19	75.70	22.39	6.98	65.0	± 9.6 %
		Y	5.80	73.73	21.41		65.0	
		Ζ	7.37	77.82	24.08		65.0	
10243- CAA	LTE-TDD (SC-FDMA, 50% RB, 1.4 MHz, QPSK)	Х	4.54	73.16	22.18	6.98	65.0	± 9.6 %
		Y	4.98	71.42	21.18		65.0	
		Z	5.96	74.47	23.47		65.0	C St W
10244- CAB	LTE-TDD (SC-FDMA, 50% RB, 3 MHz, 16-QAM)	Х	2.37	63.74	10.01	3.98	65.0	± 9.6 %
		Υ	3.98	69.07	14.75		65.0	
		Z	6.17	76.18	19.52		65.0	
10245- CAB	LTE-TDD (SC-FDMA, 50% RB, 3 MHz, 64-QAM)	X	2.37	63.53	9.86	3.98	65.0	± 9.6 %
		Y	3.96	68.78	14.57		65.0	
		Z	6.12	75.79	19.31		65.0	
10246- CAB	LTE-TDD (SC-FDMA, 50% RB, 3 MHz, QPSK)	X	2.53	67.20	12.60	3.98	65.0	± 9.6 %
		Y	3.78	71.66	16.38		65.0	
		Z	5.71	78.42	20.53		65.0	
10247- CAC	LTE-TDD (SC-FDMA, 50% RB, 5 MHz, 16-QAM)	X	3.23	67.66	13.63	3.98	65.0	± 9.6 %
		Y	4.16	70.21	16.44		65.0	
		Z	5.20	73.82	19.25		65.0	
10248- CAC	LTE-TDD (SC-FDMA, 50% RB, 5 MHz, 64-QAM)	Х	3.20	67.17	13.40	3.98	65.0	± 9.6 %
		Y	4.21	69.92	16.30		65.0	
		Z	5.27	73.48	19.08		65.0	
10249- CAC	LTE-TDD (SC-FDMA, 50% RB, 5 MHz, QPSK)	Х	4.05	73.92	17.06	3.98	65.0	± 9.6 %
		Υ	4.63	74.62	18.54		65.0	
		Z	6.40	80.09	21.80		65.0	
10250- CAC	LTE-TDD (SC-FDMA, 50% RB, 10 MHz, 16-QAM)	X	4.84	73.78	18.99	3.98	65.0	± 9.6 %
		Y	5.07	72.88	19.27		65.0	
		Z	5.87	75.25	21.06		65.0	
10251- CAC	LTE-TDD (SC-FDMA, 50% RB, 10 MHz, 64-QAM)	Х	4.45	71.26	17.46	3.98	65.0	± 9.6 %
		Y	4.94	71.27	18.21		65.0	
		Z	5.73	73.56	20.03		65.0	
10252- CAC	LTE-TDD (SC-FDMA, 50% RB, 10 MHz, QPSK)	Х	5.54	78.57	20.75	3.98	65.0	± 9.6 %
		Υ	5.25	75.58	19.90		65.0	
		Z	6.53	79.19	22.05		65.0	
10253- CAC	LTE-TDD (SC-FDMA, 50% RB, 15 MHz, 16-QAM)	X	4.82	71.54	18.33	3.98	65.0	± 9.6 %
		Υ	5.13	70.84	18.40		65.0	
		Z	5.79	72.74	19.91		65.0	
10254-	LTE-TDD (SC-FDMA, 50% RB, 15 MHz, 64-QAM)	X	5,17	72.59	19.12	3.98	65.0	± 9.6 %
CAC								
CAC		Y	5,45	71.73	19.12		65.0	

EX3DV4- SN:7335

10255- CAC	LTE-TDD (SC-FDMA, 50% RB, 15 MHz, QPSK)	X	5.43	76.24	20.37	3.98	65.0	± 9.6 %
		Υ	5.32	73.79	19.44		65.0	
		Z	6.19	76.18	21.00		65.0	
10256- CAA	LTE-TDD (SC-FDMA, 100% RB, 1.4 MHz, 16-QAM)	X	1.79	61.22	7.41	3.98	65.0	± 9.6 %
		Y	3.16	66.08	12.29		65.0	
		Z	5.30	73.85	17.70		65.0	
10257- CAA	LTE-TDD (SC-FDMA, 100% RB, 1.4 MHz, 64-QAM)	X	1.79	61.05	7.22	3.98	65.0	± 9.6 %
		Y	3.15	65.77	12.06		65.0	
		Z	5.24	73.31	17.38		65.0	
10258- CAA	LTE-TDD (SC-FDMA, 100% RB, 1.4 MHz, QPSK)	Х	1.77	62.85	9.16	3,98	65.0	± 9.6 %
		Y	2.97	68.15	13.94		65.0	
	وبماسال المراجعا المصاحبة أأما	Z	4.82	75.75	18.86		65.0	
10259- CAB	LTE-TDD (SC-FDMA, 100% RB, 3 MHz, 16-QAM)	Х	3.82	69.97	15.60	3.98	65.0	± 9.6 %
		Y	4.51	71.22	17.47		65.0	
		Z	5.47	74.31	19.88		65.0	
10260- CAB	LTE-TDD (SC-FDMA, 100% RB, 3 MHz, 64-QAM)	Х	3.84	69.72	15.47	3.98	65.0	± 9.6 %
		Y	4.57	71.09	17.42		65.0	
		Z	5.53	74.15	19.83		65.0	
10261- CAB	LTE-TDD (SC-FDMA, 100% RB, 3 MHz, QPSK)	Х	4.52	75.36	18.34	3.98	65.0	± 9.6 %
		Y	4.72	74.47	18.89		65.0	
		Z	6.17	78.98	21.67		65.0	
10262- CAC	LTE-TDD (SC-FDMA, 100% RB, 5 MHz, 16-QAM)	Х	4.82	73.67	18.93	3.98	65.0	± 9.6 %
		Y	5.06	72.83	19.23	100	65.0	
		Z	5.86	75.22	21.03		65.0	
10263- CAC	LTE-TDD (SC-FDMA, 100% RB, 5 MHz, 64-QAM)	X	4.44	71.24	17.46	3.98	65.0	± 9.6 %
	*	Y	4.93	71.25	18.20		65.0	
		Z	5.72	73.55	20.03		65.0	
10264- CAC	LTE-TDD (SC-FDMA, 100% RB, 5 MHz, QPSK)	Х	5.48	78.33	20.63	3.98	65.0	± 9.6 %
		Y	5.21	75.42	19.81		65.0	
		Z	6.49	79.05	21.98		65.0	
10265- CAC	LTE-TDD (SC-FDMA, 100% RB, 10 MHz, 16-QAM)	X	4.89	71.90	18.67	3.98	65.0	± 9.6 %
		Y	5.21	71.25	18.60		65.0	
		Z	5.96	73.42	20.15		65.0	
10266- CAC	LTE-TDD (SC-FDMA, 100% RB, 10 MHz, 64-QAM)	X	5.30	73.18	19.61	3.98	65.0	± 9.6 %
		Y	5.56	72.21	19.40		65.0	
		Z	6.26	74.07	20.78		65.0	
10267- CAC	LTE-TDD (SC-FDMA, 100% RB, 10 MHz, QPSK)	X	5.65	76.76	20.50	3.98	65.0	± 9.6 %
		Y	5.51	74.23	19.42		65.0	
		Z	6.49	76.82	20.99		65.0	
10268- CAC	LTE-TDD (SC-FDMA, 100% RB, 15 MHz, 16-QAM)	Х	5.59	72.28	19.49	3.98	65.0	± 9.6 %
		Y	5.90	71.57	19.19		65.0	
		Z	6.55	73.21	20.38		65.0	
10269- CAC	LTE-TDD (SC-FDMA, 100% RB, 15 MHz, 64-QAM)	Х	5.62	72.00	19.39	3.98	65.0	± 9.6 %
		Y	5.91	71.27	19.12		65.0	
		Z	6.50	72.78	20.26		65.0	
10270- CAC	LTE-TDD (SC-FDMA, 100% RB, 15 MHz, QPSK)	Х	5.69	74.53	19.87	3.98	65.0	± 9.6 %
		Y	5.73	72.77	19.00		65.0	

10274- CAB	UMTS-FDD (HSUPA, Subtest 5, 3GPP Rel8.10)	Х	2.73	69.79	16.41	0.00	150.0	± 9.6 %
		Υ	2.62	66.74	15.42		150.0	
		Z	2.68	66.26	15.46		150.0	
10275- CAB	UMTS-FDD (HSUPA, Subtest 5, 3GPP Rel8.4)	X	2.29	76.47	19.57	0.00	150.0	± 9.6 %
		Y	1.66	68.38	15.92		150.0	
		Z	1.73	68.17	15.93		150.0	
10277- CAA	PHS (QPSK)	X	1.93	60.22	5.57	9.03	50.0	± 9.6 %
		Υ	2.40	61.61	7.32		50.0	
		Z	2.77	63.51	9.19		50.0	
10278- CAA	PHŠ (QPŠK, BW 884MHz, Rolloff 0.5)	X	2.77	63.48	9.22	9.03	50.0	± 9.6 %
		Υ	3.79	67.78	12.97		50.0	
		Z	7.20	78.98	19.24		50.0	
10279- CAA	PHS (QPSK, BW 884MHz, Rolloff 0.38)	Х	2.81	63.58	9.32	9.03	50.0	± 9.6 %
		Υ	3.88	68.01	13.13		50.0	
		Z	7.43	79.32	19.41	1	50.0	
10290- AAB	CDMA2000, RC1, SO55, Full Rate	X	2.14	75.12	14.42	0.00	150.0	± 9.6 %
		Υ	1.58	70.07	14.69		150.0	
		Z	1.73	69.87	15.45		150.0	
10291- AAB	CDMA2000, RC3, SO55, Full Rate	X	3.36	82.58	16.73	0.00	150.0	± 9.6 %
		Υ	0.89	66.96	13.20		150.0	
		Z	0.99	66.95	14.01		150.0	
10292- AAB	CDMA2000, RC3, SO32, Full Rate	X	100.00	124.22	28.03	0.00	150.0	± 9.6 %
		Υ	1.31	73.18	16.45		150.0	
		Z	1.22	70.96	16.32	1	150.0	
10293- AAB	CDMA2000, RC3, SO3, Full Rate	Х	100.00	132.00	31.43	0.00	150.0	± 9.6 %
		Y	2.91	84.96	21.37		150.0	
		Z	1.68	75.90	18.88		150.0	
10295- AAB	CDMA2000, RC1, SO3, 1/8th Rate 25 fr.	X	9.32	79.85	18.75	9.03	50.0	± 9.6 %
		Υ	6.57	76.75	19.63		50.0	
		Z	7.73	81.94	23.45		50.0	
10297- AAB	LTE-FDD (SC-FDMA, 50% RB, 20 MHz, QPSK)	Х	3.00	73.67	18.93	0.00	150.0	± 9.6 %
		Υ	2.80	70.04	16.88		150.0	
		Z	2.96	70.01	16.81		150.0	
10298- AAC	LTE-FDD (SC-FDMA, 50% RB, 3 MHz, QPSK)	X	1.55	70.14	13.47	0.00	150.0	± 9.6 %
		Υ	1.65	68.54	14.61		150.0	Time to
		Z	1.85	68.72	15.43		150.0	
10299- AAC	LTE-FDD (SC-FDMA, 50% RB, 3 MHz, 16-QAM)	X	0.93	60.94	7.26	0.00	150.0	± 9.6 %
		Υ	2.07	66.77	12.68		150.0	
		Z	3.21	71.69	16.18		150.0	
10300- AAC	LTE-FDD (SC-FDMA, 50% RB, 3 MHz, 64-QAM)	X	0.79	59.43	5.66	0.00	150.0	± 9.6 %
		Υ	1.68	63.54	10.33		150.0	
		Z	2.49	67.23	13.45		150.0	
10301- AAA	IEEE 802.16e WiMAX (29:18, 5ms, 10MHz, QPSK, PUSC)	Х	4.28	65.97	17.44	4.17	50.0	± 9.6 %
		Y	4.55	64.77	17.15		50.0	
		Z	4.98	65.39	17.71		50.0	
10302- AAA	IEEE 802.16e WiMAX (29:18, 5ms,	X	4.73	66.47	18.10	4.96	50.0	± 9.6 %
10302- AAA	10MHz, QPSK, PUSC, 3 CTRL symbols)	1						
		Y	5.06	65.55	17.93		50.0	

10303- AAA	IEEE 802.16e WiMAX (31:15, 5ms, 10MHz, 64QAM, PUSC)	X	4.52	66.23	17.93	4.96	50.0	± 9.6 %
		Υ	4.81	65.16	17.75		50.0	
		Z	5.20	65.69	18.32		50.0	
10304- AAA	IEEE 802.16e WiMAX (29:18, 5ms, 10MHz, 64QAM, PUSC)	X	4.35	66.25	17.55	4.17	50.0	± 9.6 %
		Y	4.62	65.09	17.29		50.0	
		Z	4.97	65.43	17.72		50.0	
10305- AAA	IEEE 802.16e WiMAX (31:15, 10ms, 10MHz, 64QAM, PUSC, 15 symbols)	X	4.19	68.79	19.10	6.02	35.0	± 9.6 %
		Y	4.27	66.75	19.14		35.0	
		Z	4.62	67.38	20.17		35.0	
10306- AAA	IEEE 802.16e WiMAX (29:18, 10ms, 10MHz, 64QAM, PUSC, 18 symbols)	X	4.37	67.36	18.83	6.02	35.0	± 9.6 %
		Y	4.59	65.81	18.75		35.0	
		Z	4.93	66.36	19.58		35.0	
10307- AAA	IEEE 802.16e WiMAX (29:18, 10ms, 10MHz, QPSK, PUSC, 18 symbols)	Х	4.28	67.46	18.76	6.02	35.0	± 9.6 %
		Y	4.49	65.99	18.73		35.0	
		Z	4.85	66.66	19.62		35.0	
10308- AAA	IEEE 802.16e WiMAX (29:18, 10ms, 10MHz, 16QAM, PUSC)	X	4.27	67.74	18.95	6.02	35.0	± 9.6 %
		Y	4.46	66.17	18.86		35.0	
		Z	4.81	66.78	19.72		35.0	
10309- AAA	IEEE 802.16e WiMAX (29:18, 10ms, 10MHz, 16QAM, AMC 2x3, 18 symbols)	Х	4.38	67.37	18.90	6.02	35.0	± 9.6 %
		Y	4.63	65.99	18.87		35.0	
		Z	5.03	66.68	19.77		35.0	
10310- AAA	IEEE 802.16e WiMAX (29:18, 10ms, 10MHz, QPSK, AMC 2x3, 18 symbols)	Х	4.34	67.50	18.87	6.02	35.0	± 9.6 %
		Y	4.54	65.88	18.73		35.0	
		Z	4.88	66.41	19.55		35.0	
10311- AAB	LTE-FDD (SC-FDMA, 100% RB, 15 MHz, QPSK)	Х	3.35	72.22	18.25	0.00	150.0	± 9.6 %
		Y	3.17	69.33	16.52		150.0	
		Z	3.32	69.32	16.45		150.0	
10313- AAA	iDEN 1:3	Х	2.62	69.53	14.19	6.99	70.0	± 9.6 %
		Y	2.46	67.80	13.53		70.0	
		Z	3.47	72.73	16.21		70.0	
10314- AAA	iDEN 1:6	X	4.47	77.31	19.86	10.00	30.0	± 9.6 %
		Υ	3.24	71.67	17.78		30.0	
		Z	4.68	78.53	21.22		30.0	
10315- AAB	IEEE 802.11b WiFi 2.4 GHz (DSSS, 1 Mbps, 96pc duty cycle)	X	1.16	66.65	17.26	0.17	150.0	± 9.6 %
		Y	1.08	63.70	15.19		150.0	
		Z	1.10	63.64	15.29		150.0	
10316- AAB	IEEE 802.11g WiFi 2.4 GHz (ERP- OFDM, 6 Mbps, 96pc duty cycle)	X	4.32	67.37	16.58	0.17	150.0	± 9.6 %
		Y	4.56	66.58	16.21		150.0	
		Z	4.74	66.53	16.34		150.0	
10317- AAB	IEEE 802.11a WiFi 5 GHz (OFDM, 6 Mbps, 96pc duty cycle)	X	4.32	67.37	16.58	0.17	150.0	± 9.6 %
		Y	4.56	66.58	16.21		150.0	
		Z	4.74	66.53	16.34		150.0	
10400- AAC	IEEE 802.11ac WiFi (20MHz, 64-QAM, 99pc duty cycle)	X	4.40	67.80	16.75	0.00	150.0	± 9.6 %
		Y	4.70	67.05	16.34		150.0	
		Z	4.90	66.96	16.37		150.0	
10401- AAC	IEEE 802.11ac WiFi (40MHz, 64-QAM, 99pc duty cycle)	X	5.04	67.27	16.60	0.00	150.0	± 9.6 %
		Y	5.41	67.23	16.49		150.0	
		Z	5.53	67.03			150.0	

10402- AAC	IEEE 802.11ac WiFi (80MHz, 64-QAM, 99pc duty cycle)	X	5.43	67.90	16.82	0.00	150.0	± 9.6 %
		Y	5.65	67.53	16.51		150.0	
		Z	5.83	67.57	16.57		150.0	
10403- AAB	CDMA2000 (1xEV-DO, Rev. 0)	X	2.14	75.12	14.42	0.00	115.0	± 9.6 %
		Y	1.58	70.07	14.69		115.0	
		Z	1.73	69.87	15.45		115.0	
10404- AAB	CDMA2000 (1xEV-DO, Rev. A)	Х	2.14	75.12	14.42	0.00	115.0	± 9.6 %
		Y	1.58	70.07	14.69		115.0	
		Z	1.73	69.87	15.45		115.0	
10406- AAB	CDMA2000, RC3, SO32, SCH0, Full Rate	X	100.00	121.96	28.45	0.00	100.0	± 9.6 %
		Υ	10.15	92.22	22.90		100.0	
		Z	97.54	123.38	31.50		100.0	
10410- AAB	LTE-TDD (SC-FDMA, 1 RB, 10 MHz, QPSK, UL Subframe=2,3,4,7,8,9)	X	1.51	69.77	13.42	3.23	80.0	± 9.6 %
		Y	2.66	72.82	15.13		80.0	
		Z	73.28	116.82	29.23		80.0	
10415- AAA	IEEE 802.11b WiFi 2.4 GHz (DSSS, 1 Mbps, 99pc duty cycle)	Х	1.10	66.19	17.04	0.00	150.0	± 9.6 %
		Y	1.03	63.24	14.91		150.0	
		Z	1.03	62.98	14.82		150.0	
10416- AAA	IEEE 802.11g WiFi 2.4 GHz (ERP- OFDM, 6 Mbps, 99pc duty cycle)	X	4.33	67.63	16.74	0.00	150.0	± 9.6 %
		Y	4.54	66.75	16.30		150.0	
		Z	4.69	66.55	16.30		150.0	
10417- AAA	IEEE 802.11a/h WiFi 5 GHz (OFDM, 6 Mbps, 99pc duty cycle)	X	4.33	67.63	16.74	0.00	150.0	± 9.6 %
		Υ	4.54	66.75	16.30		150.0	
		Z	4.69	66.55	16.30		150.0	
10418- AAA	IEEE 802.11g WiFi 2.4 GHz (DSSS- OFDM, 6 Mbps, 99pc duty cycle, Long preambule)	X	4.33	67.91	16.84	0.00	150.0	± 9.6 %
		Υ	4.54	66.92	16.33		150.0	
		Z	4.68	66.69	16.30		150.0	
10419- AAA	IEEE 802.11g WiFi 2.4 GHz (DSSS- OFDM, 6 Mbps, 99pc duty cycle, Short preambule)	X	4.35	67.81	16.81	0.00	150.0	± 9.6 %
		Y	4.56	66.86	16.33		150.0	
		Z	4.70	66.65	16.31		150.0	
10422- AAA	IEEE 802.11n (HT Greenfield, 7.2 Mbps, BPSK)	X	4.44	67.72	16.79	0.00	150.0	± 9.6 %
7501		Y	4.67	66.85	16.34		150.0	
		Z	4.83	66.66	16.33		150.0	
10423- AAA	IEEE 802.11n (HT Greenfield, 43.3 Mbps, 16-QAM)	X	4.55	67.96	16.86	0.00	150.0	± 9.6 %
, , , , ,		Y	4.83	67.16	16.45	1	150.0	
		Z	5.04	67.05	16.47		150.0	
10424- AAA	IEEE 802.11n (HT Greenfield, 72.2 Mbps, 64-QAM)	X	4.49	67.91	16.85	0.00	150.0	± 9.6 %
		Y	4.75	67.11	16.42		150.0	
		Z	4.94	66.98	16.43		150.0	
10425- AAA	IEEE 802.11n (HT Greenfield, 15 Mbps, BPSK)	X	5.07	67.75	16.87	0.00	150.0	± 9.6 %
		Y	5.36	67.39	16.58		150.0	
		Z	5.51	67.31	16.59		150.0	
10426- AAA	IEEE 802.11n (HT Greenfield, 90 Mbps, 16-QAM)	X	5.11	67.91	16.95	0.00	150.0	± 9.6 %
		Y	5.37	67.43	16.60		150.0	
		Z	5.53	67.35				1
		1 4		07.33	16.60		150.0	

10427- AAA	IEEE 802.11n (HT Greenfield, 150 Mbps, 64-QAM)	Х	5.08	67.70	16.84	0.00	150.0	± 9.6 %
		Y	5.38	67.40	16.58		150.0	
		Z	5.55	67.36	16.60		150.0	
10430- AAA	LTE-FDD (OFDMA, 5 MHz, E-TM 3.1)	X	5.30	77.71	20.59	0.00	150.0	± 9.6 %
		Y	4.45	71.93	18.79		150.0	
		Z	4.37	69.92	18.08		150.0	
10431- AAA	LTE-FDD (OFDMA, 10 MHz, E-TM 3.1)	Х	3.98	68.64	16.74	0.00	150.0	± 9.6 %
		Y	4.22	67.34	16.31		150.0	
		Z	4.43	67.10	16.37		150.0	
10432- AAA	LTE-FDD (OFDMA, 15 MHz, E-TM 3.1)	Х	4.27	68.19	16.84	0.00	150.0	± 9.6 %
		Y	4.52	67.18	16.38		150.0	
		Z	4.72	67.01	16.40		150.0	
10433- AAA	LTE-FDD (OFDMA, 20 MHz, E-TM 3.1)	X	4.51	67.96	16.87	0.00	150.0	± 9.6 %
		Y	4.77	67.15	16.44		150.0	
		Z	4.96	67.03	16.46		150.0	
10434- AAA	W-CDMA (BS Test Model 1, 64 DPCH)	Х	6.00	79.91	20.70	0.00	150.0	± 9.6 %
		Υ	4.63	73.06	18.86		150.0	
		Z	4.45	70.62	18.08		150.0	
10435- AAB	LTE-TDD (SC-FDMA, 1 RB, 20 MHz, QPSK, UL Subframe=2,3,4,7,8,9)	Х	1.47	69.39	13.20	3.23	80.0	± 9.6 %
		Υ	2.61	72.50	14.96		80.0	
		Z	65.38	115.10	28.78		80.0	
10447- AAA	LTE-FDD (OFDMA, 5 MHz, E-TM 3.1, Clipping 44%)	X	3.27	68.88	15.58	0.00	150.0	± 9.6 %
		Y	3.52	67.41	15.64		150.0	
		Z	3.75	67.14	15.90		150.0	
10448- AAA	LTE-FDD (OFDMA, 10 MHz, E-TM 3.1, Clippin 44%)	Х	3.86	68.47	16.65	0.00	150.0	± 9.6 %
		Y	4.06	67.12	16.18		150.0	
		Z	4.25	66.87	16.23		150.0	
10449- AAA	LTE-FDD (ÖFDMA, 15 MHz, E-TM 3.1, Cliping 44%)	Х	4.13	68.06	16.77	0.00	150.0	± 9.6 %
		Y	4.34	67.02	16.28		150.0	
		Z	4.50	66.83	16.30		150.0	
10450- AAA	LTE-FDD (OFDMA, 20 MHz, E-TM 3.1, Clipping 44%)	X	4.33	67.77	16.76	0.00	150.0	± 9.6 %
		Y	4.53	66.92	16.30		150.0	
		Z	4.68	66.77	16.31		150.0	
10451- AAA	W-CDMA (BS Test Model 1, 64 DPCH, Clipping 44%)	X	3.00	68.29	14.55	0.00	150.0	± 9.6 %
		Y	3.41	67.59	15.25		150.0	
		Z	3.68	67.42	15.67		150.0	
10456- AAA	IEEE 802.11ac WiFi (160MHz, 64-QAM, 99pc duty cycle)	X	6.14	68.57	17.17	0.00	150.0	± 9.6 %
		Υ	6.23	67.93	16.72		150.0	
		Z	6.37	67.95	16.77		150.0	
10457- AAA	UMTS-FDD (DC-HSDPA)	X	3.73	66.47	16.52	0.00	150.0	± 9.6 %
		Υ	3.81	65.39	16.01		150.0	
		Z	3.87	65.19	16.03		150.0	
10458- AAA	CDMA2000 (1xEV-DO, Rev. B, 2 carriers)	X	2.42	65.32	12.27	0.00	150.0	± 9.6 %
		Υ	3.21	66.82	14.57		150.0	
		Z	3.49	66.69	15.20		150.0	
10459- AAA	CDMA2000 (1xEV-DO, Rev. B, 3 carriers)	X	3.73	65.30	14.50	0.00	150.0	± 9.6 %
		Y	4.38	65.46	15.70		150.0	
			7.00	00.40	10.70	-	100.0	

10460- AAA	UMTS-FDD (WCDMA, AMR)	X	2.54	89.75	25.79	0.00	150.0	± 9.6 %
MM		Y	0.94	68.89	16.70		150.0	
		Z	0.94					
10461- AAA	LTE-TDD (SC-FDMA, 1 RB, 1.4 MHz, QPSK, UL Subframe=2,3,4,7,8,9)	X	0.93	68.56 65.39	16.58 12.57	3.29	150.0 80.0	± 9.6 %
	Q. 011, 02 Gabilatilo 2,6,11,11,6,6/	Υ	1.42	66.44	13.39		80.0	-
		Z	39.25	111.08	28.72		80.0	
10462- AAA	LTE-TDD (SC-FDMA, 1 RB, 1.4 MHz, 16-QAM, UL Subframe=2,3,4,7,8,9)	×	0.65	60.00	5.93	3.23	80.0	± 9.6 %
		Υ	0.90	60.00	7.56		80.0	
		Z	2.79	69.91	13.22		80.0	
10463- AAA	LTE-TDD (SC-FDMA, 1 RB, 1.4 MHz, 64-QAM, UL Subframe=2,3,4,7,8,9)	×	0.71	60.00	5.23	3.23	80.0	± 9.6 %
		Y	0.92	60.00	7.09		80.0	
		Z	1.76	64.63	10.59		80.0	
10464- AAA	LTE-TDD (SC-FDMA, 1 RB, 3 MHz, QPSK, UL Subframe=2,3,4,7,8,9)	X	0.72	62.65	10.61	3.23	80.0	± 9.6 %
		Y	1.21	64.66	12.07		80.0	
		Z	32.05	106.47	26.89		80.0	
10465- AAA	LTE-TDD (SC-FDMA, 1 RB, 3 MHz, 16- QAM, UL Subframe=2,3,4,7,8,9)	Х	0.65	60.00	5.86	3.23	80.0	± 9.6 %
		Y	0.90	60.00	7.50		80.0	
10100		Z	2.35	68.11	12.45		80.0	
10466- AAA	LTE-TDD (SC-FDMA, 1 RB, 3 MHz, 64- QAM, UL Subframe=2,3,4,7,8,9)	X	0.72	60.00	5.19	3.23	80.0	± 9.6 %
		Y	0.93	60.00	7.04		80.0	
10467-	LTE-TDD (SC-FDMA, 1 RB, 5 MHz,	Z X	1.62 0.73	63.78 62.96	10.16 10.81	3.23	80.0	± 9.6 %
AAB	QPSK, UL Subframe=2,3,4,7,8,9)	Υ	1.23	64.00	40.00		00.0	
		Z	38.27	64.88	12.20 27.54		80.0	
10468- AAB	LTE-TDD (SC-FDMA, 1 RB, 5 MHz, 16- QAM, UL Subframe=2,3,4,7,8,9)	X	0.65	60.00	5.89	3.23	80.0	± 9.6 %
		Υ	0.90	60.00	7.51		80.0	
		Z	2.44	68.50	12.62		80.0	
10469- AAB	LTE-TDD (SC-FDMA, 1 RB, 5 MHz, 64- QAM, UL Subframe=2,3,4,7,8,9)	X	0.72	60.00	5.19	3.23	80.0	± 9.6 %
		Υ	0.92	60.00	7.04		80.0	
		Z	1.62	63.80	10.16		80.0	
10470- AAB	LTE-TDD (SC-FDMA, 1 RB, 10 MHz, QPSK, UL Subframe=2,3,4,7,8,9)	Х	0.73	62.95	10.79	3.23	80.0	± 9.6 %
		Υ	1.22	64.86	12.19		80.0	
		Z	38.60	109.11	27.57		80.0	
10471- AAB	LTE-TDD (SC-FDMA, 1 RB, 10 MHz, 16-QAM, UL Subframe=2,3,4,7,8,9)	X	0.65	60.00	5.87	3.23	80.0	± 9.6 %
		Υ	0.90	60.00	7.50		80.0	
10472-	LTE-TDD (SC-FDMA, 1 RB, 10 MHz, 64-	Z X	2.42 0.72	68.43	12.57 5.17	3.23	80.0	± 9.6 %
AAB	QAM, UL Subframe=2,3,4,7,8,9)		0					
		Y	0.92	60.00	7.03		80.0	
40470	LITE TOD (OC EDNA 4 DD 45 ML)	Z	1.61	63.75	10.12	0.00	80.0	
10473- AAB	LTE-TDD (SC-FDMA, 1 RB, 15 MHz, QPSK, UL Subframe=2,3,4,7,8,9)	X	0.73	62.93	10.78	3.23	80.0	± 9.6 %
		Y	1.22	64.85	12.18		80.0	
10474- AAB	LTE-TDD (SC-FDMA, 1 RB, 15 MHz, 16-	Z	38.53 0.65	109.06	27.54 5.87	3.23	80.0	± 9.6 %
AAD	QAM, UL Subframe=2,3,4,7,8,9)	Y	0.90	60.00	7.50		90.0	
		Z	2.41	68.37	12.55		80.0	
40475	LTE-TDD (SC-FDMA, 1 RB, 15 MHz, 64-	X	0.72	60.00	5.17	3.23	80.0	± 9.6 %
10475- AAB								
AAB	QAM, UL Subframe=2,3,4,7,8,9)	Y	0.92	60.00	7.03		80.0	1

10477- AAB	LTE-TDD (SC-FDMA, 1 RB, 20 MHz, 16-QAM, UL Subframe=2,3,4,7,8,9)	X	0.65	60.00	5.84	3.23	80.0	± 9.6 %
		Υ	0.90	60.00	7.48		80.0	
		Z	2.33	68.03	12.40		80.0	
10478- AAB	LTE-TDD (SC-FDMA, 1 RB, 20 MHz, 64-QAM, UL Subframe=2,3,4,7,8,9)	X	0.72	60.00	5.16	3.23	80.0	± 9.6 %
		Y	0.92	60.00	7.02		80.0	
		Z	1.60	63.67	10.08		80.0	
10479- AAA	LTE-TDD (SC-FDMA, 50% RB, 1.4 MHz, QPSK, UL Subframe=2,3,4,7,8,9)	Х	2.60	73.11	16.40	3.23	80.0	± 9.6 %
		Y	2.51	69.02	15.69		80.0	
		Z	4.48	77.28	20.49		80.0	
10480- AAA	LTE-TDD (SC-FDMA, 50% RB, 1.4 MHz, 16-QAM, UL Subframe=2,3,4,7,8,9)	Х	1.12	61.23	8.97	3.23	80.0	± 9.6 %
		Y	2.29	65.45	12.59		80.0	
		Z	5.35	76.22	18.55		80.0	
10481- AAA	LTE-TDD (SC-FDMA, 50% RB, 1.4 MHz, 64-QAM, UL Subframe=2,3,4,7,8,9)	X	0.99	60.00	7.90	3.23	80.0	± 9.6 %
		Y	2.08	64.04	11.61		80.0	
		Z	4.86	74.36	17.53		80.0	
10482- AAA	LTE-TDD (SC-FDMA, 50% RB, 3 MHz, QPSK, UL Subframe=2,3,4,7,8,9)	X	1.21	62.35	10.12	2.23	80.0	± 9.6 %
		Υ	1.90	65.53	13.44		80.0	
		Z	2.94	70.98	17.08		80.0	
10483- AAA	LTE-TDD (SC-FDMA, 50% RB, 3 MHz, 16-QAM, UL Subframe=2,3,4,7,8,9)	Х	1.20	60.00	7.62	2.23	80.0	± 9.6 %
		Y	2.14	63.79	11.86		80.0	
		Z	4.12	72.30	17.29		80.0	
10484- AAA	LTE-TDD (SC-FDMA, 50% RB, 3 MHz, 64-QAM, UL Subframe=2,3,4,7,8,9)	Х	1.23	60.00	7.62	2.23	80.0	± 9.6 %
		Y	2.14	63.54	11.75		80.0	
		Z	4.03	71.71	17.07		80.0	
10485- AAB	LTE-TDD (SC-FDMA, 50% RB, 5 MHz, QPSK, UL Subframe=2,3,4,7,8,9)	X	2.35	70.09	15.39	2.23	80.0	± 9.6 %
		Y	2.28	67.44	15.28		80.0	
		Z	3.16	71.66	17.99		80.0	
10486- AAB	LTE-TDD (SC-FDMA, 50% RB, 5 MHz, 16-QAM, UL Subframe=2,3,4,7,8,9)	Х	1.85	63.85	11.61	2.23	80.08	± 9.6 %
		Y	2.48	65.54	13.94		80.0	
		Z	3.20	68.52	16.35		80.0	1
10487- AAB	LTE-TDD (SC-FDMA, 50% RB, 5 MHz, 64-QAM, UL Subframe=2,3,4,7,8,9)	X	1.84	63.44	11.37	2.23	80.0	± 9.6 %
		Y	2.51	65.35	13.85		80.0	
		Z	3.23	68.27	16.24		80.0	
10488- AAB	LTE-TDD (SC-FDMA, 50% RB, 10 MHz, QPSK, UL Subframe=2,3,4,7,8,9)	X	2.97	71.82	17.85	2.23	80.0	± 9.6 %
		Υ	2.77	68.15	16.35		80.0	
		Z	3.55	71.32	18.24		80.0	
10489- AAB	LTE-TDD (SC-FDMA, 50% RB, 10 MHz, 16-QAM, UL Subframe=2,3,4,7,8,9)	X	2.96	68.51	16.12	2.23	80.0	± 9.6 %
		Y	2.98	66.38	15.63		80.0	
		Z	3.48	68.10	17.03		80.0	
10490- AAB	LTE-TDD (SC-FDMA, 50% RB, 10 MHz, 64-QAM, UL Subframe=2,3,4,7,8,9)	X	3.01	68.27	16.01	2.23	80.0	± 9.6 %
		Y	3.09	66.36	15.65		80.0	
		Z	3.58	67.96	16.99		80.0	
10491- AAB	LTE-TDD (SC-FDMA, 50% RB, 15 MHz, QPSK, UL Subframe=2,3,4,7,8,9)	X	3.19	70.30	17.61	2.23	80.0	± 9.6 %
	340	Y	3.16	67.78	16.38		80.0	
		Z	3.81	70.15	17.82		80.0	
10492- AAB	LTE-TDD (SC-FDMA, 50% RB, 15 MHz, 16-QAM, UL Subframe=2,3,4,7,8,9)	X	3.31	67.91	16.53	2.23	80.0	± 9.6 %
	3-3-3-3-3-3-4	Y	3.41	66.28	15.95		80.0	

	Y	-						
10493- AAB	LTE-TDD (SC-FDMA, 50% RB, 15 MHz, 64-QAM, UL Subframe=2,3,4,7,8,9)	X	3.36	67.76	16.45	2.23	80.0	± 9.6 %
		Y	3.49	66.25	15.96		80.0	
		Z	3.93	67.51	17.00		80.0	
10494- AAB	LTE-TDD (SC-FDMA, 50% RB, 20 MHz, QPSK, UL Subframe=2,3,4,7,8,9)	X	3.43	71.54	18.09	2.23	80.0	± 9.6 %
		Y	3.31	68.73	16.65		80.0	
		Z	4.12	71.66	18.26		80.0	
10495- AAB	LTE-TDD (SC-FDMA, 50% RB, 20 MHz, 16-QAM, UL Subframe=2,3,4,7,8,9)	Х	3.34	68.15	16.80	2.23	80.0	± 9.6 %
		Y	3.42	66.56	16.11		80.0	
		Z	3.89	68.06	17.21		80.0	
10496- AAB	LTE-TDD (SC-FDMA, 50% RB, 20 MHz, 64-QAM, UL Subframe=2,3,4,7,8,9)	X	3.42	67.96	16.75	2.23	80.0	± 9.6 %
		Y	3.52	66.45	16.11		80.0	
		Z	3.97	67.81	17.14		80.0	
	LTE-TDD (SC-FDMA, 100% RB, 1.4 MHz, QPSK, UL Subframe=2,3,4,7,8,9)	X	0.92	60.00	7.24	2.23	80.0	± 9.6 %
		Y	1.42	62.36	10.91		80.0	
		Z	2.38	68.47	15.36		80.0	
10498- AAA	LTE-TDD (SC-FDMA, 100% RB, 1.4 MHz, 16-QAM, UL Subframe=2,3,4,7,8,9)	X	1.12	60.00	5.97	2.23	80.0	± 9.6 %
		Y	1.37	60.00	8.68		80.0	
		Z	2.22	64.77	12.76		80.0	
10499- AAA	LTE-TDD (SC-FDMA, 100% RB, 1.4 MHz, 64-QAM, UL Subframe=2,3,4,7,8,9)	X	1.15	60.00	5.79	2.23	80.0	± 9.6 %
		Y	1.39	60.00	8.55		80.0	
		Z	2.21	64.40	12.46		80.0	
10500- AAA	LTE-TDD (SC-FDMA, 100% RB, 3 MHz, QPSK, UL Subframe=2,3,4,7,8,9)	X	2.66	71.13	16.51	2,23	80.0	± 9.6 %
		Y	2.47	67.63	15.68		80.0	
		Z	3.26	71.16	17.97		80.0	
10501- AAA	LTE-TDD (SC-FDMA, 100% RB, 3 MHz, 16-QAM, UL Subframe=2,3,4,7,8,9)	X	2.37	66.30	13.62	2.23	80.0	± 9.6 %
		Y	2.70	65.99	14.65		80.0	
		Z	3.32	68.31	16.59		80.0	
10502- AAA	LTE-TDD (SC-FDMA, 100% RB, 3 MHz, 64-QAM, UL Subframe=2,3,4,7,8,9)	X	2.37	65.97	13.37	2.23	80.0	± 9.6 %
		Y	2.76	65.95	14.58		80.0	
		Z	3.39	68.21	16.51		80.0	
10503- AAB	LTE-TDD (SC-FDMA, 100% RB, 5 MHz, QPSK, UL Subframe=2,3,4,7,8,9)	X	2.93	71.58	17.73	2.23	80.0	± 9.6 %
		Y	2.74	68.00	16.27		80.0	
		Z	3.51	71.16	18.16		80.0	
10504- AAB	LTE-TDD (SC-FDMA, 100% RB, 5 MHz, 16-QAM, UL Subframe=2,3,4,7,8,9)	Х	2.94	68.37	16.04	2.23	80.0	± 9.6 %
		Y	2.97	66.30	15.58		80.0	
		Z	3.46	68.04	16.98		80.0	
10505- AAB	LTE-TDD (SC-FDMA, 100% RB, 5 MHz, 64-QAM, UL Subframe=2,3,4,7,8,9)	X	2.99	68.15	15.93	2.23	80.0	± 9.6 %
		Y	3.07	66.28	15.60		80.0	
		Z	3.56	67.89	16.94		80.0	
10506- AAB	LTE-TDD (SC-FDMA, 100% RB, 10 MHz, QPSK, UL Subframe=2,3,4,7,8,9)	X	3.40	71.38	18.00	2.23	80.0	± 9.6 %
		Y	3.29	68.62	16.58		80.0	
		Z	4.10	71.55	18.19		80.0	
10507- AAB	LTE-TDD (SC-FDMA, 100% RB, 10 MHz, 16-QAM, UL Subframe=2,3,4,7,8,9)	X	3.33	68.08	16.76	2.23	80.0	± 9.6 %
	Oubilalio-2,0,4,7,0,07							
	Odbitatio-2,0,4,7,0,0)	Y	3.41	66.50	16.07	J	80.0	

10508- AAB	LTE-TDD (SC-FDMA, 100% RB, 10 MHz, 64-QAM, UL Subframe=2,3,4,7,8,9)	X	3.41	67.88	16.69	2.23	80.0	± 9.6 %
		Y	3.51	66.39	16.06		80.0	
		Z	3.96	67.76	17.10		80.0	
10509- AAB	LTE-TDD (SC-FDMA, 100% RB, 15 MHz, QPSK, UL Subframe=2,3,4,7,8,9)	X	3.78	70.27	17.65	2.23	80.0	± 9.6 %
		Y	3.76	68.30	16.50		80.0	
		Z	4.44	70.49	17.75		80.0	
10510- AAB	LTE-TDD (SC-FDMA, 100% RB, 15 MHz, 16-QAM, UL Subframe=2,3,4,7,8,9)	X	3.78	67.69	16.87	2.23	80.0	± 9.6 %
		Υ	3.93	66.63	16.28		80.0	
		Z	4.38	67.95	17.20		80.0	
10511- AAB	LTE-TDD (SC-FDMA, 100% RB, 15 MHz, 64-QAM, UL Subframe=2,3,4,7,8,9)	X	3.85	67.55	16.83	2.23	80.0	± 9.6 %
		Y	4.01	66.49	16.27		80.0	
		Z	4.43	67.68	17.14		80.0	
10512- AAB	LTE-TDD (SC-FDMA, 100% RB, 20 MHz, QPSK, UL Subframe=2,3,4,7,8,9)	Х	3.87	71.37	17.97	2.23	80.0	± 9.6 %
		Υ	3.77	69.17	16.71		80.0	
		Z	4.62	72.02	18.23		80.0	
10513- AAB	LTE-TDD (SC-FDMA, 100% RB, 20 MHz, 16-QAM, UL Subframe=2,3,4,7,8,9)	X	3.67	67.78	16.93	2.23	80.0	± 9.6 %
		Y	3.80	66.74	16.31		80.0	
		Z	4.27	68.26	17.31		80.0	
10514- AAB	LTE-TDD (SC-FDMA, 100% RB, 20 MHz, 64-QAM, UL Subframe=2,3,4,7,8,9)	X	3.72	67.48	16.84	2.23	80.0	± 9.6 %
		Y	3.85	66.49	16.26		80.0	
		Z	4.28	67.82	17.19		80.0	
10515- AAA	IEEE 802.11b WiFi 2.4 GHz (DSSS, 2 Mbps, 99pc duty cycle)	X	1.07	66.69	17.31	0.00	150.0	± 9.6 %
A		Y	0.99	63.43	14.98		150.0	
		Z	1.00	63.17	14.89		150.0	
10516- AAA	IEEE 802.11b WiFi 2.4 GHz (DSSS, 5.5 Mbps, 99pc duty cycle)	X	19.03	142.28	42.21	0.00	150.0	± 9.6 %
		Y	0.63	71.12	18.03		150.0	
		Z	0.66	71.26	17.94		150.0	
10517- AAA	IEEE 802.11b WiFi 2.4 GHz (DSSS, 11 Mbps, 99pc duty cycle)	X	1.06	72.16	19.91	0.00	150.0	± 9.6 %
		Y	0.85	65.45	15.72		150.0	
10518- AAA	IEEE 802.11a/h WiFi 5 GHz (OFDM, 9 Mbps, 99pc duty cycle)	Z	0.86 4.33	65.29 67.79	15.63 16.76	0.00	150.0 150.0	± 9.6 %
. 4 4 1		Y	4.54	66.83	16.28		150.0	
		Z	4.69	66.63	16.29		150.0	
10519- AAA	IEEE 802.11a/h WiFi 5 GHz (OFDM, 12 Mbps, 99pc duty cycle)	X	4.45	67.91	16.82	0.00	150.0	± 9.6 %
		Y	4.72	67.05	16.39		150.0	
		Z	4.91	66.93	16.43		150.0	
10520- AAA	IEEE 802.11a/h WiFi 5 GHz (OFDM, 18 Mbps, 99pc duty cycle)	Х	4.32	67.87	16.76	0.00	150.0	± 9.6 %
		Y	4.57	67.01	16.32		150.0	
		Z	4.76	66.91	16.35		150.0	
10521- AAA	IEEE 802.11a/h WiFi 5 GHz (OFDM, 24 Mbps, 99pc duty cycle)	X	4.25	67.82	16.74	0.00	150.0	± 9.6 %
		Y	4.50	67.01	16.31		150.0	
		Z	4.69	66.91	16.34		150.0	
10522- AAA	IEEE 802.11a/h WiFi 5 GHz (OFDM, 36 Mbps, 99pc duty cycle)	X	4.28	67.87	16.79	0.00	150.0	± 9.6 %
		Y	4.56	67.11	16.40		150.0	
		Z	4.74	66.88	16.37		150.0	

EX3DV4-SN:7335

10523- AAA	IEEE 802.11a/h WiFi 5 GHz (OFDM, 48 Mbps, 99pc duty cycle)	X	4.26	68.10	16.84	0.00	150.0	± 9.6 %
		Y	4.45	66.99	16.26		150.0	
		Z	4.61	66.78	16.23		150.0	
10524- AAA	IEEE 802.11a/h WiFi 5 GHz (OFDM, 54 Mbps, 99pc duty cycle)	Х	4.25	67.94	16.85	0.00	150.0	± 9.6 %
		Y	4.51	67.02	16.36		150.0	
		Z	4.69	66.84	16.36		150.0	
10525- AAA	IEEE 802.11ac WiFi (20MHz, MCS0, 99pc duty cycle)	X	4.32	67.13	16.51	0.00	150.0	± 9.6 %
		Y	4.50	66.09	15.97		150.0	
		Z	4.64	65.87	15.94		150.0	
10526- AAA	IEEE 802.11ac WiFi (20MHz, MCS1, 99pc duty cycle)	X	4.42	67.35	16.60	0.00	150.0	± 9.6 %
		Y	4.66	66.44	16.10		150.0	
		Z	4.85	66.28	16.09		150.0	
10527- AAA	IEEE 802.11ac WiFi (20MHz, MCS2, 99pc duty cycle)	X	4.37	67.36	16.56	0.00	150.0	± 9.6 %
		Y	4.59	66.41	16.05		150.0	
		Z	4.76	66.25	16.05		150.0	
10528- AAA	IEEE 802.11ac WiFi (20MHz, MCS3, 99pc duty cycle)	Х	4.38	67.36	16.59	0.00	150.0	± 9.6 %
		Y	4.60	66.42	16.08		150.0	
		Z	4.78	66.27	16.08		150.0	
10529- AAA	IEEE 802.11ac WiFi (20MHz, MCS4, 99pc duty cycle)	X	4.38	67.36	16.59	0.00	150.0	± 9.6 %
		Y	4.60	66.42	16.08		150.0	
		Z	4.78	66.27	16.08		150.0	
10531- AAA	IEEE 802.11ac WiFi (20MHz, MCS6, 99pc duty cycle)	X	4.33	67.36	16.55	0.00	150.0	± 9.6 %
		Y	4.59	66.52	16.09		150.0	
		Z	4.79	66.42	16.11		150.0	
10532- AAA	IEEE 802.11ac WiFi (20MHz, MCS7, 99pc duty cycle)	X	4.23	67.26	16.51	0.00	150.0	± 9.6 %
		Y	4.45	66.37	16.02		150.0	
		Z	4.64	66.29	16.05		150.0	
10533- AAA	IEEE 802.11ac WiFi (20MHz, MCS8, 99pc duty cycle)	X	4.38	67.49	16.61	0.00	150.0	± 9.6 %
		Y	4.61	66.48	16.07		150.0	
		Z	4.79	66.29	16.06		150.0	
10534- AAA	IEEE 802.11ac WiFi (40MHz, MCS0, 99pc duty cycle)	Х	4.91	67.03	16.51	0.00	150.0	± 9.6 %
		Y	5.14	66.49	16.12		150.0	
		Z	5.29	66.44	16.13		150.0	
10535- AAA	IEEE 802.11ac WiFi (40MHz, MCS1, 99pc duty cycle)	X	4.94	67.12	16.56	0.00	150.0	± 9.6 %
		Y	5.20	66.67	16.20		150.0	
		Z	5.36	66.57	16.19		150.0	
10536- AAA	IEEE 802.11ac WiFi (40MHz, MCS2, 99pc duty cycle)	X	4.85	67.18	16.56	0.00	150.0	± 9.6 %
		Y	5.07	66.63	16.16		150.0	
		Z	5.23	66.56	16.17		150.0	
10537- AAA	IEEE 802.11ac WiFi (40MHz, MCS3, 99pc duty cycle)	X	4.93	67.22	16.58	0.00	150.0	± 9.6 %
		Y	5.13	66.59	16.15		150.0	
		Z	5.30	66.54	16.16		150.0	
10538- AAA	IEEE 802.11ac WiFi (40MHz, MCS4, 99pc duty cycle)	X	4.96	67.07	16.54	0.00	150.0	± 9.6 %
		Y	5.22	66.60	16.19		150.0	
		Z	5.41	66.62	16.23		150.0	
10540- AAA	IEEE 802.11ac WiFi (40MHz, MCS6, 99pc duty cycle)	X	4.90	67.04	16.55	0.00	150.0	± 9.6 %
		Y	5.15	66.61	16.21		150.0	
			0.10	00.01	10.21			

10541- AAA	IEEE 802.11ac WiFi (40MHz, MCS7, 99pc duty cycle)	X	4.90	67.01	16.51	0.00	150.0	± 9.6 %
		Y	5.12	66.49	16.14		150.0	
		Z	5.30	66.47	16.18		150.0	
10542- AAA	IEEE 802.11ac WiFi (40MHz, MCS8, 99pc duty cycle)	X	5.03	67.06	16.55	0.00	150.0	± 9.6 %
		Y	5.28	66.56	16.19		150.0	
		Z	5.44	66.51	16.21		150.0	
10543- AAA	IEEE 802.11ac WiFi (40MHz, MCS9, 99pc duty cycle)	X	5.11	67.15	16.62	0.00	150.0	± 9.6 %
		Y	5.35	66.58	16.22		150.0	
		Z	5.53	66.52	16.23		150.0	
10544- AAA	IEEE 802.11ac WiFi (80MHz, MCS0, 99pc duty cycle)	X	5.27	66.98	16.43	0.00	150.0	± 9.6 %
		Y	5.45	66.60	16.11		150.0	
		Z	5.57	66.55	16.12		150.0	
10545- AAA	IEEE 802.11ac WiFi (80MHz, MCS1, 99pc duty cycle)	X	5.43	67.40	16.60	0.00	150.0	± 9.6 %
		Y	5.64	67.01	16.27		150.0	
		Z	5.78	66.95	16.26		150.0	
10546- AAA	IEEE 802.11ac WiFi (80MHz, MCS2, 99pc duty cycle)	X	5.29	67.09	16.46	0.00	150.0	± 9.6 %
		Y	5.51	66.79	16.18		150.0	
		Z	5.67	66.84	16.22		150.0	
10547- AAA	IEEE 802.11ac WiFi (80MHz, MCS3, 99pc duty cycle)	X	5.40	67.30	16.56	0.00	150.0	± 9.6 %
, , , ,		Y	5.58	66.84	16.19		150.0	
		Z	5.76	66.90	16.25		150.0	
10548- AAA	IEEE 802.11ac WiFi (80MHz, MCS4, 99pc duty cycle)	X	5.46	67.69	16.73	0.00	150.0	± 9.6 %
		Y	5.80	67.68	16.58		150.0	
		Z	6.07	67.98	16.76		150.0	
10550- AAA	IEEE 802.11ac WiFi (80MHz, MCS6, 99pc duty cycle)	X	5.38	67.41	16.63	0.00	150.0	± 9.6 %
		Y	5.54	66.83	16.20		150.0	
		Z	5.69	66.78	16.20		150.0	
10551- AAA	IEEE 802.11ac WiFi (80MHz, MCS7, 99pc duty cycle)	Х	5.27	67.02	16.40	0.00	150.0	± 9.6 %
		Y	5.55	66.86	16.18		150.0	
		Z	5.71	66.88	16.21		150.0	
10552- AAA	IEEE 802.11ac WiFi (80MHz, MCS8, 99pc duty cycle)	X	5.28	67.16	16.47	0.00	150.0	± 9.6 %
		Y	5.47	66.68	16.10		150.0	
		Z	5.61	66.64	16.11		150.0	
10553- AAA	IEEE 802.11ac WiFi (80MHz, MCS9, 99pc duty cycle)	X	5.32	67.04	16.43	0.00	150.0	± 9.6 %
		Υ	5.54	66.70	16.14		150.0	
		Z	5.70	66.69	16.16		150.0	
10554- AAA	IEEE 1602.11ac WiFi (160MHz, MCS0, 99pc duty cycle)	X	5.70	67.24	16.46	0.00	150.0	± 9.6 %
		Υ	5.86	66.96	16.20		150.0	
		Z	5.97	66.93	16.22		150.0	
10555- AAA	IEEE 1602.11ac WiFi (160MHz, MCS1, 99pc duty cycle)	Х	5.77	67.41	16.53	0.00	150.0	± 9.6 %
		Y	5.98	67.24	16.32		150.0	
		Z	6.13	67.27	16.36		150.0	
10556- AAA	IEEE 1602.11ac WiFi (160MHz, MCS2, 99pc duty cycle)	X	5.82	67.57	16.60	0.00	150.0	± 9.6 %
		Y	6.01	67.29	16.34		150.0	
		Z	6.13	67.28	16.36		150.0	
10557- AAA	IEEE 1602.11ac WiFi (160MHz, MCS3, 99pc duty cycle)	X	5.77	67.43	16.55	0.00	150.0	± 9.6 %
		Y	5.97	67.19	16.30		150.0	
		Z	6.12	67.25	-	1	150.0	

EX3DV4- SN:7335 March 15, 2017

10558- AAA	IEEE 1602.11ac WiFi (160MHz, MCS4, 99pc duty cycle)	X	5.74	67.39	16.55	0.00	150.0	± 9.6 %
		Υ	6.02	67.35	16.40		150.0	
		Z	6.18	67.44	16.47		150.0	
10560- AAA	IEEE 1602.11ac WiFi (160MHz, MCS6, 99pc duty cycle)	X	5.78	67.37	16.57	0.00	150.0	± 9.6 %
		Y	6.01	67.20	16.36		150.0	
		Z	6.18	67.27	16.43		150.0	
10561- AAA	IEEE 1602.11ac WiFi (160MHz, MCS7, 99pc duty cycle)	X	5.72	67.35	16.60	0.00	150.0	± 9.6 %
		Y	5.94	67.17	16.38		150.0	
		Z	6.09	67.22	16.44		150.0	
10562- AAA	IEEE 1602.11ac WiFi (160MHz, MCS8, 99pc duty cycle)	Х	5.75	67.48	16.66	0.00	150.0	± 9.6 %
		Y	6.04	67.51	16.55		150.0	
		Z	6.25	67.72	16.69		150.0	
10563- AAA	IEEE 1602.11ac WiFi (160MHz, MCS9, 99pc duty cycle)	X	5.87	67.51	16.64	0.00	150.0	± 9.6 %
		Y	6.20	67.59	16.55		150.0	
		Z	6.55	68.16	16.86		150.0	
10564- AAA	IEEE 802.11g WiFi 2.4 GHz (DSSS- OFDM, 9 Mbps, 99pc duty cycle)	X	4.61	67.60	16.76	0.46	150.0	± 9.6 %
		Υ	4.85	66.83	16.38		150.0	
		Z	5.02	66.74	16.45		150.0	
10565- AAA	IEEE 802.11g WiFi 2.4 GHz (DSSS- OFDM, 12 Mbps, 99pc duty cycle)	X	4.79	68.02	17.08	0.46	150.0	± 9.6 %
		Y	5.08	67.29	16.71		150.0	
		Z	5.29	67.22	16.78		150.0	
10566- AAA	IEEE 802.11g WiFi 2.4 GHz (DSSS- OFDM, 18 Mbps, 99pc duty cycle)	X	4.63	67.82	16.88	0,46	150.0	± 9.6 %
		Y	4.91	67.12	16.52		150.0	
		Z	5.11	67.08	16.60		150.0	
10567- AAA	IEEE 802.11g WiFi 2.4 GHz (DSSS- OFDM, 24 Mbps, 99pc duty cycle)	X	4.69	68.30	17.32	0.46	150.0	± 9.6 %
		Y	4.94	67.55	16.91		150.0	
		Z	5.13	67.44	16.92		150.0	
10568- AAA	IEEE 802.11g WiFi 2.4 GHz (DSSS- OFDM, 36 Mbps, 99pc duty cycle)	X	4.48	67.36	16.50	0.46	150.0	± 9.6 %
		Y	4.81	66.84	16.24		150.0	
		Z	5.02	66.80	16.35		150.0	
10569- AAA	IEEE 802.11g WiFi 2.4 GHz (DSSS- OFDM, 48 Mbps, 99pc duty cycle)	Х	4.70	68.66	17.52	0.46	150.0	± 9.6 %
		Y	4.90	67.66	16.97		150.0	
		Z	5.06	67.43	16.93		150.0	
10570- AAA	IEEE 802.11g WiFi 2.4 GHz (DSSS- OFDM, 54 Mbps, 99pc duty cycle)	X	4.67	68.32	17.36	0.46	150.0	± 9.6 %
		Υ	4.94	67.50	16.91		150.0	
		Z	5.12	67.31	16.89		150.0	
10571- AAA	IEEE 802.11b WiFi 2.4 GHz (DSSS, 1 Mbps, 90pc duty cycle)	X	1.20	66.50	17.00	0.46	130.0	± 9.6 %
		Y	1.13	63.80	15.13		130.0	
		Z	1.17	64.10	15.53		130.0	
10572- AAA	IEEE 802.11b WiFi 2.4 GHz (DSSS, 2 Mbps, 90pc duty cycle)	X	1.22	67.34	17.51	0.46	130.0	± 9.6 %
		Υ	1.14	64.32	15.46		130.0	
		Z	1.18	64.62	15.85		130.0	
10573- AAA	IEEE 802.11b WiFi 2.4 GHz (DSSS, 5.5 Mbps, 90pc duty cycle)	X	100.00	160.74	44.23	0.46	130.0	± 9.6 %
		Y	1.21	77.16	20.11		130.0	
		Z	1.69	82.48	22.36		130.0	
10574- AAA	IEEE 802.11b WiFi 2.4 GHz (DSSS, 11 Mbps, 90pc duty cycle)	Х	1.64	77.86	22.72	0.46	130.0	± 9.6 %
		Y	1.21	69.41	18.16	()	130.0	
		Z	1.27	-				

10575- AAA	IEEE 802.11g WiFi 2.4 GHz (DSSS- OFDM, 6 Mbps, 90pc duty cycle)	X	4.36	67.23	16.64	0.46	130.0	± 9.6 %
		Υ	4.61	66.49	16.30		130.0	
		Z	4.79	66.45	16.45		130.0	
10576- AAA	IEEE 802.11g WiFi 2.4 GHz (DSSS- OFDM, 9 Mbps, 90pc duty cycle)	X	4.40	67.51	16.77	0.46	130.0	± 9.6 %
		Y	4.63	66.67	16.38		130.0	
		Z	4.81	66.60	16.51		130.0	
10577- AAA	IEEE 802.11g WiFi 2.4 GHz (DSSS- OFDM, 12 Mbps, 90pc duty cycle)	Х	4.54	67.70	16.90	0.46	130.0	± 9.6 %
		Y	4.83	66.96	16.55		130.0	
		Z	5.05	66.96	16.70		130.0	
10578- AAA	IEEE 802.11g WiFi 2.4 GHz (DSSS- OFDM, 18 Mbps, 90pc duty cycle)	X	4.47	67.92	17.06	0.46	130.0	± 9.6 %
		Y	4.73	67.13	16.67		130.0	
		Z	4.94	67.10	16.78		130.0	
10579- AAA	IEEE 802.11g WiFi 2.4 GHz (DSSS- OFDM, 24 Mbps, 90pc duty cycle)	X	4.18	66.88	16.17	0.46	130.0	± 9.6 %
		Y	4.48	66.32	15.90		130.0	
		Z	4.72	66.48	16.16		130.0	
10580- \AA	IEEE 802.11g WiFi 2.4 GHz (DSSS- OFDM, 36 Mbps, 90pc duty cycle)	Х	4.19	66.85	16.13	0.46	130.0	± 9.6 %
		Y	4.52	66.36	15.93		130.0	
		Z	4.76	66.45	16.16		130.0	12
10581- AAA	IEEE 802.11g WiFi 2.4 GHz (DSSS- OFDM, 48 Mbps, 90pc duty cycle)	X	4.40	68.09	17.08	0.46	130.0	± 9.6 %
		Y	4.63	67.16	16.60		130.0	
		Z	4.84	67.14	16.71		130.0	
10582- AAA	IEEE 802.11g WiFi 2.4 GHz (DSSS- OFDM, 54 Mbps, 90pc duty cycle)	X	4.10	66.61	15.92	0.46	130.0	± 9.6 %
		Y	4.42	66.06	15.68		130.0	
		Z	4.67	66.25	15.97		130.0	
10583- AAA	IEEE 802.11a/h WiFi 5 GHz (OFDM, 6 Mbps, 90pc duty cycle)	X	4.36	67.23	16.64	0.46	130.0	± 9.6 %
		Y	4.61	66.49	16.30		130.0	
		Z	4.79	66.45	16.45		130.0	
10584- AAA	IEEE 802.11a/h WiFi 5 GHz (OFDM, 9 Mbps, 90pc duty cycle)	Х	4.40	67.51	16.77	0.46	130.0	± 9.6 %
		Y	4.63	66.67	16.38		130.0	
		Z	4.81	66.60	16.51		130.0	
10585- AAA	IEEE 802.11a/h WiFi 5 GHz (OFDM, 12 Mbps, 90pc duty cycle)	X	4.54	67.70	16.90	0.46	130.0	± 9.6 %
		Y	4.83	66.96	16.55		130.0	
		Z	5.05	66.96	16.70		130.0	
10586- AAA	IEEE 802.11a/h WiFi 5 GHz (OFDM, 18 Mbps, 90pc duty cycle)	X	4.47	67.92	17.06	0.46	130.0	± 9.6 %
		Υ	4.73	67.13	16.67		130.0	
		Z	4.94	67.10	16.78		130.0	
10587- AAA	IEEE 802.11a/h WiFi 5 GHz (OFDM, 24 Mbps, 90pc duty cycle)	X	4.18	66.88	16.17	0.46	130.0	± 9.6 %
		Y	4.48	66.32	15.90		130.0	
		Z	4.72	66.48	16.16		130.0	
10588- AAA	IEEE 802.11a/h WiFi 5 GHz (OFDM, 36 Mbps, 90pc duty cycle)	X	4.19	66.85	16.13	0.46	130.0	± 9.6 %
		Y	4.52	66.36	15.93		130.0	
		Z	4.76	66.45	16.16		130.0	
10589- AAA	IEEE 802.11a/h WiFi 5 GHz (OFDM, 48 Mbps, 90pc duty cycle)	X	4.40	68.09	17.08	0.46	130.0	± 9.6 %
		Y	4.63	67.16	16.60		130.0	
		Z	4.84	67.14	16.71		130.0	
10590- AAA	IEEE 802.11a/h WiFi 5 GHz (OFDM, 54 Mbps, 90pc duty cycle)	X	4.10	66.61	15.92	0.46	130.0	± 9.6 %
		Y	4.42	66.06	15.68		130.0	
			4.42	00.00	10.00		130.0	

10591- AAA	IEEE 802.11n (HT Mixed, 20MHz, MCS0, 90pc duty cycle)	X	4.52	67.33	16.78	0.46	130.0	± 9.6 %
	so, sops day ojoloj	Y	4.76	66.57	16.42		130.0	
		Z	4.94	66.52	16.55		130.0	
10592- AAA	IEEE 802.11n (HT Mixed, 20MHz, MCS1, 90pc duty cycle)	X	4.62	67.59	16.89	0.46	130.0	± 9.6 %
		Y	4.91	66.90	16.55		130.0	
		Z	5.12	66.87	16.67		130.0	
10593- AAA	IEEE 802.11n (HT Mixed, 20MHz, MCS2, 90pc duty cycle)	X	4.54	67.46	16.74	0.46	130.0	± 9.6 %
		Y	4.83	66.79	16.42		130.0	
		Z	5.05	66.82	16.58		130.0	
10594- AAA	IEEE 802.11n (HT Mixed, 20MHz, MCS3, 90pc duty cycle)	Х	4.60	67.66	16.92	0.46	130.0	± 9.6 %
		Y	4.88	66.97	16.59		130.0	
		Z	5.10	66.96	16.71		130.0	
10595- AAA	IEEE 802.11n (HT Mixed, 20MHz, MCS4, 90pc duty cycle)	X	4.56	67.64	16.84	0.46	130.0	± 9.6 %
		Y	4.85	66.91	16.47		130.0	
		Z	5.07	66.93	16.62		130.0	
10596- AAA	IEEE 802.11n (HT Mixed, 20MHz, MCS5, 90pc duty cycle)	Х	4.48	67.56	16.81	0.46	130.0	± 9.6 %
		Y	4.78	66.90	16.47		130.0	
		Z	5.01	66.92	16.62		130.0	
10597- AAA	IEEE 802.11n (HT Mixed, 20MHz, MCS6, 90pc duty cycle)	X	4.44	67.42	16.64	0.46	130.0	± 9.6 %
		Y	4.73	66.78	16.34		130.0	
		Z	4.96	66.86	16.53		130.0	
10598- AAA	IEEE 802.11n (HT Mixed, 20MHz, MCS7, 90pc duty cycle)	X	4.46	67.75	16.98	0.46	130.0	± 9.6 %
		Y	4.72	67.04	16.62		130.0	
		Z	4.93	67.09	16.78		130.0	
10599- AAA	IEEE 802.11n (HT Mixed, 40MHz, MCS0, 90pc duty cycle)	X	5.21	67.66	17.00	0.46	130.0	± 9.6 %
		Y	5.43	67.10	16.63		130.0	
		Z	5.62	67.17	16.76		130.0	
10600- AAA	IEEE 802.11n (HT Mixed, 40MHz, MCS1, 90pc duty cycle)	X	5.25	67.83	17.06	0.46	130.0	± 9.6 %
		Y	5.55	67.49	16.79		130.0	
		Z	5.83	67.78	17.05		130.0	
10601- AAA	IEEE 802.11n (HT Mixed, 40MHz, MCS2, 90pc duty cycle)	X	5.23	67.88	17.10	0.46	130.0	± 9.6 %
		Y	5.44	67.25	16.70		130.0	
		Z	5.67	67.41	16.87		130.0	
10602- AAA	IEEE 802.11n (HT Mixed, 40MHz, MCS3, 90pc duty cycle)	X	5.24	67.62	16.88	0.46	130.0	± 9.6 %
		Υ	5.55	67.30	16.63		130.0	
		Z	5.77	67.42	16.80		130.0	
10603- AAA	IEEE 802.11n (HT Mixed, 40MHz, MCS4, 90pc duty cycle)	Х	5.28	67.85	17.15	0.46	130.0	± 9.6 %
		Y	5.62	67.59	16.92		130.0	
		Z	5.87	67.77	17.10		130.0	
10604- AAA	IEEE 802.11n (HT Mixed, 40MHz, MCS5, 90pc duty cycle)	Х	5.16	67.41	16.89	0.46	130.0	± 9.6 %
		Y	5.46	67.15	16.69		130.0	
		Z	5.63	67.14	16.77		130.0	
10605- AAA	IEEE 802.11n (HT Mixed, 40MHz, MCS6, 90pc duty cycle)	X	5.23	67.64	17.01	0.46	130.0	± 9.6 %
		Y	5.54	67.38	16.79		130.0	
		Z	5.73	67.43	16.92		130.0	
10606- AAA	IEEE 802.11n (HT Mixed, 40MHz, MCS7, 90pc duty cycle)	X	5.07	67.26	16.67	0.46	130.0	± 9.6 %
		Y	5.28	66.69	16.30		130.0	
		Z	5.51	66.93	16.54		130.0	

10607- AAA	IEEE 802.11ac WiFi (20MHz, MCS0,	X	4.39	66.78	16.49	0.46	130.0	± 9.6 %
/-V-V-1	90pc duty cycle)	Y	4.60	GE 00	10.05		420.0	
			4.60	65.89	16.05		130.0	
10608-	IEEE 000 44 - WiE: (00MHz M004	Z	4.77	65.81	16.15	0.40	130.0	. 0.0.01
AAA	IEEE 802.11ac WiFi (20MHz, MCS1, 90pc duty cycle)	X	4.50	67.06	16.61	0.46	130.0	± 9.6 %
		Y	4.78	66.28	16.21		130.0	
		Z	4.99	66.24	16.32		130.0	
10609- AAA	IEEE 802.11ac WiFi (20MHz, MCS2, 90pc duty cycle)	X	4.40	66.89	16.43	0.46	130.0	± 9.6 %
		Y	4.66	66.11	16.03		130.0	
		Z	4.87	66.12	16.18		130.0	
10610- AAA	IEEE 802.11ac WiFi (20MHz, MCS3, 90pc duty cycle)	X	4.46	67.09	16.62	0.46	130.0	± 9.6 %
		Y	4.71	66.28	16.20		130.0	
		Z	4.93	66.27	16.33		130.0	
10611- AAA	IEEE 802.11ac WiFi (20MHz, MCS4, 90pc duty cycle)	X	4.36	66.84	16.44	0.46	130.0	± 9.6 %
		Y	4.63	66.07	16.04		130.0	
		Z	4.85	66.11	16.19		130.0	
10612-	IEEE 802.11ac WiFi (20MHz, MCS5,	X	4.34	66.92	16.45	0.46	130.0	± 9.6 %
10612- NAA	90pc duty cycle)					0.46		I 9.0 %
		Y	4.63	66.20	16.07		130.0	
10010	1555 000 14 NATE (500 H) 1155	Z	4.86	66.25	16.23		130.0	
10613- AAA	IEEE 802.11ac WiFi (20MHz, MCS6, 90pc duty cycle)	X	4.33	66.72	16.28	0.46	130.0	± 9.6 %
		Y	4.63	66.08	15.95		130.0	
		Z	4.88	66.18	16.14		130.0	
10614- AAA	IEEE 802.11ac WiFi (20MHz, MCS7, 90pc duty cycle)	X	4.34	67.07	16.61	0.46	130.0	± 9.6 %
		Y	4.59	66.30	16.21		130.0	
		Z	4.80	66.34	16.35		130.0	
10615- AAA	IEEE 802.11ac WiFi (20MHz, MCS8, 90pc duty cycle)	X	4.34	66.63	16.17	0.46	130.0	± 9.6 %
	3000 3000 3000	Υ	4.62	65.87	15.79		130.0	
		Z	4.85	65.93	15.98		130.0	
10616- AAA	IEEE 802.11ac WiFi (40MHz, MCS0, 90pc duty cycle)	X	5.00	66.80	16.57	0.46	130.0	± 9.6 %
, , , ,	ospo daty system	Y	5.25	66.36	16.25		130.0	
		Z	5.43	66.42	16.37		130.0	
10617- AAA	IEEE 802.11ac WiFi (40MHz, MCS1, 90pc duty cycle)	X	5.02	66.87	16.58	0.46	130.0	± 9.6 %
,,,,,	cope daty cycley	Y	5.31	66.53	16.31		130.0	
		Z	5.49	66.52	16.39		130.0	
10618- AAA	IEEE 802.11ac WiFi (40MHz, MCS2, 90pc duty cycle)	X	4.95	66.98	16.65	0.46	130.0	± 9.6 %
		Y	5.20	66.55	16.33		130.0	
		Z	5.39	66.58	16.44		130.0	
10619- AAA	IEEE 802.11ac WiFi (40MHz, MCS3, 90pc duty cycle)	X	4.98	66.87	16.52	0.46	130.0	± 9.6 %
		Y	5.21	66.33	16.15		130.0	
		Z	5.41	66.41	16.29		130.0	
10620-	IEEE 802.11ac WiFi (40MHz, MCS4,	X	5.02	66.73	16.50	0.46	130.0	± 9.6 %
AAA	90pc duty cycle)					0.40	130.0	± 9.0 70
		Y	5.30	66.37	16.22			
10621-	IEEE 802.11ac WiFi (40MHz, MCS5,	Z	5.53 5.05	66.54	16.40 16.73	0.46	130.0	± 9.6 %
AAA	90pc duty cycle)	1 1/	F 0.4	00.54	10.11		100.0	
		Y	5.31	66.54	16.44		130.0	
		Z	5.50	66.58	16.53		130.0	
10622- AAA	IEEE 802.11ac WiFi (40MHz, MCS6, 90pc duty cycle)	X	5.03	67.01	16.77	0.46	130.0	± 9.6 %
		Y	5.32	66.69	16.50		130.0	
		Z		66.69	16.58		130.0	

10623-	IEEE 802.11ac WiFi (40MHz, MCS7,	X	4.93	66.58	16.40	0.46	130.0	± 9.6 %
AAA	90pc duty cycle)	1	F 40	00.10	10.10		402.2	
		Y	5.19	66.19	16.12		130.0	
10001		Z	5.40	66.31	16.28		130.0	
10624- AAA	IEEE 802.11ac WiFi (40MHz, MCS8, 90pc duty cycle)	X	5.11	66.80	16.57	0.46	130.0	± 9.6 %
		Y	5.39	66.40	16.29		130.0	
		Z	5.58	66.47	16.42		130.0	
10625- AAA	IEEE 802.11ac WiFi (40MHz, MCS9, 90pc duty cycle)	X	5.20	66.97	16.73	0.46	130.0	± 9.6 %
		Y	5.71	67.26	16.77		130.0	
		Z	5.98	67.49	16.98		130.0	
10626- AAA	IEEE 802.11ac WiFi (80MHz, MCS0, 90pc duty cycle)	X	5.34	66.73	16.47	0.46	130.0	± 9.6 %
		Y	5.55	66.43	16.21		130.0	
		Z	5.69	66.46	16.31		130.0	
10627- AAA	IEEE 802.11ac WiFi (80MHz, MCS1, 90pc duty cycle)	Х	5.55	67.32	16.75	0.46	130.0	± 9.6 %
	1 1 1 1 1 1 1 1 1 1 1 1 1 1 1 1 1 1 1 1	Y	5.78	66.97	16.45		130.0	
		Z	5.95	67.01	16.53		130.0	
10628-	IEEE 802.11ac WiFi (80MHz, MCS2,	X	5.32	66.66	16.34	0.46	130.0	± 9.6 %
AAA	90pc duty cycle)	Y	5.57	66.47	16.13	0.40	130.0	± 0.0 /0
		Z	5.76	66.66	16.13		130.0	
10629-	IEEE 802.11ac WiFi (80MHz, MCS3,	X	5.47	67.01	16.50	0.46	130.0	1000
AAA	90pc duty cycle)					0.46		± 9.6 %
		Y	5.64	66.52	16.15		130.0	
40000	1555 000 11 N/151 (001 N) 1100 1	Z	5.85	66.73	16.33		130.0	
10630- AAA	IEEE 802.11ac WiFi (80MHz, MCS4, 90pc duty cycle)	X	5.57	67.52	16.78	0.46	130.0	± 9.6 %
		Y	6.03	67.87	16.82		130.0	
		Z	6.41	68.55	17.24		130.0	
10631- AAA	IEEE 802.11ac WiFi (80MHz, MCS5, 90pc duty cycle)	X	5.60	67.76	17.10	0.46	130.0	± 9.6 %
		Y	5.97	67.81	17.00		130.0	
		Z	6.27	68.21	17.25		130.0	
10632- AAA	IEEE 802.11ac WiFi (80MHz, MCS6, 90pc duty cycle)	X	5.61	67.70	17.08	0.46	130.0	± 9.6 %
		Y	5.76	67.08	16.65		130.0	
77.74		Z	5.93	67.08	16.70		130.0	
10633- AAA	IEEE 802.11ac WiFi (80MHz, MCS7, 90pc duty cycle)	X	5.34	66.74	16.42	0.46	130.0	± 9.6 %
		Y	5.64	66.67	16.26		130.0	
		Z	5.87	66.92	16.46		130.0	
10634- AAA	IEEE 802.11ac WiFi (80MHz, MCS8, 90pc duty cycle)	X	5.39	67.02	16.62	0.46	130.0	± 9.6 %
		Y	5.63	66.71	16.35		130.0	
		Z	5.84	66.88	16.50		130.0	
10635- AAA	IEEE 802.11ac WiFi (80MHz, MCS9, 90pc duty cycle)	X	5.21	66.12	15.86	0.46	130.0	± 9.6 %
		Y	5.49	65.97	15.69		130.0	
		Z	5.73	66.26	15.94		130.0	
10636-	IEEE 1602.11ac WiFi (160MHz, MCS0,	X	5.78	67.02	16.52	0.46	130.0	+060/
AAA	90pc duty cycle)	Y				0.40		± 9.6 %
			5.96	66.79	16.30		130.0	
10637-	IEEE 1602.11ac WiFi (160MHz, MCS1,	Z X	6.10 5.87	66.87 67.25	16.42 16.63	0.46	130.0	± 9.6 %
AAA	90pc duty cycle)	1	0.11	07.10	40.17		400 -	
		Y	6.11	67.16	16.47		130.0	
40000	IFFE 4000 44 M/F! (400) #1 - 1400	Z	6.28	67.27	16.60		130.0	
10638- AAA	IEEE 1602.11ac WiFi (160MHz, MCS2, 90pc duty cycle)	X	5.93	67.43	16.69	0.46	130.0	± 9.6 %
		Y	6.11	67.13	16.43		130.0	
		Z	6.27	67.23	16.55		130.0	

EX3DV4- SN:7335 March 15, 2017

10639- AAA	IEEE 1602.11ac WiFi (160MHz, MCS3, 90pc duty cycle)	X	5.87	67.24	16.64	0.46	130.0	± 9.6 %
		Y	6.09	67.08	16.45		130.0	
		Z	6.28	67.26	16.62		130.0	
10640- AAA	IEEE 1602.11ac WiFi (160MHz, MCS4, 90pc duty cycle)	Х	5.78	67.00	16.46	0.46	130.0	± 9.6 %
		Y	6.09	67.06	16.38		130.0	
		Z	6.31	67.35	16.61		130.0	
10641- AAA	IEEE 1602.11ac WiFi (160MHz, MCS5, 90pc duty cycle)	X	5.91	67.16	16.56	0,46	130.0	± 9.6 %
		Y	6.14	66.99	16.36		130.0	
		Z	6.30	67.08	16.49		130.0	
10642- AAA	IEEE 1602.11ac WiFi (160MHz, MCS6, 90pc duty cycle)	X	5.93	67.38	16.85	0.46	130.0	± 9.6 %
		Y	6.18	67.27	16.68		130.0	
		Z	6.37	67.40	16.81		130.0	
10643- AAA	IEEE 1602.11ac WiFi (160MHz, MCS7, 90pc duty cycle)	Х	5.77	67.02	16.55	0.46	130.0	± 9.6 %
		Y	6.02	66.92	16.39		130.0	
		Z	6.20	67.10	16.56		130.0	
10644- AAA	IEEE 1602.11ac WiFi (160MHz, MCS8, 90pc duty cycle)	X	5.82	67.18	16.65	0.46	130.0	± 9.6 %
		Y	6.16	67.36	16.63		130.0	
		Z	6.43	67.80	16.94		130.0	
10645- AAA	IEEE 1602.11ac WiFi (160MHz, MCS9, 90pc duty cycle)	X	5.94	67.24	16.65	0.46	130.0	± 9.6 %
		Y	6.37	67.63	16.72		130.0	
		Z	6.76	68.29	17.13		130.0	
10646- AAC	LTE-TDD (SC-FDMA, 1 RB, 5 MHz, QPSK, UL Subframe=2,7)	X	6.46	87.17	28.56	9.30	60.0	± 9.6 %
		Y	8.69	88.96	28.57		60.0	
		Z	18.51	106.55	35.85		60.0	
10647- AAB	LTE-TDD (SC-FDMA, 1 RB, 20 MHz, QPSK, UL Subframe=2,7)	Х	5.72	85.21	27.97	9.30	60.0	± 9.6 %
		Y	7.97	87.76	28.25		60.0	
		Z	16.67	104.87	35.46		60.0	
10648- AAA	CDMA2000 (1x Advanced)	Х	0.53	63.75	8.91	0.00	150.0	± 9.6 %
		Y	0.72	64.15	11.22		150.0	
		Z	0.83	64.62	12.30		150.0	

^E Uncertainty is determined using the max. deviation from linear response applying rectangular distribution and is expressed for the square of the field value.