Appendix B. SAR Plots of SAR Measurement

The SAR plots for highest measured SAR in each exposure configuration, wireless mode and frequency band combination are shown as follows.

Report No.: SFBCUG-WTW-P21050577

P01_WLAN5.3G_802.11ac VHT80_Rear Face_0mm_Ch58

DUT: P21050577

Communication System: UID 10544 - AAC, IEEE 802.11ac WiFi (80MHz, MCS0); Frequency: 5290 MHz; Duty Cycle: 1:1.32

Medium: H34T60N1_0707 Medium parameters used: f = 5290 MHz; $\sigma = 4.853$ S/m; $\epsilon_r = 36.978$; $\rho = 1000$ kg/m³

Date: 2021/07/07

Ambient Temperature: 23.3 °C; Liquid Temperature: 23.1 °C

DASY5 Configuration:

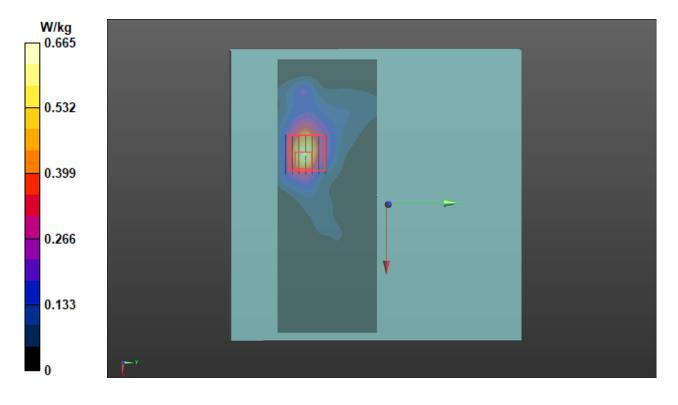
- Probe: EX3DV4 SN7537; ConvF(5.5, 5.5, 5.5) @ 5290 MHz; Calibrated: 2021/04/26
- Sensor-Surface: 1.4mm (Mechanical Surface Detection)
- Electronics: DAE4 Sn1585; Calibrated: 2021/04/15
- Phantom: ELI V5.0 1204; Type: QD OVA 002 AA;
- Measurement SW: DASY52, Version 52.10 (4); SEMCAD X Version 14.6.14 (7483)

Area Scan (171x61x1): Interpolated grid: dx=1.000 mm, dy=1.000 mm Maximum value of SAR (interpolated) = 0.665 W/kg

Zoom Scan (7x7x7)/Cube 0: Measurement grid: dx=4mm, dy=4mm, dz=1.4mm Reference Value = 12.34 V/m; Power Drift = -0.07 dB Peak SAR (extrapolated) = 1.01 W/kg

SAR(1 g) = 0.257 W/kg; SAR(10 g) = 0.092 W/kg (SAR corrected for target medium) Smallest distance from peaks to all points 3 dB below = 6.6 mm Ratio of SAR at M2 to SAR at M1 = 64.1%

Maximum value of SAR (measured) = 0.602 W/kg



Report No.: SFBCUG-WTW-P21050577

P02_WLAN5.6G_802.11ac VHT80_Rear Face_0mm_Ch106

DUT: P21050577

Communication System: UID 10544 - AAC, IEEE 802.11ac WiFi (80MHz, MCS0); Frequency: 5530 MHz; Duty Cycle: 1:1.32

Medium: H34T60N1_0707 Medium parameters used: f = 5530 MHz; $\sigma = 5.144$ S/m; $\epsilon_r = 36.439$; $\rho = 1000$ kg/m³

Date: 2021/07/07

Ambient Temperature: 23.3 °C; Liquid Temperature: 23.1 °C

DASY5 Configuration:

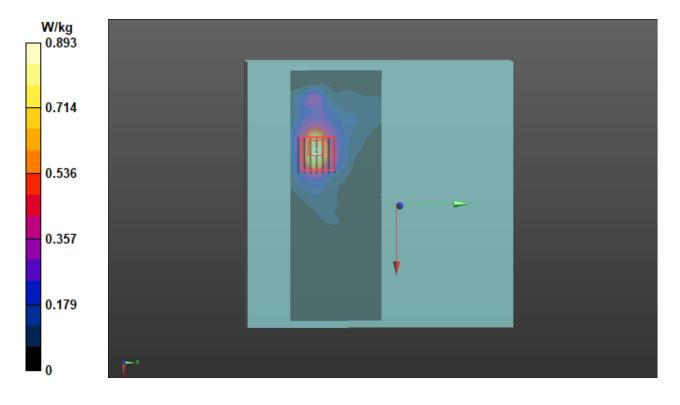
- Probe: EX3DV4 SN7537; ConvF(4.8, 4.8, 4.8) @ 5530 MHz; Calibrated: 2021/04/26
- Sensor-Surface: 1.4mm (Mechanical Surface Detection)
- Electronics: DAE4 Sn1585; Calibrated: 2021/04/15
- Phantom: ELI V5.0 1204; Type: QD OVA 002 AA;
- Measurement SW: DASY52, Version 52.10 (4); SEMCAD X Version 14.6.14 (7483)

Area Scan (171x61x1): Interpolated grid: dx=1.000 mm, dy=1.000 mmMaximum value of SAR (interpolated) = 0.893 W/kg

Zoom Scan (7x7x7)/Cube 0: Measurement grid: dx=4mm, dy=4mm, dz=1.4mm Reference Value = 13.49 V/m; Power Drift = 0.05 dB Peak SAR (extrapolated) = 1.39 W/kg

SAR(1 g) = 0.343 W/kg; SAR(10 g) = 0.132 W/kg (SAR corrected for target medium) Smallest distance from peaks to all points 3 dB below = 7.9 mm Ratio of SAR at M2 to SAR at M1 = 61.1%

Maximum value of SAR (measured) = 0.808 W/kg



P03_WLAN5.8G_802.11ac VHT80_Rear Face_0mm_Ch155

DUT: P21050577

Communication System: UID 10544 - AAC, IEEE 802.11ac WiFi (80MHz, MCS0); Frequency: 5775 MHz;Duty Cycle: 1:1.32

Medium: H34T60N1_0707 Medium parameters used: f = 5775 MHz; $\sigma = 5.438$ S/m; $\epsilon_r = 35.908$; $\rho = 1000$ kg/m³

Date: 2021/07/07

Ambient Temperature: 23.3 °C; Liquid Temperature: 23.1 °C

DASY5 Configuration:

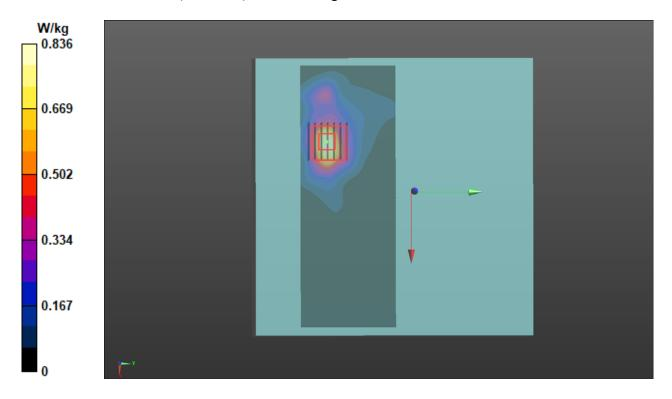
- Probe: EX3DV4 SN7537; ConvF(4.95, 4.95, 4.95) @ 5775 MHz; Calibrated: 2021/04/26
- Sensor-Surface: 1.4mm (Mechanical Surface Detection)
- Electronics: DAE4 Sn1585; Calibrated: 2021/04/15
- Phantom: ELI V5.0 1204; Type: QD OVA 002 AA;
- Measurement SW: DASY52, Version 52.10 (4); SEMCAD X Version 14.6.14 (7483)

Area Scan (171x61x1): Interpolated grid: dx=1.000 mm, dy=1.000 mm Maximum value of SAR (interpolated) = 0.836 W/kg

Zoom Scan (7x7x7)/Cube 0: Measurement grid: dx=4mm, dy=4mm, dz=1.4mm Reference Value = 13.29 V/m; Power Drift = 0.01 dB Peak SAR (extrapolated) = 1.44 W/kg

SAR(1 g) = 0.348 W/kg; SAR(10 g) = 0.126 W/kg (SAR corrected for target medium) Smallest distance from peaks to all points 3 dB below = 7.4 mm Ratio of SAR at M2 to SAR at M1 = 61.6%

Maximum value of SAR (measured) = 0.822 W/kg



Report No.: SFBCUG-WTW-P21050577