10.PHOTOGRAPHS

- 10.1.Photos of Radiated Measurement at Semi-Anechoic Chamber
 - 10.1.1. Frequency Range 30MHz~1GHz


Position: Stand




FRONT VIEW OF RADIATED MEASUREMENT




BACK VIEW OF RADIATED MEASUREMENT



FRONT VIEW OF RADIATED MEASUREMENT



BACK VIEW OF RADIATED MEASUREMENT




FRONT VIEW OF RADIATED MEASUREMENT



BACK VIEW OF RADIATED MEASUREMENT

10.1.2. Frequency Above 1GHz




FRONT VIEW OF RADIATED MEASUREMENT




BACK VIEW OF RADIATED MEASUREMENT




FRONT VIEW OF RADIATED MEASUREMENT




BACK VIEW OF RADIATED MEASUREMENT



FRONT VIEW OF RADIATED MEASUREMENT



BACK VIEW OF RADIATED MEASUREMENT



10.2.Photo of 6dB Bandwidth Measurement

10.3.Photo of Maximum Peak Output Measurement





10.4.Photo of Emission Limitations Measurement

10.5.Photo of Band Edges Measurement





10.6.Photo of Power Spectral Density Measurement