## **EUT Internal Photos**

Figure 5
Internal View (Removed Battery Cover)



Figure 6
Internal View (Battery Label)



Figure 7
Internal View (Removed Cover)



Figure 8 Internal View (Antenna View)



Figure 9
Internal View (RF & Control Board)




Figure 10
Internal View (RF Board, Front View)




Figure 11 Internal View (RF Board, Back View)



Figure 12 Internal View (Control Board, Front View)



Figure 13
Internal View (Control Board, Back View)




Figure 14
Internal View (Main Board, Back View)




Figure 15
Internal View (Main Board, Front View)



Figure 16
Internal View (Control Boards)




Figure 17
Internal View (Control Board, Back View)




Figure 18
Internal View (Control Board, Front View)

