

10.PHOTOGRAPHS

10.1.Photos of Conducted Disturbance Measurement



FRONT VIEW OF CONDUCTED MEASUREMENT




BACK VIEW OF CONDUCTED MEASUREMENT

10.2. Photos of Radiated Measurement at Semi-Anechoic Chamber

10.2.1. Frequency Below 1GHz

Test Mode: Charge



FRONT VIEW OF RADIATED MEASUREMENT



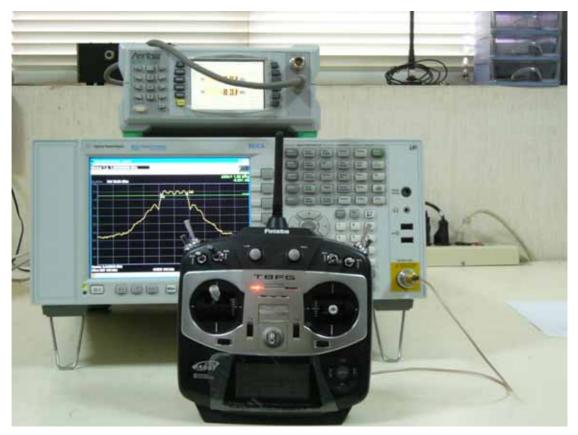
BACK VIEW OF RADIATED MEASUREMENT



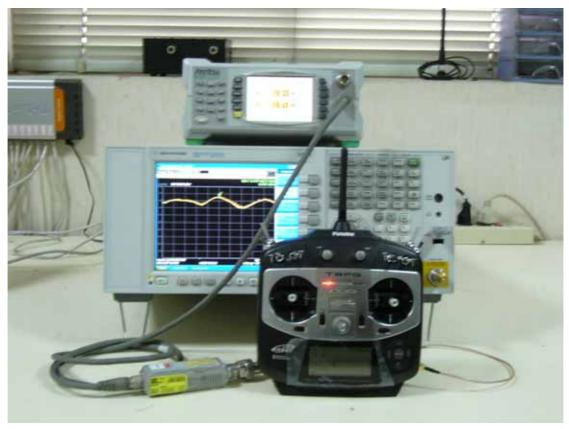
10.2.2. Frequency Above 1GHz

Test Mode: Transmit and Receiver (Position: Stand)

10.3.Photo of 6dB Bandwidth Measurement



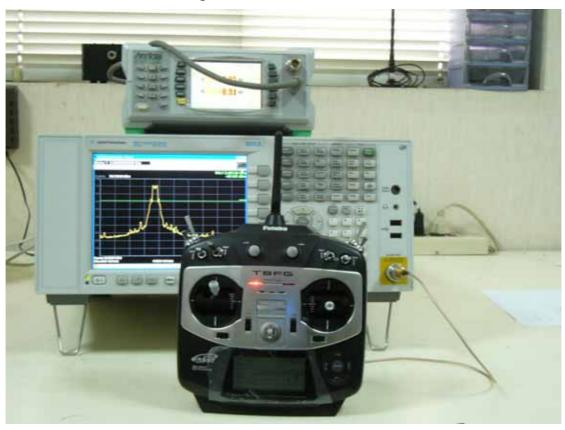
10.4.Photo of Maximum Peak Output Measurement



10.5.Photo of Emission Limitations Measurement



10.6.Photo of Band Edges Measurement



10.7.Photo of Power Spectral Density Measurement

