EUT Internal Photos

Figure 13
Internal View (Removed Battery Cover)



Figure 14
Internal View (Removed Battery)



Figure 15
Internal View (Removed Cover)



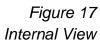


Figure 16 Internal View








Figure 18 Battery, Front & Side View



Figure 19 Battery, Back & Side View




Figure 20 Battery, Label View





Model: T16IZS





Figure 22 Panel, Back View








Figure 24 PCB, Back View




Figure 25 PCB, Front View (Removed Wireless Module)




Figure 26 PCB, Back View

Model: T16IZS




Figure 27 Wireless Module, Internal View, Front View





Figure 28 Wireless Module, Internal View, Back View








Figure 30 Internal View




Figure 31 Internal View of Antenna

Model: T16IZS

